

TABLE OF CONTENTS

SEVENTY FIFTH ANNUAL GENERAL MEETING NOTICE OF MEETING	4
MWFA COMMITTEES	
BOARD HISTORY OR BOARD MEMBERS MEMBER CLUBS OF THE MWFA COMMITTEES, LIFE MEMBERS & DECEASED LIFE MEMBERS 2022 LIFE MEMBERS FNSW STATE AWARDS 2023 FNSW STATE AWARDS HISTORY OF EXECUTIVE OFFICERS HISTORY OF MANAGEMENT COMMITTEE OFFICERS REGISTRARS & ASSISTANT SECRETARIES ATTENDANCE MEETINGS – BOARD & CLUB FORUM MWFA ADMINISTRATION HISTORY OF STAFF EMPLOYMENT	5 7 8 9 10 12 13 15 17 18 19 20
ΜΜΕΛ ΛΜΑΡΟς	

MERITORIOUS SERVICE AWARDS HISTORY	22
2022 MERITORIOUS SERVICE AWARDS	25
PERPETUAL AWARD HISTORY	29
CLUB PERSON OF THE YEAR	33
PREMIER LEAGUE INDIVIDUAL AWARDS HISTORY	
LORNA GALE PL PLAYER OF THE YEAR	34
ROOKIE OF THE YEAR	35
GOALKEEPER OF THE YEAR	36
COACH & GOLDEN BOOT OF THE YEAR	37
AMATEUR LEAGUE DIVISION 1 INDIVIDUAL AWARDS HISTORY	
PLAYER OF THE YEAR & GOALKEEPER OF THE YEAR	39
COACH OF THE YEAR & GOLDEN BOOT OF THE YEAR	40
WOMENS PREMIER LEAGUE INDIVIDUAL AWARDS HISTORY	
PLAYER OF THE YEAR	41
ROOKIE OF THE YEAR & GOALKEEPER OF THE YEAR	42
COACH OF THE YEAR & GOLDEN BOOT OF THE YEAR	43
WOMEN'S AMATEUR LEAGUE DIVISION 1 INDIVIDUAL AWARDS HISTORY	
PLAYER OF THE YEAR & GOALKEEPER OF THE YEAR	44
COACH OF THE YEAR & GOLDEN BOOT OF THE YEAR	45

COMPETITION RESULTS

MWFA COMPETITION TROPHY WINNERS	
JUNIOR MIXED COMPETITION CHAMPIONS AND KO WINNERS	46
SENIOR MEN COMPETITION CHAMPIONS AND KO WINNERS	47
JUNIOR GIRLS & SENIOR WOMEN COMPETITION CHAMPIONS AND KO WINNERS	48
MWFA CHALLENGE CUP	49
FNSW STATE, ROBERTSON AND CULLINAN CUPS WINNERS	50
FNSW STATE, ROBERTSON AND CULLINAN CUPS RESULTS	51
FNSW CHAMPION OF CHAMPIONS PARTICIPANTS	57
FNSW CHAMPION OF CHAMPIONS WINNERS	58
FNSW CHAMPION OF CHAMPIONS RESULTS	59
NESA-MWFA CHAMPIONS CUP	61
SELECT MATCHES – MWFA – MUFC – NSFA	62
MWFA REPORTS	
MWFA WOMENS WORLD CUP TOURNMENT	63
MWFA CHAIRPERSON'S REPORT	67
MWFA CEO REPORT	67 69
MWFA FINANCE REPORT	74
GENERAL LEVY FOR SUPPORT OF CLUB DEVELOPMENT ACTIVITIES	74 77
MWFA COACH DEVELOPMENT REPORT	77 78
MWFA COMPARISON TO OTHER ASSOCIATIONS	80
REGISTRARS' REPORT	81
JUDICIARY REPORT	91
JODIOIANT NEI ONT	31
MANLY UNITED REPORTS & COMPETITIONS	
MUFC CHAIRPERSONS REPORT	94
MUFC MENS REPORT	95
MUFC WOMENS REPORT	97
COMPETITION TABLES	99
2023 AWARDS	100
HISTORY OF DIRECTORS, STAFF & COACHES	101
MWFA COMPETITION TABLES	
VOLITILIMINED TARLED. LINIDER 46 TO LINIDER 64	465
YOUTH MIXED TABLES – UNDER 12 TO UNDER 21	102
SENIOR MENS TABLES- PREMIER LEAGUE, ALL AGE & OVER 35/45	112
IUNIOR WOMENS TABLES - UNDER 12 TO UNDER 18	120
SENIOR WOMENS TABLLES - PREMIER LEAGUE, ALL AGE & OVER 40	128
SEVENTY FIFTH ANNUAL GENERAL MEETING NOTICE OF MEETING	133
FINANCIAL STATEMENT	141



MANLY WARRINGAH FOOTBALL ASSOCIATION Ltd. (Established 1947)

Seventy Sixth Annual General Meeting Final Notice of Meeting

Notice is hereby given to the Members of the MWFA Ltd that the 76th Annual General Meeting of the Manly Warringah Football Association Ltd. will be held at the Manly Warringah Football Club (101 South Creek Rd, Dee Why)

Monday 27th November 2023 commencing 7.30 p.m.

AGENDA

- 1. Welcome and confirmation of Chair for the meeting
- 2. Attendees (as per attendance book)
- 3. Apologies
- 4. Quorum
- 5. Proxy appointments
- 6. Confirm the Minutes of the 2022 A.G.M
- 7. Matters arising from the 2022 A.G.M. Minutes
- 8. Presentation of Meritorious Service Awards
- 9. Presentation and adoption of the 2023 Annual Report
- 10. Presentation of the 2023 Financial Report
- 11. Adoption of 2024 Budget (including consideration of Honorariums)
- 12. Presentation of the 2023 Auditors Report
- 13. Appointment of Auditor for 2024 (Watson Turner Corporate Services Pty Ltd)
- 14. Questions regarding the MWFA Ltd business and operations
- 15. Election of Directors
- 16. Confirmation of Committees
 - a. Finance and Audit Committee
 - b. Disciplinary Committee
 - c. Appeals Committee
 - d. Competitions Committee
 - e. Registration and Grading Committee
- 17. Special Resolutions Notice of Motion
 - a. Adoption of 2024 Playing Rules
- 18. Affiliation of Clubs

Please join the MWFA Board for refreshments.

MWFA Board

Position	Name
Chairman	David Wilson
Director / Secretary	Linda Ward
Director / Treasurer	Joseph Sorbara
Director	Rhonda Ferguson
Director	Terry Gatward
Director	David Anglicas



David Wilson - Chairman

David was elected to the MWFA Board for the 2020 season and was elected Chairman. Previously David served as a member of the MWFA Management Committee as VP (senior men) and the Executive Committee for four seasons from 2014-2017. David also served on the committees of Seaforth FC and Beacon Hill FC and coached with Wakehurst FC, Beacon Hill FC, Pittwater RSL FC and Manly United FC.



Linda Ward - Director/Secretary

Linda was elected to the MWFA Board as part of the transitional agreement from the MWFA Executive to the MWFA Board for the 2020 season. Linda was a member of the MWFA Executive for the 2018 and 2019 seasons but previously she served on the MWFA Management Committee and Executive Committee from 1991 – 2005 including 11 seasons as MWFA President. Linda also served on the CC Strikers FC committee and the Football NSW Board and is a Life Member of the MWFA and a recipient of the Football NSW State Award and George Churchward Medal.




Joseph Sorbara - Director / Treasurer

Joseph was elected to the MWFA Board as part of the transitional agreement from the MWFA Executive to the MWFA Board for the 2020 season. Joseph was a member of the MWFA Executive, serving as Treasurer from 2016-2019 and was also previously a member of the committee at Wakehurst FC.



Rhonda Ferguson - Director

Rhonda was elected to the MWFA Board for the 2020 season. Previously Rhonda was a member of the MWFA Management Committee where she was the Women VP from 2003-2015. Rhonda is a Life Member of the MWFA and also served on the committee at Harbord Seasiders United FC.



Terry Gatward - Director

Terry was elected to the MWFA Board for the 2020 season. Previously Terry served as a member of the MWFA Management Committee as the VP Seniors from 2017-2019, where he was instrumental in the roll out of the Defib program across the MWFA. Terry has also served on the committee of Many Vale FC.



David Anglicas - Director

David was elected to the MWFA Board in 2020 after previously serving 5 years on the MWFA Management Committee as Vice President of Seniors between 2001-2005 and 10 years on the Appeals Committee between 2011-2020. David also served on the committee of St Augustines FC.

History of Board Members

Year	Chairman	Secretary/ Director	Treasurer/ Director	Director	Director	Director	Director/ Manly United
2020	David Wilson	Linda Ward	Joseph Sorbara	Rhonda Ferguson	Terry Gatward	David Anglicas	lan Clarke
2021	David Wilson	Linda Ward	Joseph Sorbara	Rhonda Ferguson	Terry Gatward	David Anglicas	lan Clarke
2022	David Wilson	Linda Ward	Joseph Sorbara	Rhonda Ferguson	Terry Gatward	David Anglicas	lan Clarke
2023	David Wilson	Linda Ward	Joseph Sorbara	Rhonda Ferguson	Terry Gatward	David Anglicas	

Member Clubs of the MWFA

- Avalon Soccer Club founded 1982.
- Beacon Hill Football Club founded 1964.
- Belrose Terrey Hills Raiders Football Club founded 1986.
- Brookvale Football Club founded 1972.
- Collaroy Cromer Strikers Football Club founded 1995.
- · Curl Curl Youth Club founded 1958.
- Dee Why Football Club founded 1947.
- Forest Killarney Football Club founded 1962.

- Harbord Football Club founded 2004.
- Manly Allambie United Football Club founded 1992.
- · Manly Vale Football Club founded 1951.
- Mosman Football Club founded 1966.
- Narrabeen Football Club founded 1965.
- Pittwater RSL Football Club founded 1964.
- · Seaforth Football Club founded 1963.
- St Augustines Soccer Football Club founded mid 1960's.
- · Wakehurst Football Club founded 1968.

Over the years there have been several amalgamations of MWFA Clubs to form the current 17 Clubs.

- Avalon Soccer Junior and Senior Clubs merged in 1982.
- Belrose Rangers Soccer Club (founded 1978) and Terrey Hills Soccer Club merged in 1986 to become the BTH Raiders Football Club.
- Brookvale Football Club started as Manly Milan Soccer Club in 1962 and then changed name to Brookvale FC in 1971.
- Manly Soccer Club (founded 1949) and Allambie Soccer Club (founded 1963) merged in 1992 to become the Manly Allambie United Football Club
- Forest Killarney Soccer Football Club formed in 1962 with 2 teams and then split in 1969 to form Killarney Heights Soccer Club and Forest Soccer Club. These two Clubs then merged again in 1993 to form Forest Killarney Football Club
- Cromer Strikers Soccer Club and Collaroy Plateau Youth Club merged in 1995 to form Collaroy Cromer Strikers Football Club.
- Pittwater was formed in 1964 as a soccer section of the Pittwater RSL Youth Club. In 1966 the Football Section became a separate entity what is now Pittwater RSL FC.
- Harbord Diggers Soccer Club (founded 1947/48) and Seasiders Soccer Club (Men's founded 1982 and joined by Queenscliff Women's in 1991) merged in 2004 to form Harbord Seasiders -United Football Club In 2020 Harbord Seasiders United FC changed their name to Harbord Football Club.



Committees

Disciplinary Committee

- David Wilson (Director) Alternate
- Tony Cavalieri
- Ange Carey
- James Raphael
- Mark Gale
- Iain Church

- Leon Brilman Joe Vescio
- **Edward Neill**

Alternate

Cas Greco

- Warren Meppem
- Stuart Nairn
- Roy Sider
- Richard Wright

Registration & Grading Committee

Appeals Committee

- Rhonda Ferguson (Director)
- Annette Burgoyne (Registrar)
- Peter Auld (Registrar)
- **David Brennan**
- James Raphael
- Kym Weekes
- **Brian Barkworth**

Competitions Committee

- Terry Gatward (Director)
- Michael Sestanovich
- **Greg Dick**
- John Kowtan
- Ashley Parker
- Suzy Broughton
- David Schmidt

Life Members

- Brian Emery Dee Why FC SC
- Cyril Sutton
- Leonie Parker MWLSA
- Jackie Higgins MWLSA
- Warren Meppem MWLSA
- Wayne Connor CPYC
- Eric Beckett St Augustines FC/CPYC
- Trevor Croal CPYC 1993
- Charles Vale Wakehurst SC 1994
- Linda Ward CC Strikers 1999
- Keith Pester Wakehurst SC 2000

- Graeme Kellow CC Strikers FC 2001
- Ray Fanning MWFC 2004
- Don Gale Pittwater RSL FC 2004
- Ted Blackwood Narrabeen YCFC 2005
- Greg Carroll Pittwater RSL FC/MWFA 2010
- Andrew Edwards Wakehurst FC/MWFA 2013
- David Tomlinson Manly Allambie United FC/MWFA 2013
- Rhonda Ferguson HSU FC/MUFC 2015
- Edward Neill MWFA 2018
- John Mesite Brookvale FC/MWFA 2020
- David Brennan Wakehurst FC/MWFA 2022
- Jeff Smit St Augustines FC/MWFA 2022

Deceased Life Members

- F Curtis
- R J Parker
- **Reg Gillings**
- Don Balmain
- George Hudson
- Len Lems
- Fred Alder
- Syd Russell (2007)

- Shirley Bones (2008)
- Mal Ticehurst (2009)
- John Tilley (2010)
- Fred Bones (2010)
- Bruce Smith (2011)
- Col Jones (2011)
- Lorna Gale (2013)
- Mike Speed (2020)

2022 Life Members



David Brennan

In line with the MWFA Ltd Constitution, MWFA Director Joseph Sorbara forwarded a proposal for David Brennan to be nominated as a Life Member to the MWFA Board for their consideration.

The MWFA Board has nominated David Brennan to be elected as a Life Member by Special Resolution at the 2022 AGM.

Background David was Vice President Juniors on the MWFA Management Committee from 2006 until 2019, when the new Board structure commenced. In this role David was passionate about ensuring decisions made were in the best interests of all junior participant's enjoyment. This included participation, inclusiveness, fairness in competitions and making changes when required to keep younger players in the game longer.

David has continued to be an active and essential member of the Grading Committee. He has actively led the Grading Committee, including the preparation of the grading protocols and information that has been essential in improving the information available to assist the Grading Committee. David dedicates significant hours to this task covering all age groups that require grading from under 12's right through to the oldest age groups and includes all grades and divisions. David also provides invaluable insight and analysis with the sub junior grades when it comes to regrading those teams for all age groups after the initial few rounds of the year.

David is a progressive thinker and has always upheld the MWFA ideals to improve the experience of all players, young or old, Premier League or Division 8 as his primary goal while being unafraid to propose new or different ideas, no matter how different they are from custom and practice.

David has been on the Committee at Wakehurst FC for 15 years, since 2008 as Vice President - Youth and now also Treasurer. He's also been Competition Secretary. David has also been a key part of the reestablishment of the Wakehurst Summer Football competition. David has used the Summer Football competition to test the sum of his innovative ideas such as the Swiss System which is a round-robin-style tournament where rather than each competitor playing every other competitor, each competitor plays only other competitors that have won a similar number of games.

David has an enviable coaching record at Wakehurst FC, winning many Major & Minor Premierships, two State Cups and two Champion of Champions. He has also coached two teams in the same year at least 8 times. David's commitment and dedication to the game of football is deserving of being awarded life membership of the MWFA. Terry Gatward asked if anyone wanted to speak for or against David's nomination.

Greg Dick (President, Wakehurst FC) spoke in support of the nomination in that David Brennan epitomises everything that is good about grassroots football. David Brennan is as much, if not more, interested in lower divisions as he is in Premier League and if there were more people like him it would be wonderful.

2022 Life Members



Jeff Smit

In line with the MWFA Ltd Constitution, MWFA Director and Life Member Linda Ward forwarded a proposal for Jeff Smit to be nominated as a Life Member to the MWFA Board for their consideration.

The MWFA Board has nominated Jeff Smit to be elected as a Life Member by Special Resolution at the 2022 AGM.

Jeff Smit has played, coached, managed, refereed, sponsored and been on the committee of either a local soccer club or MWFA for the past 30 years. Jeff started playing for Curl Curl in the Under 6s and continued to play with them for 17 years. He played senior football with Cromer, Collaroy Plateau and one year with Long Reef. He has played PL for Pittwater, Wakehurst and St. Augustine's. Jeff moved to the Central Coast in 1989 where he joined Killarney District Soccer Club. He played in their senior team and the boys started playing in their Under 5s competition. He coached one of their teams each year and joined the committee and was the Senior President. He also ran the canteen and was on field set up most Sundays.

On his return to Sydney in 1998 Jeff settled in Frenchs Forest, near Lionel Watts reserve, hence Wakehurst became his new club. It didn't take long before he was running the Hews Parade Canteen and then the Bantry Bay Road canteen. Jeff coached or managed one or two of his children each season. He played goalkeeper for the Premier League. He was also on the Wakehurst committee and assisted with all the grading days and team allocations. His sons went to St. Augustine's. Again, he took on canteen duties and ran the Grahams canteen for several years. Jeff was St. Augustine's Registrar for a few years (until the school took over the role), he also assisted with the gradings, team allocations and coached a team for a number of years.

Jeff started refereeing when he became a Cadet Referee at 14 years old, a branch entrant at 16 and then onward to complete his Level 2 certificate and referee all grades including Premier League.

Jeff became Vice President of MWFA in 2006 and held that position until he became President in 2015, a position he held for 5 years. Jeff has also served as a Member of the Manly United FC, Manly Warringah District Soccer Football Club Boards as well as numerous committees both with MWFA and Football NSW through his position.

In 2019, as a Committee Member of the Manly Warringah District Soccer Football Club, Jeff became the major driver in the re-development of the Cromer Park Clubhouse facility. Which came to fruition with its re-opening in October 2021.

Jeff has been a long standing, dedicated member of the football family of Manly Warringah over many years. Linda Ward felt his dedication and commitment should be recognised with the awarding of Life Membership of the MWFA.

FNSW State Awards

Charles Valentine Medal

Keith Pester 2012

George Churchward Medal

- · Fred Bones 1996
- Linda Ward 2006
- Ray Fanning 2014

State Award

- Fred Bones 1991
- Robert (Mal) Ticehurst 1992
- Eric Beckett 1996
- Syd Russell 1998
- · Charles Vale 1999
- Lorna Gale 2000
- Don Gale 2000
- Linda Ward 2001
- Roland Luke 2003
- Keith Pester 2004
- John Mesite 2005
- Neville Drake 2007
- Connie Greco 2008
- Cass Greco 2008
- John Koster 2009

- David Anglicas 2010
- David Broughton 2011
- Roy Sider 2012
- Richard Wright 2013
- Michael Bosschieter 2014
- Edward Neill 2015
- Tony Davies 2016
- Jeremy Toivonen 2017
- Richard Hooker 2018
- Michael Sestanovich 2019
- Peter Auld 2022
- Annette Burgoyne 2022
- Suzy Broughton 2023
- · Greg Dick 2023

Soccer Sydney Meritorious Service Award

- Greg Carroll 2005
- Andrew Edwards 2005

2023 Football NSW State Awards



Suzy Broughton - Harbord FC

Suzy has been a key player, committee member, volunteer and driver of Harbord Football Club, stretching back to the early 1990's.

She started as a player, manager and coach of the Seasiders Football Club Women's All Age team that won the MWFA Women's Premier League 12 times between 1991 and 2003 as well as three Football NSW State Cups and six Football NSW Champion of Champions titles.

In 2003, Seasiders Football Club merged with Harbord Diggers Football Club to become Harbord Seasiders United, and they have since undergone a name change to become Harbord Football Club. Since 2003 Suzy Broughton has been the heartbeat of the football club, holding positions of age coordinator, registrar, secretary, canteen manager, gear steward, coach (teams from U10s through to senior women) and competition secretary.

Like many grassroots clubs, Harbord Football Clubs survives on the goodwill and drive of volunteers and Suzy picks up everything that falls through the cracks. Quite simply the small community club of Harbord Football Club would struggle to exist without her.

Not only is Suzy a dedicated volunteer but she is also an incredibly knowledgeable and balanced football administrator, who's ability to consider the entire sport and put "football first" is highlighted by her position on the MWFA Competition Committee.

In 2009 Suzy was awarded the MWFA Meritorious Service Award for her work with Harbord Football Club and the Manly Warringah Football Association.

Suzy is a magnificent servant to the game and the Manly Warringah Football Association are proud to nominate Suzy Broughton for the Football NSW State Award.

2023 Football NSW State Awards



Greg Dick - Wakehurst FC

Greg is a long-serving and respected member of the Manly Warringah Football Association for his work as President of Wakehurst Football Club.

As President of the largest football club on the Northern Beaches, Greg's contribution to Wakehurst Football Club and the MWFA is enormous and has been a significant part of the growth of football, not just at Wakehurst but the entire Northern Beaches.

He first joined the Wakehurst FC committee in 2013 as the Vice President (Junior Women), which he held for 9 years. In 2014 he doubled up to become Deputy President and has been President since 2015 also taking on the responsibility of MPIO officer – a position he takes very seriously.

His passion for Wakehurst FC is huge and he is a constant figure at Lionel Watts and other Wakehurst grounds all weekend, sharing his loyalty evenly between the boys, girls, men's and women's teams.

His contribution also takes on a broader remit as he is Wakehurst's Delegate to the MWFA where he offers a measured and wholistic approach to all issues we confront as a sport.

Greg's stature is also evident as he sits on the MWFA Competition Committee, which is reserved for respected and experienced Club volunteers who can make decisions on what is best for the sport and entire competition.

In 2020 Greg was awarded the MWFA Meritorious Service Award for his work with Wakehurst Football Club and the Manly Warringah Football Association.

Greg is a respected and highly regarded member of the Manly Warringah Football Association, and we are proud to nominate Greg Dick for the Football NSW State Award.

History of Executive Officers

Year	President	Secretary	Treasurer	Senior Vice President
1947	F Alder	G Hudson	G Hudson	
1948	F Alder	G Hudson	T Burke	
1949	F Alder	G Hudson	W Fogarty	
1950	R A Baker	G Hudson/J Tilley	J McClelland	
1951	R A Baker	J Tilley	M Alagich/C West	
1952	R A Baker	J Tilley	J Ayre	
1953	R A Baker	J Tilley	J Baker	
1954	R A Baker	J Tilley	J Miller	
1955	R A Baker	J Tilley	R A Baker	
1956	R A Baker	J Tilley	R A Baker	
1957	R J Parker	J Tilley	H Freeman	
1958	R J Parker	J Tilley	H Freeman	
1959	R J Parker	F Curtis	A Cowie	
1960	R J Parker	F Curtis	A Cowie	
1961	J Tilley	F Curtis	B Emery	
1962	A Cowie/R Parker	R Tetstall	A C Carlson	
1963	A Cowie	B Emery	A C Carlson	
1964	J Thomson	B Emery	B Knight	
1965	B Emery	C Sutton	B Knight	
1966	B Emery	C Sutton	B Knight	
1967	B Emery	C Sutton	B Knight	
1968	B Emery	C Sutton	B Knight	
1969	C Jones	C Sutton	B Knight	
1970	C Jones	C Sutton	B Knight	R Gillings
1971	C Jones	C Sutton	R Gillings	R Gillings
1972	F Bones	F Parker	R Gillings	F Finch
1973	F Bones	K Atkinson	R Gillings	N Lawrence
1974	F Bones	K Atkinson	R Gillings	N Lawrence
1975	F Bones	K Atkinson	R Gillings	N Lawrence
1976	F Bones	J Nettheim	R Gillings	J Castely
1977	F Bones	J Nettheim	R Gillings	J Castely
1978	J Castely	F Bones	R Gillings	F Bones
1979	J Castely	L Lems	R Gillings	M Samuels
1980	M Samuels	L Lems	L Lems	F Bones
1981	J Castely/W Connor	L Lems	E Beckett	K Donnell
1982	W Connor	L Lems	E Beckett	D Hardyman

History of Executive Officers cont.

Year	President	Secretary	Treasurer	Senior Vice President
1983	W Connor	L Lems	E Beckett	M Ticehurst
1984	W Connor	L Lems	E Beckett	M Ticehurst
1985	W Connor	L Lems	E Beckett	M Ticehurst
1986	W Connor	S Russell	E Beckett	M Ticehurst
1987	W Connor	W Connor	E Beckett	M Ticehurst
1988	F Bones	S Russell	E Beckett	M Ticehurst
1989	F Bones	S Russell	E Beckett	K Pester
1990	F Bones	S Russell	E Beckett	C Vale
1991	C Vale	S Russell	E Beckett	F Bones
1992	C Vale	S Russell	E Beckett	F Bones
1993	C Vale	S Russell	E Beckett	L Ward
1994	C Vale	S Russell	E Beckett	L Ward
1995	L Ward	S Russell	E Beckett	G Kellow
1996	L Ward	S Russell	E Beckett	G Kellow
1997	L Ward	S Russell	E Beckett	G Kellow
1998	L Ward	S Russell	E Beckett	G Kellow / K Pester
1999	L Ward	S Russell	E Beckett	G Kellow / K Pester
2000	L Ward	S Russell	E Beckett	G Kellow / K Pester
2001	L Ward	R Turner	E Beckett	G Kellow / K Pester
2002	L Ward	R Turner/S Russell	S Christie/D Tomlinson	K Pester/ R Fanning
2003	L Ward	S Russell	D Tomlinson	K Pester/ R Fanning
2004	L Ward	S Russell	D Tomlinson	K Pester/ R Fanning
2005	L Ward	S Russell	D Tomlinson	K Pester/ R Fanning
2006	R Fanning	A Edwards	D Tomlinson	K Pester/ J Smit
2007	R Fanning	A Edwards	D Tomlinson	K Pester/ J Smit
2008	R Fanning	A Edwards	D Tomlinson	K Pester/ J Smit
2009	R Fanning	A Edwards	D Tomlinson	K Pester/ J Smit
2010	R Fanning	A Edwards	D Tomlinson	K Pester/ J Smit
2011	R Fanning	A Edwards	D Tomlinson	K Pester/ J Smit
2012	R Fanning	A Edwards	D Tomlinson	K Pester/ J Smit
2013	R Fanning	A Edwards	D Tomlinson	K Pester/ J Smit
2014	R Fanning	A Edwards	R Carollo	K Pester/ J Smit
2015	J Smit	A Edwards	R Carollo	K Pester / D Wilson
2016	J Smit	A Edwards	J Sorbara	K Pester / D Wilson
2017	J Smit	A Edwards	J Sorbara	K Pester / D Wilson
2018	J Smit	L Ward	J Sorbara	K Pester / D Kerr
2019	J Smit	L Ward	J Sorbara	K Pester / D Kerr

In 2019, the Manly Warringah Football Association Inc. undertook a process to change its structure from an Incorporated Association to a Company Limited by Guarantee. This was done at the request of NSW Fair Trading and ASIC. As part of this process, the Manly Warringah Football Association Limited was formed and moved from an Executive and Management Committee structure to a Board of Directors.

History of Management Committee Officers

Year	Vice President
1980	K Donnell
1981	J Scane, J Payne, M Ticehurst
1982	J Scane, J Payne, M Ticehurst
1983	J Scane, J Payne
1984	J Scane, J Payne, P Lovett (Resigned)
1985	J Scane, J Payne, D Charlton
1986	D Tice, L Parker, J Loupis (Resigned)
1987	D Tice, J Delaney , T Broughton
1988	D Tice, C Vale, T Broughton
1989	M Ticehurst, C. Vale, I Turner (Resigned)
1990	M Ticehurst, T Byrnes, M Pittman
1991	M Ticehurst, T Byrnes, L Ward

Year	Sub-Junior	Junior	Senior	Women	Trophies
1992	E Neill	T Bynes	B Stocks		
1993	E Neill	T Bynes	B Stocks		
1994	S Thomas	T Bynes	B Stocks		
1995	G Carroll	T Bynes	G Kellow	M Beckett	
1996	G Carroll		T Bynes	M Beckett	
1997	G Carroll		T Bynes	F Bond	
1998	G Carroll	A Edwards	R Turner	F Bond(res)/N Midlane	L Gale
1999	G Carroll	A Edwards	R Turner	N Midlane	L Gale
2000	G Carroll	A Edwards	R Turner	S Dundon	L Gale
2001	G Carroll	A Edwards	D Anglicas	S Dundon	
2002	G Carroll	A Edwards	D Anglicas	J Mastroianni	
2003	G Carroll	A Edwards	D Anglicas	R Ferguson	
2004	G Carroll	A Edwards	D Anglicas	R Ferguson	
2005	G Carroll	A Edwards	D Anglicas	R Ferguson	
2006	G Carroll	D Brennan	J Mesite	R Ferguson	
2007	G Carroll	D Brennan	J Mesite	R Ferguson	L Gale
2008	G Carroll	D Brennan	J Mesite	R Ferguson	L Gale
2009	G Carroll	D Brennan	J Mesite	R Ferguson	L Gale
2010	G Carroll	D Brennan	J Mesite	R Ferguson	L Gale
2011	G Carroll	D Brennan	J Mesite	R Ferguson	L Gale
2012	G Carroll	D Brennan	D Broughton	R Ferguson	L Gale
2013	G Carroll	D Brennan	D Broughton	R Ferguson	
2014	G Carroll	D Brennan	D Wilson	R Ferguson	
2015	T Davies	D Brennan	D Wilson	R Ferguson	
2016	T Davies	D Brennan	D Wilson	L Walker	
2017	T Davies	D Brennan	T Gatward	L Walker	
2018	T Davies	D Brennan	T Gatward	R Winter	
2019	T Davies	D Brennan	T Gatward	R Winter (Seniors) D Cook (Juniors)	

Registrars

Year	Registrar
1947	G. Hudson
1948	V Pomering
1949	J Ayre
1950-1952	J Baker
1953	R Watson & F Cranfield
1954 -1956	F Cranfield
1957- 1958	F Curtis
1959-1960	B Emery
1961	R J Parker
1962	B Emery
1963	R Alford
1964-1965	No Record
1966-1969	F Finch & S Finch
1970-1971	F Bones
1972-1977	S Bones
1972-1974	S Finch (Junior)
1974-1977	B Smith (Junior)
1975-1999	B Smith
2000-2006	B Smith (Junior) & L Gale (Senior)
2007-2011	M Edwards (Junior) & L Gale (Senior)
2012-2013	D Graham, M Edwards & L Gale
2014-2017	D Graham, M Edwards & P Auld
2018	A Burgoyne, M Edwards & P Auld
2019	A Burgoyne, L Beaugeard & P Auld
2020 - 2023	A Burgoyne and P Auld

Assistant Secretaries

Year	Assistant Secretary
1947	G. Hudson
1948	G. Hudson
1949	J. Ayre
1950	J Baker
1951	J Ayre
1952	J Ayre
1953	M Cossins
1954 -1956	R J Parker
1957	L McClelland
1958	A Pitter
1959	A James
1960-1963	A Pitter
1964-1979	No Records
1980-1982	S Bones
1983-1985	J Loupis
1986-1995	S Bones
1996-1998	S Bones
1999	No Appointment
2000-2017	T Davies
2018 - 2019	No Appointment
2020 - 2023	Gillian Hunt

Attendance Meetings

Board Meetings

Name	Office	Maximum Board-8	Maximum Forum-8
David Wilson	Chairperson	8	8
Linda Ward	Director / Secretary	7	8
Joseph Sorbara	Director / Treasurer	7	2
David Anglicas	Director	8	7
Terry Gatward	Director	7	6
Rhonda Ferguson	Director	8	5

Club attendance at Forum Meetings

Club	Maximum Forum-8
Avalon SC	8
Beacon Hill FC	8
Brookvale FC	8
BTH Raiders FC	8
CC Strikers FC	8
Curl Curl FC	8
Dee Why FC	8
Forest Killarney FC	7
Harbord FC	7
Manly Allambie United FC	8
Manly Vale FC	8
Mosman FC	8
Narrabeen FC	8
Pittwater RSL FC	6
Seaforth FC	8
St Augustines FC	8
Wakehurst FC	7

MWFA Administration

Full time and part time salaried staff:

- David Mason CEO
- Lee-Anne Sestanovich Office Manager and Disciplinary Secretary
- Alysha Rowe Competition Manager
- Anthony Pavlidis Compliance Officer
- Eric Subijano Communications Officer
- · Angela Crandell Receptionist
- Derek Turner Accounts Manager
- · Eugene Lawrenz Community Coach Development Manager
- Gillian Hunt Minutes Secretary

History of Staff Employment

General Manager Position established in May 2000

Jeremy Toivonen commenced May - 2000 to 4th July 2017

Chief Executive Officer Position Established in July 2017

David Mason - 24th July 2017 – Present

Administrator position established in April 2005

- Vanessa Henderson April 2005 to 25th September 2009
- Lee-Anne Sestanovich 12th December 2009 to 5th July 2023
- Karon Saunders 22nd March 2017 to 24th February 2021
- Alysha Rowe 1st March 2021 to Present
- Anthony Pavlidis 15th May 2023 to Present

Office Manager Position established July 2023

Lee-Anne Sestanovich - 5th July 2023 to Present.

Communication Officer Position established January 2022.

- Sophie Tarrant-Foder 10th January 2022 to 21st December 2022.
- Eric Subijano 6th March 2023 to Present.

Part Time Receptionist Position established February 2008

- Kim McCormick 25th February 2008 to 10th March 2009
- Lee-Anne Sestanovich 9th March 2009 to 11 December 2009
- Jan Patterson 11th December 2009 to 17th June 2011
- Angela Crandell 18th July 2011 to Present
- Louise Blair 1st July to August 2016

Community Coach Development Manager position established in 2017

- Chris Adams March 2017 to 23rd November 2018
- Eugene Lawrenz 4th February 2019 to Present

Disciplinary Secretary Position established as a part time position in 2008. (Changed from Judiciary to Disciplinary in 2020)

- · Syd Russell up to December 2008.
- · Keith Pester December 2008 to December 2019.
- · Lee-Anne Sestanovich January 2020 to Present.

Accounts Manager Position established as a part time position in 2006.

- Barbara Cifala 2006 to October 2014.
- Derek Turner from January 2015 to Present.

Minutes Secretary Position established as a part time position in 2017.

- Kelly Sargent 13th June 2017 to 1st April 2019
- Gillian Hunt 6th May 2019 to Present.

Technical Director and youth Development position established in July 2003

- Phil Moss July 2003 to May 2010. Phil resigned to take up a position with the Central Coast Mariners A-League Team.
- Richy Williams June 2010 to November 2011. Richy resigned to return to Wales with his family
- Craig Midgley October 2011 to 9th December 2015. Craig resigned to join family in north Queensland

MWFA Meritorious Service Awards History

Year	Name	Club	Year	Name	Club
	Ted Blackwood	Warriewood	1991	Denis Bayley	Manly Vale FC
1985	Don Tice	Harbord Diggers	1991	Judy Head	Seaforth YC
1985	Bruce Hutton	Curl Curl YC	1991	John Henson	BTH Raiders
1986	Velma Sestanovich	Manly Vale FC	1991	Scott Campbell	Balgowlah RSL
1986	Joan Finlay	Manly	1991	Frank Molinaroli	Curl Curl YC
1986	Don Logan	Seasiders FC	1992	Alan Hoy	Harbord Diggers FC
	Terry Allen	Avalon Soccer	1992	Michael Wilson	Pittwater RSL FC
1986	John Mesite	Brookvale FC	1992	Phil Smealie	Seaforth YC
	Tony Seaman	Curl Curl YC	1992	Linda Ward	Collaroy Plateau YC
1987	•	Curl Curl/Dee Why	1992	Robyn Skene	Wakehurst FC
1987	John Wainwright	Manly Vale FC	1992	Connie Greco	Manly Vale FC
1987	Reg Smith	Seaforth YC	1992	Wendy Thompson	Manly Allambie FC
1987	Fred Parker		1992	Steve Springett	Forest Killarney FC
1987	John Bailey	Harbord Diggers	1992	Linda Bell	Manly Allambie FC
1987	Mike Carlowe	Mosman FC	1992	Michael Deane	MWSC Ltd
1988	Terry O'Connell	Pittwater RSL FC	1993	John Catchpool	Manly Allambie FC
1988	Beryl MacDougall	Sporting Union	1993	Don Tice	Harbord Diggers
1988	Denzyl Joyce	Sporting Union	1993	Bob Verduin	Wakehurst FC
1988	Cyril Jack	MWSRA	1993	Judy Kellow	Cromer YC
1988	Albert Siddons	Forest FC	1993	Ted Byrnes	Collaroy Plateau YC
1988	Trevor Croal	Collaroy Plateau	1993	Michael Speed	Dee Why FC
1988	John Loupis	Mosman FC	1993	Lionel Stacey	Narrabeen YC
1988	Graeme Coates	Seaforth YC	1994	W (Billy) Glasgow	Harbord Diggers FC
1988	Marios Economides	Allambie FC	1994	Bev Hessell	Manly Allambie FC
1988	John Maunder	Wakehurst FC	1994	Wes Jamieson	BTH Raiders
1989	Neil Davison	Manly Vale FC	1994	Chris Doran	Wakehurst FC
1989	Peter Clarke	Collaroy Plateau	1994	Robert Turner	Forest Killarney FC
1989	Paul Rudgley	Pittwater RSL FC	1994	Bev Brewer	Harbord Diggers FC
1989	Lorna Gale	Pittwater RSL FC	1994	Jean Young	Curl Curl YC
1989	John Ward	Collaroy Plateau	1994	Bob Dunn	MWSA Reps
1989	Don Gale	Pittwater RSL FC	1994	Peter van Wensveen	Collaroy Plateau YC
1990	Jim Delaney	Long Reef	1995	Peter Campanella	Brookvale FC
1990	Val Jefferson	Allambie FC	1995	Michael Rogan	Narrabeen YC
1990	John Fitzgerald	Wakehurst FC	1995	Rhonda Withers	Seasiders
1990	Alice Marshall	Manly SC	1995	Graham Sutherland	Manly Allambie FC
1990	Pedro Lopez	Curl Curl YC	1996	Graham Berry	St Augustines FC
1990	John Bashford	Manly Vale	1996	Steve Gosling	CC Strikers FC
1990	Ron Coffey	Curl Curl YC	1997	Michael Bosschieter	Narrabeen YC
1990	Kevin Martin	Collaroy Plateau	1997	Max Turnbull	Manly Vale FC
1991	Dave Clapham	Manly Vale FC	1997	Rob Hessell	Manly Allambie FC
1991	Keith Pester	Wakehurst/MWSC	1997	Ida Rigoni	CC Strikers FC

Year	Name	Club	Year	Name	Club
1997	Cas Greco	Manly Vale FC	2006	John & Kerrie Koster	Beacon Hill FC
1998	Roland Luke	Avalon Soccer	2006	Dylis Graham	Avalon Soccer
1998	Noel Robertson	St Augustines FC	2006	Andrew Edwards	Wakehurst & MWFA
1998	Mick Meechan	MWSA Reps	2006	Bryan Floyd	Wakehurst FC
1998	David Anglicas	St Augustines FC	2007	Jim Trevenar	MUFC
1998	David Mollard	Mosman FC	2007	David & Debbie Scott	Beacon Hill FC
1999	Bill Mc Burnie	MWSRA	2007	Colin Ritchie	Pittwater FC
1999	Con Pithis	Wakehurst FC	2007	David Waller	Seaforth FC
1999 '	Vince Macri	MWSA Dolphins	2007	Mike Kirk	Avalon Soccer
1999	Ray Fanning	MWSA	2007	David Tomlinson	Manly Allambie FC
2000	Ross & Debbie Cordukes	CC Strikers FC	2008	Tony Cavalieri	Brookvale FC
2000	Paul Connah	Dee Why FC	2008	Ross Downie	BTH Raiders
2001	Greg Fennell	Dee Why FC	2008	Rick Asher	Avalon Soccer
2001	Tony Davies	Beacon Hill FC	2009	Warren Meppem	Forest Killarney FC
2001	Neville Drake	BTH Raiders	2009	Paul Mulligan	HSU FC
2001	Sam Mesite	Brookvale FC	2009	Suzy Broughton	HSU FC
2001	Henry Schydlo	Pittwater RSL	2009	Michael Sestanovich	Manly Vale FC
2001	David Broughton	Seasiders FC	2009	Alistair Campbell	Avalon Soccer
2001	Lizetta Femia	Brookvale FC	2010	David Howell	Manly Allambie FC
2002 .	John Nicotra	St Augustines FC	2010	John Kowtan	Avalon Soccer
2002	Michael & Roz DeRome	Curl Curl YC	2010	Larry Duke	Narrabeen FC
2003	Peter Fennell	Narrabeen YC	2010	Michele Winston	MWFA
2003	Greg Carroll	MWSA	2010	Marc Adam	Dee Why FC
2003	Lyn & Keith Radford	Seaforth YC	2011	Neil Burgoyne	Pittwater RSL FC
2003	Tom Miles	Manly Vale FC	2011	Sandra Parkin	Narrabeen FC
2003	Peter Symonds	Pittwater RSL FC	2011	Roger Graham	Avalon Soccer
2004 .	Jeff Smit	St Augustines FC	2012	Richard Wright	Seaforth FC
2004	Ed Neill	MWFA	2012	Dave Wilson	Seaforth FC
2005	Tim Riley		2013	Drew Benjamin	Wakehurst FC
2005	Kim Linay	Beacon Hill FC	2013	Jay Tofferi	Narrabeen FC
2005	Peter Tracey	HSU	2013	Caroline Musik	Wakehurst FC
2005	Wayne McSorley	CC Strikers FC	2013	Trevor Watson	Manly Allambie FC
2005	Richard Hooker	CC Strikers FC	2014	Anita Paul	Forest Killarney FC
2005	Colin Barry	Forest Killarney FC	2014	Karen Carlson	Beacon Hill FC
2005 .	Joan Croal	CC Strikers FC	2014	Vince Vescio	Beacon Hill FC
2005	Rocky Carlino	Brookvale FC	2014	David Brennan	Wakehurst / MWFA
2005	Peter Auld	Manly Vale FC	2015	Sam Femia	Brookvale FC
2006	Tony Bruzzano	Manly Vale FC	2015	Maria (Pachi) Jones	Mosman FC
2006	Annette Burgoyne	Pittwater RSL FC	2015	Ludo Ledieu	Curl Curl YC
2006	Brian Geoghegan	Brookvale FC	2016	Linda Wright	Seaforth FC

Year	Name	Club
2016	Stuart Nairn	Dee Why FC
2016	Wayne Brown	Avalon Soccer
2017	Christine Noldus	Avalon Soccer
2017	John Tansley	Beacon Hill FC
2017	Maria Pollard	Beacon Hill FC
2018	David Lavings	Curl Curl YC
2018	Caroline Hodges	Manly Vale FC
2018	Neil Blundell	Manly Vale FC
2018	Keith Wainright	Manly Vale FC
2019	Vince Condomitti	Brookvale FC
2019	Wesley Ryder	Brookvale FC
2019	Helen Chambers	Beacon Hill FC
2019	Vince Roperti	Curl Curl FC
2019	Jenny Roberts	Curl Curl FC
2019	Steve Kiddle	Pittwater RSL FC
2020	Greg Dick	Wakehurst FC
2020	Sigrid Mulherin	Beacon Hill FC
2020	Russell Rogers	Manly Allambie FC
2021	Vince Santarosa	Brookvale FC
2021	Leon Brilman	CC Strikers FC
2021	Aaron Kemp	Curl Curl FC
2021	Gaby Rogers	Manly Allambie FC
2021	Louise Walker	Mosman FC
2021	Wendy Waters	Narrabeen FC
2021	Josephine Sloots	St Augustines FC
2021	Jacinta Newcombe	Avalon SC
2021	Robert Brennan	MWFRA
2021	Peter Robson	MWFRA
	Alan Glixman	Seaforth FC
2022	David Schmidt	Mosman FC
2022	Stephen Calacouras	Forest Killarney FC
2022	Giuseppe Guerrera	Forest Killarney FC



Alan Glixman - Seaforth FC

Alan Glixman (known to most as "Al") is a longstanding, loyal and committed volunteer of Seaforth FC spanning 14+ years on the committee.

Prior to joining the committee, he was actively involved with his son's junior teams, coaching, managing, and gaining a flavour for life at Seaforth FC.

However, Al's more substantial contributions to the club commenced in 2008 when he joined the committee assuming hands-on roles with the training ground and teams' coordination responsibility. Al wasn't long in these roles before he stepped up further and volunteered to take-on an executive role and became Club Secretary from 2010.

During the 12 years in this role, Al has made significant contributions and brought substantial changes, introducing structure, rigor, and discipline to a key area of the club, which can often get overlooked by our members.

His contributions as Club Secretary have been immense, where he has sought to ensure the club has consistency, transparency and discipline across our operations, documenting policies and procedures and ensuring compliance and integrity in all club matters. This has ensured fairness and equity across all aspects of the club, from players and teams to the general club community. Al is a huge advocate of 'fair game time' and applies meticulous attention to club judiciary matters, an area he seems to thrive in.

In 2019, Al took sole responsibility for the development of a new Seaforth FC website, driving the design, preparing all the material, and coordinating with our web developers. This culminated in a comprehensive and elegant website to inform and communicate with our members - an outcome the club is very proud of.

Through COVID years, Al coordinated our club COVID plans and compliance to ensure we were able to operate through the challenging times. In the last few years, Al has also gone above and beyond and regularly takes on extra committee roles, when we are short of club volunteers.

Al is an invaluable asset to the Seaforth FC Club and to MWFA, taking volunteering and 'commitment to community' to new heights.

This nomination confirms the gratitude from the club and in my opinion demonstrates the fundamental value of service sought by the MWFA Meritorious Service Awards.



David Schmidt - Mosman FC

David has been a member of Mosman Football Club for 50 years having started playing with the Club as an U6. Playing more than 1,000 games for the Club, David is a former Premier League player who continues to turn out for the Club's historically highly performing O45s; a team that has an enviable record within the Champion of Champions competition. He has played in various positions during his playing career including centre mid, centre back sweeper, right fullback, and goalkeeper.

Over his time with the Club, David has filled virtually every role associated with community football. He has been a team manager and coach of 20 years+ standing, referee and general committee member as well as Club Vice President for much of the 1990s and, since 2020, a board member and the Club's Vice President, Senior Men.

During recent years, David has managed/coached three Mosman FC teams per season, filled in as an occasional delegate to the MWFA Forum, and given of his time generously to undertake those numerous tasks that arise during the football year. The Club has relied heavily on David's preparedness to store excess equipment and supplies at his business premises as well as the provision of his truck to move goal posts, BBQs, etc., often at short notice.

David has also been the driving force behind the Club's recent acquisition of four portable defibrillators. In short, David continues to make a substantial contribution to Mosman FC, bringing an enthusiasm to his involvement with the Club that is seldom matched. It is with considerable pleasure that Mosman Football Club nominates David Schmidt for a MWFA Meritorious Service Award in 2022.

Stephen Calacouras - Forest Killarney FC

Steve has been playing, coaching, managing and volunteering in the MWFA for 20 years. The journey began in 2003 with Wakehurst FC before spending 8 seasons at CC Strikers FC. During this time Steve volunteered as a team coach and manager for 6 years winning an AL League title in 2004. In 2012 Steve moved to Forest Killarney FC.

He volunteered as team manager from 2014 through to 2022 winning 2x AL Championships in 2015 and 2016 and an O/35 Championship and KO Winner in 2019. In addition to this he has coached 3 Junior teams since 2018.

In 2018 Steve joined the FKFC committee as the Sub Junior Coordinator spending his time helping to integrate new families into football ensuring their experience was a positive one. He completed his C-Licence and has been part of the club's CCC program. In 2019 he became FKFC VP and is currently in this role. He has tackled head on the difficult seasons endured with COVID and recently the weather with professionalism.

Steve has been instrumental in launching the FKFC Training Academy and has been one of the clubs' strongest advocates for women's football linking our junior girls to our senior team. Earlier this year he ran a "Show your colours Day" bringing our junior girls together in support of the Women's AL1 side. Steve's passion for the club and game is second to none.

He is always helping new coaches, managers and parents at the club to ensure they have the best possible experience. If local football clubs are about connecting with the community and providing your member base with enjoyment, then I can't think of anyone who does this more passionately than Steve. Football is about grass roots connections and Steve invests a lot of his time to make sure this happens. Whether it's BBQs, Field Set Up, Presentation days, Running Social pages or just lending a hand at training or on game day - Steve is the type of person every club needs and we're very lucky to have him at FKFC. He is a very popular member of our club, and he quietly goes about his business.

As this is his 20th year of involvement within the MWFA, I would like to put him forward for an MWFA Meritorious Service Award.



Giuseppe Guerrera - Forest Killarney FC

Giuseppe joined the club in 2009 like most young parents. He quickly joined the coaching ranks in coaching his older son Christopher's under six team. From this point on he continued with coaching and managing various teams. In 2015 the then secretary – Adrian Sammons suggested to Giuseppe to join the committee. Giuseppe took on the role as Sub-Junior Coordinator.

Giuseppe was also instrumental in managing one of the first FKFC teams to attend the coveted Kanga Cup International tournament in Canberra.

In 2016 he was the manager of the very first Forest Team to win Kanga Cup in the under 14's age group. He continued to manage this same team which went on to win two (2) FNSW champion of champions and various MWFA competitions.

Giuseppe's history on the FKFC Committee:

- 2015 Sub Juniors Coordinator
- 2016 VP Juniors
- 2016-18 Technical Director (During this tenure FKFC was awarded junior club of the year)
- 2018 Vice President
- 2019 Present

Giuseppe has also taken time during the summer to be part the summer soccer sub-committee. FKFC's summer soccer as a commercial operation and brand has gone to another level. This year Forest summer soccer has hit 250 registered players, which is an all-time record. This revenue stream has been an enormous financial boost for the club.

Since his tenure as president, he has worked hard in aligning the clubs core values with that of the MWFA. Particularly in area of sideline spectator conduct and the protection, of match officials. He has always been supportive of the decisions handed down by the disciplinary committee, even though at times this view has not been shared by members of the club. Giuseppe has always acknowledged the hard work of the MWFA disciplinary committee in curving bad behaviour on the sideline. He has always made it a point to communicate and reinforce this message to the member base on a regular basis. It has been his mission to help develop a good club culture, as well as a safe and enjoyable playing environment for its members.

Giuseppe has always believed that the club is blessed to have such facilities at its disposal. He has always had the view that the Melwood facilities should not be taken for granted. He has also had a strong view that the Melwood facilities are also beneficial to the wider peninsula footballing community. During the winter allocation and during inclement weather Giuseppe has worked closely with the MWFA in making sure that other clubs get the opportunity to continue to play football by minimising cancelled games.

Giuseppe possesses humane leadership skills. He has empathetic qualities, he is open and honest with people, can connect and listen to people's issues and always diplomatic in his approach to problem solving.

On behalf of the club, we would like to nominate GG for this recognition. We feel that his activities in grassroots football have been unselfish and would like to recognise his work at the club over the last 13 years.

MWFA Perpetual Award History

* Not awarded due to COVID-19 disruption as teams all played a different number of games.

Year	President's Cup	Syd Russell Memorial Secretary's Shield	Executive Award	Union Jack Award
1979	Terrey Hills			Manly Vale U16
1980	Belrose - Terrey Hills			Wakehurst
1981	Forest			Allambie
1982	Wakehurst			Forest 13/1
1983	Forest			Brookvale U12/4
1984	Wakehurst			Long Reef U11/4
1985	Pittwater RSL	Collaroy Plateau YC	Brookvale FC	Avalon A U17/2
1986	Wakehurst FC	Beacon Hill FC YC	M.A.F.S.C.	Pittwater 12/1
1987	Wakehurst FC	Manly SC	Brookvale FC	Wakehurst 15/1
1988	Wakehurst FC	Cromer YC	Pittwater RSL	Pittwater 12/1
1989	Wakehurst FC	Manly Vale FC	Manly Vale FC	Wakehurst 11/3
1990	Wakehurst FC	Allambie FC	Brookvale FC	St Augustine's 10/2
1991	Wakehurst FC	Wakehurst FC	Mosman FC	Forest 13/2
1992	Pittwater RSL FC	Brookvale FC	Curl Curl YC	Manly Vale 13/1
1993	Pittwater RSL FC	BTH Raiders	Mosman FC	*N/A
1994	Pittwater RSL FC	Seaforth YC	Beacon Hill FC YC	Pittwater RSL 13/1
1995	Collaroy Cromer SC	Narrabeen YC	Wakehurst FC	Wakehurst 15/1
1996	Pittwater RSL FC	Pittwater RSL FC	Mosman FC	Pittwater RSL 13/1
1997	Pittwater RSL FC	Avalon Soccer	Wakehurst FC	Pittwater RSL 14/1
1998	Pittwater RSL FC	CC Strikers FC	Wakehurst FC	Pittwater RSL 15/1
1999	Wakehurst FC/Pittwater FC	Harbord Diggers	Beacon Hill FC Y	Mosman 10/1
2000	Wakehurst FC	St Augustines	Wakehurst FC	Seaforth 14/1
2001	Wakehurst FC	BTH Raiders	Wakehurst FC	Pittwater A 15/1
2002	Beacon Hill YC	Mosman FC	Mosman FC	Beacon Hill 13/1
2003	Seaforth YC	Forest Killarney FC	Pittwater RSL FC	Seaforth 10/1
2004	Wakehurst FC	Manly Vale FC	Pittwater RSL FC	Beacon Hill 15/1
2005	Wakehurst FC	CC Strikers FC	Forest Killarney FC	Beacon Hill 16/1
2006	Wakehurst FC	Mosman FC	CC Strikers FC	Wakehurst 16/1
2007	Wakehurst FC	Curl Curl FC	Beacon Hill FC	Wakehurst 12/1
2008	Manly Allambie FC	Seaforth FC	Avalon Soccer	Wakehurst 13/1
2009	Wakehurst FC	Forest Killarney FC	Manly Vale FC	Wakehurst 14/1 A

MWFA Perpetual Award History cont.

Year	President's Cup	Syd Russell Memorial Secretary's Shield	Executive Award	Union Jack Award
2010	Wakehurst FC	Narrabeen FC	CC Strikers FC	Wakehurst 13/1 A
2011	Wakehurst FC	Wakehurst	CC Strikers FC	St Augustine's 14/1
2012	Wakehurst FC	BTH Raiders	Pittwater RSL FC	Avalon W14/1
2013	Avalon Soccer	Manly Vale FC	Seaforth FC	St Augustine's 13/1 A
2014	St Augustines	Harbord Seasiders Utd	Pittwater RSL FC	Avalon W16/1 A
2015	Forest Killarney FC	Forest Killarney FC	Pittwater RSL FC	Forest Killarney 12/1
2016	CC Strikers FC	Wakehurst FC	Wakehurst FC	CC Strikers W16/1
2017	Wakehurst FC	Narrabeen FC	Wakehurst FC	Avalon W15/1 A
2018	Wakehurst FC	Pittwater RSL FC	Wakehurst FC	Avalon W16/1 A
2019	Forest Killarney FC	Forest Killarney FC	BTH Raiders	Pittwater RSL W12/1 & BTH W15/1
2020	*N/A	*N/A	*N/A	*N/A
2021	*N/A	*N/A	*N/A	*N/A
2022	Wakehurst FC	Wakehurst FC	Curl Curl YC	Seaforth U16/1
2023	CC Strikers FC	Manly Allambie United FC	Curl Curl YC	Wakehurst W15/1









MWFA Perpetual Award History cont.

	Ron Savell Award	Trent Patton	Judy Head Award	Best & Fairest
Year	Men's Premier League			Women's AL1
1979				
1980	Curl Curl YC			
1981	Pittwater RSL			
1982	Pittwater RSL			
1983	Pittwater RSL			
1984	Pittwater RSL			
1985	Pittwater RSL			
1986	Seaforth YC			
1987	Belrose Terrey Hills			
1988	Belrose Terrey Hills			
1989	Mosman FC			
1990	Mosman FC			
1991	Mosman FC			
1992	Brookvale FC	Mosman FC		
1993	Pittwater RSL	Pittwater RSL FC		
1994	Pittwater RSL	Wakehurst FC		
1995	Brookvale FC	Wakehurst FC	BTH Raiders WAL 2	
1996	Pittwater/Wakehurst	Avalon Soccer	Seasiders WAL 1	
1997	Narrabeen YC	Belrose Terrey Hills	Manly Vale WAL 3	
1998	Wakehurst FC	Wakehurst FC	Wakehurst WAL 3A	
1999	Mosman FC/Avalon SC	Forest Killarney FC	Pittwater WAL 3A	
2000	Mosman FC	Manly Vale FC	Manly Vale WAL 2	
2001	Mosman FC	Seaforth FC	Strikers WPL	
2002	Beacon Hill YC	Mosman FC	Wakehurst WPL	
2003	Avalon Soccer	Wakehurst FC	Not Awarded	
2004	Mosman FC	Wakehurst FC	Pittwater WAL 1	
2005	Wakehurst FC	BTH Raiders	Manly Vale WAL 1B	
2006	Beacon Hill FC	BTH Raiders	Brookvale WAL1/Manly Vale WAL1 B	
2007	Beacon Hill FC	Manly Allambie FC	Brookvale WPL/Manly Vale WPL	
2008	Manly Allambie FC	Pittwater RSL FC	Pittwater WPL	
2009	Forest Killarney FC	Beacon Hill FC	Harbord Seasiders Utd WPL	

MWFA Perpetual Award History cont.

Year	Ron Savell Award Men's Premier League	Trent Patton Award Men's AL 1	Judy Head Award Women's PL	Best & Fairest Women's AL1
2010	Wakehurst FC	St Augustines	Manly Vale WPL B	
2011	Manly Allambie FC	Beacon Hill FC	Pittwater WPL	
2012	Wakehurst FC	Beacon Hill FC	Brookvale WPL	
2013	Wakehurst FC	Harbord Seasiders Utd	Manly Vale WPL B	
2014	Wakehurst FC	Wakehurst FC	Brookvale WPL & Wakehurst WPL	
2015	Wakehurst FC	Avalon Soccer	Wakehurst WPL	
2016	Mosman FC	Harbord Seasiders Utd	Wakehurst WPL	
2017	CC Strikers FC	Avalon Soccer	Manly Vale WPL & WAL1	
2018	CC Strikers FC	Harbord Seasiders Utd	Manly Vale WPL	
2019	CC Strikers FC	Wakehurst FC	Mosman WAL1	
2020	CC Strikers FC	Wakehurst FC	Manly Allambie FC	Mosman FC
2021	*N/A	*N/A	*N/A	*N/A
2022	CC Strikers FC	Forest Killarney FC	Pittwater RSL FC	Forest Killarney FC
2023	CC Strikers FC	Avalon SC	Manly Allambie	Avalon SC & Beacon Hill FC

Club person of the Year

* Not awarded due to COVID-19 disruption as teams all played a different number of games.

Men's

Year	Name	Club
1984		
1985	Michael Reynen	Manly SC
1986	Dave Coady	Manly SC
1987	Dave Flaskas	Terry Hills
1988	Greg Jones	Allambie
1989	Terry Allen	Avalon Soccer FC
1990	Sam Mesite	Brookvale FC
1991	Michael Soderberg	Seasiders
1992	Les Macedo	Pittwater RSL FC
1993	No awards	
1994	No awards	
1995	Bryan Moore	Manly Vale FC
1996	Wesley Ryder	Brookvale FC
1997	Craig Cavanagh	Curl Curl YC
1998	Jim Little	Narrabeen FC
1999	No awards	
2000	Brian Geoghegan	Brookvale FC
2001	No awarded	
2002	Nick Bogunovic	Pittwater RSL FC
2002	Michael Sestanovich	Manly Vale FC
2003	Simon Euers	Brookvale FC
2004	Peter Tracey	HSU

Year	Name	Club
2005	Jeff Smit	St Augustines
2006	Tony Calboutin	Mosman FC
2007	Mark Ninness	Manly Vale FC
2008	N Tracey	Manly Allambie FC
2009	Justin Rainbird	Wakehurst FC
2010	Darren Kynoch- Kelly	Forest Killarney FC
2011	Chris Rodgers	Manly Allambie FC
2012	Rocco Papalia	Brookvale FC
2013	Anthony Vescio	St Augustines FC
2014	Jordan Perkins	Mosman FC
2015	Peter Robertson	St Augustines FC
2016	Christopher Rodgers	Manly Allambie FC
2017	Scott White	Manly Vale FC
2018	Dean McCreath	Pittwater RSL FC
2019	Chris Lynch	Forest Killarney FC
2020	Leon Brilman	CC Strikers FC
2021	*N/A	
2022	Louis Renaud	Avalon SC
2023	Ryan McLean	St Augustines

Women's

Year	Name	Club
2020	Sophie Tarrant-Foder	Curl Curl FC
2021	*N/A	
2022	Bethany Sweeny	Beacon Hill FC
2023	Mikayla Natoli & Jayda Bouveng	Pittwater RSL FC





Premier League Individual Awards History

* Not awarded due to COVID-19 disruption as teams all played a different number of games.

Lorna Gale PL Player of the Year

Year	Name	Club
1984	Dale Halpin	Seaforth YC
1985	Neil Edwardson	Brookvale FC
1986	Greg Harpur	Seaforth YC
1987	Mark Kroschell	Brookvale FC
1988	Jurgen Muller	Mosman FC
1989	Dudley Fox	Brookvale FC
1990	Gary Sandtner	Seasiders
1991	Simon Euers	Brookvale FC
1992	Stuart Cleary	Seasiders
1993	No awards	
1994	No awards	
1995	Simon Rhead	Wakehurst FC
1996	Aaron Ferguson	Pittwater RSL FC
1997	Ross Etherington	Wakehurst FC
1998	Adam Townsend	BTH Raiders
1999	No awards	
2000	Mark Nicholson	CC Strikers FC
2001	Roland Webber	Pittwater RSL FC
2001	Wayne Pierce	Brookvale FC
2002	Bobby Colville	Mosman FC
2003	Ross Etherington	Brookvale FC
2004	Adam Townsend	Wakehurst FC
2005	Roland Weber	Pittwater RSL
2006	Bobby Colville	Forest Killarney FC
2007	Paul Mulligan	HSU
2008	Chris Hallett	BTH Raiders
2009	Kai Alagich	Wakehurst FC
2010	Robin Woods	Manly Vale FC
2011	Jared West	Manly Allambie FC
2011	Gregg McKittrick	Brookvale FC
2012	Pascale Julliard	Narrabeen FC
2013	Daniel Bateup	Avalon Soccer FC
2013	Pascal Julliard	Narrabeen FC
2014	Jakub Sklenar	Narrabeen FC
2015	Sam Byrne	Mosman FC
2016	Tyson Masters	Manly Vale FC
2017	Cameron White	Pittwater RSL
2018	Luke Curnow	CC Strikers FC
2019	Daniel Deblaere	Seaforth FC
2020	Luke Curnow	CC Strikers FC
2021	*N/A	*N/A
2022	Tomas Posposil	Narrabeen FC
2023	Tomas Posposil	Narrabeen FC

Rookie of the Year

Vasu	News	Club
Year	Name	Club
1984	Joe Smith	Manly Vale
1985	Richard Fry	Curl Curl YC
1986	Paul Smit	Manly SC
1987	Sean Westwood	Seaforth YC
1988	Steven Finlay	Manly SC
1989	Sam Condamitti	Brookvale FC
1990	Daniel Smit	Manly SC
1991	Marcus Von Euw	Wakehurst FC
1992	Milan Jaglica	Manly Vale FC
1993	No Awards	
1994	No Awards	
1995	Carl McCreath	Manly Vale FC
1996	Danny Townsend	Belrose-Terrey Hills
1997	Ben Molyneux	Wakehurst FC
1998	Greg McKitterick	Pittwater RSL FC
1999	No awards	
2000	Mathew Turner	Mosman FC
2001	Danny Moore	Wakehurst FC
2002	Tim Boorman	Beacon Hill FC YC
2002	BJ Inkster	St Augustines
2003	Stefano Teghini	Pittwater RSL FC
2004	Not awarded	
2005	Peter Wye	CC Strikers FC
2006	Eric Sebulonsen	Manly Vale FC
2007	Matthew Bowden	Belrose-Terrey Hills
2008	Daniel Greco	Manly Vale FC
2009	Tom Reeves	Pittwater RSL FC
2010	Tommy Freemantle	Beacon Hill FC
2011	Mitchell Marks	Manly Vale FC
2012	Michael Ball	Wakehurst FC
2013	Angus Thomson	St Augustines
2014	Andrew Green	Wakehurst FC
2015	John Bushnell	Wakehurst FC
2016	Sebastien Szambowski	Brookvale FC
2017	Jack McGinley	Seaforth FC
2018	Jack Worland	HSU AL1
2019	Oscar Drew	Mosman FC
2020	Luca Cavalieri	Brookvale FC
2021	*N/A	*N/A
2022	Thomas Cazalet	Avalon SC
2023	Wilson Sarkies	Wakehurst FC

Goalkeeper of the Year

Year	Name	Club
1984	Mark Chapman	Brookvale FC
1985	Max Van Leeuwin	Terrey Hills
1986	John Saunders	Mosman FC
1987	Brett Hersee	Manly SC
1988	Peter Antic	Pittwater RSL
1989	Greg Bower	Dee Why FC
1990	Leon Brilman	Manly Vale FC
1991	Leon Brilman	Manly Vale FC
1992	Warwick Tingle	Manly Vale FC
1993	No awards	,
1994	No awards	
1995	Warwick Tingle	Manly Vale FC
1996	Warwick Tingle	Manly Vale FC
1997	Mark Whitby	Manly Allambie FC
1998	Mark Whitby	Manly Allambie FC
1999	No awards	rianty / mambior c
2000	Peter Cveticanin	Pittwater RSL FC
2001	Hamish Carroll	Beacon Hill FC
2002	Peter Dougheney	Wakehurst FC
2002	BJ Inkster	St Augustines
2003	lan Moores	Manly Vale FC
2004	lan Moores	Manly Vale FC
2005	Hamish Carroll	Beacon Hill FC
2005	Jamie Kukuron	Dee Why FC
2007	Darren Sekulic	Pittwater RSL FC
2007	S Jansen	Belrose Terrey Hills
2009	Dean McCreath	Narrabeen FC
2010	Peter Dougheney	Wakehurst FC
2010	Brendan Inkster	St Augustines
2012	Peter Dougheney	Wakehurst FC
2012	Ross Fleming	Beacon Hill FC
2013	Rocco Papalia	Brookvale FC
2013	Peter Dougheney	Wakehurst FC
2013	Dean McCreath	Pittwater FC
2015	Rocco Papalia	Narrabeen FC
2016	Scott Bagnall	Narrabeen FC
2017	Dean McCreath	Pittwater RSL
2018	Matthew Smith	CC Strikers FC
2019	Matthew Smith	CC Strikers FC
2019	Daniel Trueman	Seaforth FC
2020	Luke Femia	Brookvale FC
2021	*N/A	*N/A
2022	Matthew Smith	CC Strikers FC
2023	Josh Dijkstra	Pittwater RSL FC

Coach of the Year

Year	Name	Club
2004	David Anglicas	St Augustines
2005	Michael Symons	Avalon Soccer FC
2006	Glen Wood	Forest Killarney FC
2007	Dean Harding	Narrabeen FC
2008	David Bonney	Manly Allambie FC
2009	David Bonney	Manly Allambie FC
2010	Nigel Mahoney	CC Strikers FC
2011	Paul Jeurgens	Wakehurst FC
2012	Lewis Furlong	CC Strikers FC
2013	lan Brooks	Pittwater RSL
2014	Bob Caitlan	Manly Vale FC
2015	Joe Santarosa	Narrabeen FC
2016	Paul Jeurgens	Wakehurst FC
2017	Ryan Butcher	CC Strikers FC
2017	Adam Israel	Pittwater RSL
2018	Joshua Aysough	Mosman FC
2019	Matthew Gale and Jordan Lefebvre	Seaforth FC
2020	Ryan Butcher	CC Strikers FC
2021	*N/A	*N/A
2022	Adam Israel	Pittwater FC
2023	Luke Tinker	Mosman

Golden Boot of the Year

	Gotaen Boot of t	ile i eai
Year	Name	Club
2006	Jurg Dierkes	Brookvale FC
2006	Stefan Teghini	Pittwater RSL
2007	Simon Teofilo	Beacon Hill FC FC
2008	R Woods	Manly Vale FC
2008	F Gigliotti	Brookvale FC
2009	Luke Ryan	Manly Allambie FC
2010	Mitchell Lensink	Pittwater RSL
2011	Stefan Teghini	Pittwater RSL
2012	Stefan Teghini	Pittwater RSL
2013	Adam Bosward	Pittwater RSL
2014	Jakub Sklenar	Narrabeen FC
2015	Tyson Masters	Manly Vale FC
2016	Matthew Cooper	Dee Why FC FC
2016	Tyson Masters	Manly Vale FC
2017	Matthew Cooper	Dee Why FC FC
2018	Sipan Berti	Narrabeen FC
2019	Justin Hayward	Brookvale FC
2020	Joshue Ciabatti	Brookvale FC
2021	*N/A	*N/A
2022	Aaron Peters	CC Strikers FC
2023	Jordan Devries	CC Strikers FC











Amateur League Division 1 - Individual Awards History

AL1 Awards initiated in 2016

* Not awarded due to COVID-19 disruption as teams all played a different number of games.

Player of the Year

Year	Name	Club
2016	John Stambolieff	Curl Curl FC
2017	Daniel Rodgers	Manly Allambie FC
2018	Ben Sheppard	Harbord Seasiders FC
2019	Jack Brown	Belrose-Terrey Hills
2019	Bruno Mendes	Mosman FC
2020	Jesse Ditchfield	Wakehurst FC
2021	*N/A	*N/A
2022	Dan Talbot	Dee Why FC
2023	Darragh Reynor	Forest Killarney FC

Goalkeeper of the Year

Year	Name	Club
2016	Timmo Mayer	Pittwater RSL FC
2017	Ashley Hadcroft	Mosman FC
2018	Bryan Howell	Manly Allambie FC
2018	Robert Fleming	Belrose-Terrey Hills
2018	Timothy Noldus	Avalon Soccer FC
2019	Jack Worland	Harbord Seasiders FC
2020	Robert Fleming	Avalon Soccer FC
2021	*N/A	*N/A
2022	Richard Beauchamp	Wakehurst FC
2023	Richard Beauchamp	Wakehurst FC



Coach of the Year

Year	Name	Club
2016	Paul Mulligan	Harbord Seasiders FC
2017	Ratko Lovric	Belrose-Terrey Hills
2018	Paul Mulligan	Harbord Seasiders FC
2019	Paul Mulligan	Harbord Seasiders FC
2020	Robert Hanimyan	BTH Raiders
2021	*N/A	*N/A
2022	Max Roland	Manly Vale FC
2023	Paul O'Shaughnessy	Forest Killarney FC

Golden Boot of the Year

Year	Name	Club
2016	Luke Crunow	CC Strikers FC
2017	Tyson Masters	Curl Curl FC
2018	Tyson Masters	Curl Curl FC
2019	George Harle	Belrose-Terrey HIlls
2019	Benjamin White	Harbord Seasiders FC
2019	Simon Dolling	Mosman FC
2020	Jordan Barrett	Beacon Hill FC FC
2021	*N/A	*N/A
2022	Charlie Townsend	Manly Vale FC
2023	Darragh Reynor & Matthew Brewster	Forest Killarney FC & St Augustines FC





Women's Premier League - Individual Awards History

Note: From 2002-2006 there was no WPL.

Player of the Year

Year	Name	Club
2000	Laura Roemer	Seasiders
2001	Jenny Carter	Pittwater RSL FC
2007	Melissa Lawther	Wakehurst FC
2008	No awards	
2009	Amanda Young	Forest Killarney FC
2009	Di Murace	Brookvale FC
2010	Jess Wootton	Beacon Hill FC
2010	Tess Adema	Avalon Soccer FC
2011	Alice Kirby	Avalon Soccer FC
2011	Julia Waugh	Manly Vale FC
2012	Anna Granberg	Manly Vale FC
2013	Renae Jolly	Pittwater RSL FC
2014	Michelle Piggott	Manly Vale FC
2014	Gabrielle Miles	Wakehurst FC
2015	Alice Kirby	Avalon Soccer FC
2016	Jess Wootton	Beacon Hill FC
2017	Anna Nakao	Wakehurst FC
2017	Sarah Moyer	Beacon Hill FC
2018	Lauren Scaramuzza	Manly Vale FC
2019	Jess Wotton	Beacon Hill FC
2019	Bethany Sweeny	Beacon Hill FC
2020	Georgia Goulding	Manly Vale FC
2021	*N/A	*N/A
2022	Julia Murphy	Seaforth FC
2023	Julia Murphy	Seaforth FC



^{*} Not awarded due to COVID-19 disruption as teams all played a different number of games.

Rookie of the Year

Year	Name	Club
2007	Kate McPhee	Avalon Soccer FC
2008	No awards	
2009	Kara Eggleston	Manly Vale FC
2010	Chelsea Meatchem	Avalon Soccer FC
2011	Ellie Van Yzendoon	Beacon Hill FC
2012	Skye Ludlow	CC Strikers F
2013	Marli Jones	Wakehurst FC
2014	Jessie Williams	Seaforth FC
2015	Tomika Hillebrand-Shaw	Manly Vale FC
2016	Nina Hall	Beacon Hill FC
2016	Gemma Walmsley	Manly Vale FC
2017	Lucie Crisp	Brookvale FC
2018	Hannah Keeler	Beacon Hill FC
2019	Mia Waddington	Manly Vale FC
2020	Holly Hetherton	Mosman FC
2021	*N/A	*N/A
2022	Emma Hills	Seaforth FC
2023	Piper Turton	Manly Allambie United FC

Goalkeeper of the Year

Year	Name	Club
2012	K Eggleston	Manly Vale FC
2013	Melinda White	Pittwater RSL FC
2014	Melinda White	Wakehurst FC
2015	Tara Bradshaw	Mosman FC
2016	Shannon Heath	Wakehurst FC
2017	Amy Scott	Beacon Hill FC
2017	Nicole Rickard	HSU
2018	Lauren Scaramuzza	Manly Vale FC
2019	Lauren Scaramuzza	Manly Vale FC
2020	Kelly Spoerk	Mosman FC
2021	*N/A	*N/A
2022	Lauren Scaramuzza	Manly Vale FC
2023	Kierly Wiggins	Seaforth FC





Coach of the Year

Year	Name	Club
2014	Tony Bruzzano	Manly Vale FC
2015	Donna Stuart	Wakehurst FC
2016	Vince Vescio	Beacon Hill FC
2017	Tony Bruzzano & Roland Winter	Manly Vale FC
2018	Colin Euers	Brookvale FC
2019	Tony Bruzzano & Roland Winter	Manly Vale FC
2020	Hassan Chehab	Mosman FC
2021	*N/A	*N/A
2022	Chris Wood	Seaforth FC
2023	David Laime	Beacon Hill FC

Golden Boot of the Year

Year	Name	Club
2007	Hayley Weston	Brookvale FC
2008	No awards	
2009	Briony Mattocks	Brookvale FC
2010	Jemma Euers	Brookvale FC
2011	Eliza Ashcroft	Manly Vale FC
2012	Eliza Ashcroft	Manly Vale FC
2012	Anna Granberg	Manly Vale FC
2013	Jess Wootton	Beacon Hill FC
2013	Anna Jamison	Manly Vale FC
2014	Jemma Euers	Brookvale FC
2015	Jemma Euers	Brookvale FC
2016	Jemma Euers	Brookvale FC
2017	Ayse Adalis	Beacon Hill FC
2018	Jess Wootton	Beacon Hill FC
2018	Ayse Adalis	Beacon Hill FC
2019	Naomi Peterson	Beacon Hill FC
2020	Jemma Satchell	Manly Vale FC
2021	*N/A	*N/A
2022	Sophie Larson	Seaforth FC
2023	Nicole Saldern & Chloe Higgins	Beacon Hill FC & Manly Vale FC





Women's Amateur League Division 1 - Individual Awards History

W-AL1 Awards initiated in 2016

* Not awarded due to COVID-19 disruption as teams all played a different number of games.

Player of the Year

Year	Name	Club
2016	Rachael Lewis	HSU
2017	Madeline Cameron	Manly Vale FC
2018	Ayla Blakeman	Beacon Hill FC
2018	Hannah Grimble	Mosman FC
2019	Amee Dawson	Pittwater RSL FC
2020	Brittany Rollason	BTH Raiders
2020	Stephanie Maiolo	Curl Curl FC
2021	*N/A	*N/A
2022	Samantha Grant	Curl Curl
2023	Sarah Jackson	Brookvale FC

Goalkeeper of the Year

Year	Name	Club
2016	Alissa Lukomskyj	Seaforth FC
2017	Tayla Carlson	Forest Killarney FC
2018	Kelly Spoerk	Mosman FC
2019	Bree Bowden	Seaforth FC
2019	Monique Frack	Brookvale FC
2019	Lucy Eagleton	Beacon Hill FC
2020	Beth Moran	Curl Curl FC
2021	*N/A	*N/A
2022	Rachel West	Curl Curl
2023	Sam Menzies	Narrabeen FC





Coach of the Year

Year	Name	Club
2016	David Pugh	Pittwater RSL FC
2017	Ian Bentham	Mosman FC
2018	Stephen Neilan & Roderick MacLean	Mosman FC
2019	David Pugh	Pittwater RSL
2020	Andy Saunders	BTH Raiders
2021	*N/A	*N/A
2022	Michael Kember	Curl Curl
2023	Danny Panetta	Wakehurst FC

Golden Boot of the Year

Year	Name	Club
2016	Madeleine Duncan	Mosman FC
2017	Alexandra Valentine	Beacon Hill FC
2018	Madeline Wilson	Mosman FC
2019	Alysha Rowe	Pittwater RSL FC
2020	Stephanie Maiolo	Curl Curl FC
2021	*N/A	*N/A
2022	Simone Conly	Forest Killarney
2023	Sarah Jackson	Brookvale FC

Competition Trophy Winners Junior Mixed

Age/Div	Champions	KO Winners	
12/1	Manly Vale	Manly Vale	
12/2	Seaforth	Seaforth	
12/3A	Mosman	Mosman	
12/3B	Brookvale	Narrabeen	
12/4	Harbord	Seaforth	
12/5	Beacon Hill	Beacon Hill	
13/1	BTH Raiders	BTH Raiders	
13/2	Pittwater A	Pittwater A	
13/3	Avalon	Avalon	
13/4	Manly Vale	Manly Vale	
14/1	CC Strikers	CC Strikers	
14/2	CC Strikers	CC Strikers	
14/3	CC Strikers	Forest Killarney	
14/4	Seaforth	BTH Raiders	
15/1	Forest Killarney	BTH Raiders	
15/2	St Augustine's B	St Augustine's A	
15/3A	Mosman	Narrabeen	
15/4B	St Augustine's	Brookvale	
16/1	St Augustine's A	BTH Raiders	
16/2	Mosman	Mosman	
16/3	Manly Allambie	Wakehurst	
18/1	Wakehurst	St Augustine's	
18/2	Narrabeen	St Augustine's	
18/3A	Narrabeen	Manly Allambie	
18/3B	St Augustine's	Dee Why	
18/4	CC Strikers	CC Strikers	
21/1	Brookvale	CC Strikers B	
21/2	Seaforth	Manly Vale	

KO Home Team	Score	KO Away Team	Score
Manly Vale	4	St Augustine's	0
Seaforth	2	Wakehurst	1
Mosman	3	Seaforth	1
Brookvale	0	Narrabeen	2
Harbord	0	Seaforth	1
Mosman	0	Beacon Hill	1
BTH Raiders	2(4)	Dee Why	2(2)
Pittwater A	2	Wakehurst	1
Avalon	1	Wakehurst	0
Manly Vale	1	Harbord	0
CC Strikers	5	Wakehurst	0
CC Strikers	2	St Augustine's	0
Forest Killarney	3	Manly Vale	1
CC Strikers A	1(3)	BTH Raiders	1(4)
Forest Killarney	1(3)	BTH Raiders	1(4)
St Augustine's B	1(2)	St Augustine's A	1(4)
Mosman	0	Narrabeen	1
Brookvale	1	Manly Vale	0
BTH Raiders	2	St Augustine's A	0
Mosman	1	Wakehurst	0
Wakehurst	3	CC Strikers	0
Wakehurst	0	St Augustine's	4
St Augustine's	1	Dee Why	0
CC Strikers	0	Manly Allambie	1
St Augustine's	0	Dee Why	1
CC Strikers	5	Curl Curl	1
Brookvale	0	CC Strikers B	1
Manly Vale	4	Seaforth	2

Competition Trophy Winners

Senior Men

Age/Div	Champions	KO Winners
PL	Pittwater	Narrabeen
PL/R	CC Strikers	CC Strikers
AL1	Forest Killarney	Forest Killarney
AL1/R	St Augustine's	Forest Killarney
AL2	Pittwater	Brookvale
AL3	Seaforth	Mosman A
AL4	St Augustine's	St Augustine's
AL5	Mosman	Manly Vale B
AL6	Mosman A	Mosman A
AL7	Curl Curl A	Beacon Hill
O35/1A	Pittwater A	Pittwater A
O35/1B	Dee Why B	Dee Why A
O35/3	Pittwater	Seaforth A
035/4	Brookvale	Curl Curl A
O35A	Manly Allambie	Manly Allambie
O35B	Curl Curl	Curl Curl
045/1	Mosman A	Mosman A
O45/2A	Brookvale	Brookvale
O45/2B	ВТН	Mosman
O45/3A	Avalon	Beacon Hill
O45/3B	Seaforth	Manly Allambie
O45/4	BTH A	ВТН В

KO Home Team	Score	KO Away Team	Score
Pittwater	1(3)	Narrabeen	1(4)
CC Strikers	1(3)	Mosman	1(1)
Forest Killarney	2	Wakehurst	0
Forest Killarney	1	Wakehurst	0
Manly Vale	2(3)	Brookvale	2(4)
Manly Vale	0	Mosman A	2
St Augustine's	4	Curl Curl A	1
Manly Vale A	2	Manly Vale B	4
Mosman A	3	Wakehurst	2
Dee Why	1(3)	Beacon Hill	1(4)
Pittwater A	4	Mosman	0
Dee Why B	3	Dee Why A	4
Pittwater	1	Seaforth A	4
Brookvale	0(4)	Curl Curl A	0(5)
Manly Allambie	3	Mosman A	2
Curl Curl	4	Forest Killarney C	1
Manly Allambie	0	Mosman A	3
Brookvale	2	Pittwater	0
Harbord	0(5)	Mosman	0(6)
Beacon Hill	1(4)	Wakehurst	1(3)
Seaforth	2(3)	Manly Allambie	2(4)
ВТН А	0	втн в	2

Competition Trophy Winners

Junior Girls & Senior Women

Age/Div	Champions	KO Winners	KO Home Team	Score	KO Away Team	Score
W12-1	Curl Curl	Brookvale	CC Strikers	0	Brookvale	1
W12-2	Forest Killarney	Forest Killarney	Forest Killarney	0(2)	Manly Vale B	0(1)
W12-3	Harbord	Harbord	Narrabeen	0	Harbord	2
W12-4	Forest Killarney	Beacon Hill	Forest Killarney	1	Beacon Hill	2
W13-1	ВТН	втн	втн	1(3)	Seaforth	1(0)
W13-2A	Pittwater A	Pittwater A	Pittwater A	1	Manly Allambie	0
W13-2B	Beacon Hill	Harbord	Harbord	1(7)	CC Strikers A	1(6)
W13-3A	Seaforth B	Curl Curl	Seaforth B	0	Curl Curl	1
W13-3B	CC Strikers	Forest Killarney	CC Strikers	0	Forest Killarney	2
W14-1	CC Strikers A	CC Strikers A	Wakehurst	0	CC Strikers A	1
W14-2	Pittwater	Pittwater	Pittwater	0(6)	Curl Curl A	0(5)
W14-3	Brookvale	Harbord	Brookvale	1(2)	Harbord	1(4)
W15-1	Wakehurst	Seaforth A	Wakehurst	0	Seaforth A	1
W15-2	CC Strikers	Harbord	Harbord	4	Wakehurst	0
W16-1	Pittwater	Pittwater	Pittwater	2	Seaforth	0
W16-2A	Curl Curl	Narrabeen	Narrabeen	1	Manly Vale	0
W16-2B	Wakehurst	Forest Killarney	Brookvale B	1	Forest Killarney	2
W18-1	Manly Vale	Wakehurst	Forest Killarney	0	Wakehurst	2
W18-2	Curl Curl	Curl Curl	Curl Curl	3	ВТН	0
WPL	Seaforth	Manly Vale	Wakehurst	0	Manly Vale	3
WPLR	Manly Vale	Seaforth	Manly Vale	1(5)	Seaforth	1(6)
WAL1	Brookvale	Brookvale	Brookvale	2	Mosman	1
WAL2	Pittwater	Mosman	Pittwater	1	Mosman	4
WAL3	Manly Vale	Manly Vale	Manly Vale	5	втн	0
WAL4	Manly Allambie	Manly Allambie	Manly Allambie	5	Narrabeen	2
WO40-1	Forest Killarney	Wakehurst	Forest Killarney	1	Wakehurst	2
WO40-2	Curl Curl	Curl Curl	Forest Killarney	0	Curl Curl	2
WO40-3	Wakehurst	CC Strikers	Wakehurst	0	CC Strikers	2

MWFA Challenge Cup

Men's	Home Club Name	Score		Score	Away Club Name
Round 1	Dee Why FC	1	٧	2	CC Strikers FC
	Harbord FC	2	٧	1	Seaforth FC
	Saint Augustine's FC	1	٧	3	Pittwater RSL FC
	BTH Raiders SC	0	٧	4	Brookvale FC
	Manly Allambie United FC	0	V	5	Beacon Hill FC
	Mosman FC	9	٧	1	Avalon SC
	Forest Killarney FC	2	٧	0	Wakehurst FC
	Narrabeen FC	4	٧	1	Manly Vale FC
Round 2	CC Strikers FC	4	٧	1	Harbord FC
	Pittwater RSL FC	5	٧	0	Brookvale FC
	Beacon Hill FC	0	٧	3	Mosman FC
	Forest Killarney FC	0	٧	2	Narrabeen FC
Semi-Final	CC Strikers FC	1	٧	3	Pittwater RSL FC
	Mosman FC	2	٧	4	Narrabeen FC
Final	Pittwater RSL FC	2	٧	0	Narrabeen FC

Women's	Home Club Name	Score		Score	Away Club Name
Round 1	Manly Vale FC	5	v 6		Curl Curl FC
	Beacon Hill FC	2	V	4	Wakehurst FC
	Seaforth FC	1	V	0	Brookvale FC
	Manly Allambie United FC	2	V	1	Pittwater RSL FC
Semi-Final	Curl Curl FC	0	V	1	Wakehurst FC
	Seaforth FC	5	V	0	Manly Allambie United FC
Final	Wakehurst FC	3	V	4	Seaforth FC

FNSW State, Robertson and Cullinan Cups

The State, Robertson (U21) and Bill Cullinan (All Age Men) Cup Knockout Tournaments are conducted by Football NSW Community Football for Association based Men's and Women's Teams and Country Association representative or Club teams. This tournament attracts over 500 entries each season and is an opportunity for teams from all areas of Football NSW to compete against teams from outside their own Association. The table below shows MWFA past winners.

Unfortunately, all competitions were cancelled for 2021 due to COVID-19 & 2022 due to Wet Weather

MWFA Winners

Year	Club	Division	Year	Club	Division
1977	Seaforth YC	U21	2016	Wakehurst FC	U18
1991	Wakehurst FC	U16	2017	Narrabeen FC	AAM
1997	Wakehurst FC	U18	2018	CC Strikers FC	U16
1998	St Augustine	U21	2019	Pittwater RSL FC	W12
2001	Seasiders	AAW	2019	Pittwater RSL FC	W16
2002	Pittwater RSL SC	U21	2019	Forest Killarney FC	U18
2002	Seasiders SC	AAW	2019	Avalon Soccer FC	W18
2003	Seasiders SC	AAW	2020	*N/A	
2006	Beacon Hill FC	WU14	2021	*N/A	
2007	Wakehurst FC	WU12	2022	*N/A	
2008	Brookvale FC	AAW	2023	Forest Killarney FC	U15
2009	Wakehurst FC	U14	2023	ВТН	U13
2010	Brookvale FC	U16	2023	Seaforth FC	AAW
2011	Brookvale FC	AAM	2023	Pittwater RSL FC	W16
2012	Seaforth FC	WU18	2023	BTH Raiders SC	W13
2012	Beacon Hill FC	AAW			
2013	Seaforth FC	WU18			
2013	Wakehurst FC	U18			

Knockout Tournaments were held in the following age groups:

- Frank Broughton Cup for U12 Boys
- U13, U14, U15, U16, U17 Boys
- U18 Men
- Robertson Cup for U21 Men
- Bill Cullinan Cup for AA Men
- O35 & O45 Men

- Cheryl Salisbury Cup for WU12
- U13, U14, U16 Girls
- U18, AA Women's
- O30 Women's

FNSW State, Robertson and Cullinan Cups 2023 Results

	13 Boys						
DATE	Round	Home Team	Score		Score	Away Team	
		CC Strikers FC	1	٧	4	Winston Hills Bears FC	
7th May	1	Narrabeen FC	1	٧	0	Sans Souci FC	
		Lourdes FC	0	٧	8	BTH Raiders	
		BTH Raiders	5	V	1	Dunbar Rovers FC	
21st May	2	Northbridge FC	2	V	1	Dee Why FC	
		Narrabeen FC	3	٧	1	Sylvania Heights FC	
4th June	3	Mount Colah FC	1	V	2	BTH Raiders	
40170116	3	Epping FC	1	V	2	Narrabeen FC	
18th June	4	BTH Raiders SC	5	V	1	Banksia Tigers	
Touriume	4	Lindfield FC	0	V	3	Narrabeen FC	
2nd July	Semi-Final	BTH Raiders SC	3	٧	0	Sporting Rovers	
Zilu July	Sciiii-Filial	Narrabeen FC	0	V	2	Kellyville Kolts SC	
16th July	Final	BTH Raiders SC	4	٧	2	Kellyville Kolts SC	

		14 Bo	ys			
DATE	Round	Home Team	Score		Score	Away Team
		Quakers Hill SC	0	٧	5	Saint Augustine's FC
7th May	1	CC Strikers FC	5	٧	0	Milperra Lions FC
7 til May	l	Forest Killarney FC	0	٧	2	Eschol Park FC
		Kissing Point FC	0	٧	1	Dee Why FC
		Dee Why FC	0 (3)	V	0 (4)	South Coast United
21st May	2	Saint Augustine's FC	7	٧	0	Oran Park Rovers FC
Zistinay	2	CC Strikers FC	8	٧	0	Easts FC
		Gymea United	5	٧	4	Wakehurst FC
4th June	3	Kellyville Kolts SC	3	٧	0	Saint Augustine's FC
40170116	S	CC Strikers	4	٧	0	Shellharbour JFC
18th June	4	CC Strikers FC	2	٧	0	Harrington United FC
2nd July	Semi-Final	CC Strikers FC	1	٧	2	Balgownie JFC

		15 Bc	oys .			
DATE	Round	Home Team	Score		Score	Away Team
		BTH Raiders	1	٧	2	Lane Cove West FC
	,	Lilli Pilli FC	2	٧	3	Wakehurst FC
		Gymea United	1	٧	2	Narrabeen FC
7th Mov	1	Rouse Hill Rams SC	4	٧	3	CC Strikers FC A
7th May	1	St Marys FC	0	٧	3	Forest Killarney FC
	·	Castle Hill United FC	2	٧	3	Saint Augustine's FC
		Bangor Brumbies	1 (5)	٧	1 (4)	CC Strikers FC B
		Curl Curl FC	2	٧	1	Castle Hill Rockets FC
		Saint Augustine's FC	3	V	0	Hornsby Heights FC
		Curl Curl FC	0	٧	2	St Ives FC
21st May	2	Wakehurst FC	0	٧	1	Shellharbour JFC
		Hills Knights FC	3	٧	0	Narrabeen FC
		Forest Killarney FC	7	٧	2	Sylvania Heights FC
4th June	3	Northbridge FC	3 (3)	V	3 (5)	Saint Augustine's FC
40170110		Kemps Creek United	0	V	7	Forest Killarney FC
			, ,			
 18th June	4	Banksia Tigers FC	1	٧	0	Saint Augustine's FC
1301130110		Forest Rangers FC	0	V	3	Forest Killarney FC
2nd July	Semi-Final	Georges River FC	0	V	2	Forest Killarney FC
					1 .	
16th July	Final	Forest Killarney FC	3	V	1	Banksia Tigers FC

			16 Boy	s		
DATE	Round	Home Team	Score		Score	Away Team
	1	Curl Curl FC	1	٧	2	Mounties Juniors
7th May		CC Strikers FC	3	٧	0	Connells Point Rovers FC
		Maroubra United	0	٧	4	Manly Allambie United FC
		Cronulla Seagulls	0	٧	2	Wakehurst FC
21st May	2	Saint Augustine's FC	8	٧	1	Colo Soccer FC
ZISUMAY		Figtree FC	2	٧	3	CC Strikers FC
		Rouse Hill Rams SC	3	٧	1	Manly Allambie United FC
		Saint Augustine's FC	0	٧	2	Enfield FC
4th June	3	Terrigal United FC	1	٧	2	CC Strikers FC
		Camden Tigers FC	0	٧	5	Wakehurst FC
18th June	4	Enfield FC	3	٧	0	Wakehurst FC
Tourjuile	4	CC Strikers	0	٧	3	West Pymble FC

		18 Boy	s			
DATE	Round	Home Team	Score		Score	Away Team
		Forest Killarney FC	1	٧	4	Auburn District FC
21st May	2	Lindfield FC	2	٧	5	CC Strikers FC
		Connells Point Rovers FC	2	٧	4	Wakehurst FC
		Northbridge FC	3 (4)	٧	3 (5)	Wakehurst FC
4th June	3	Cronulla Seagulls FC	3	٧	0	Seaforth FC
4til Julie	3	Greenacre Eagles FC	1	٧	4	Narrabeen FC
		Banksia Tigers FC	0	٧	1	CC Strikers FC
		Burwood FC	2	٧	1	Wakehurst FC A
18th June	4	Rouse Hill Rams SC	2	٧	5	Narrabeen FC
		CC Strikers FC	1	٧	2	Kirrawee Kangaroos FC
2nd July	Semi-Final	Burwood FC	3	٧	2	Narrabeen FC

	21 Boys						
DATE	Round	Home Team	Score		Score	Away Team	
		Eschol Park FC	2	٧	3	Curl Curl FC	
21st May	2	AC United FC	1	٧	2	CC Strikers A	
2 ISC May	_	Kemps Creek United	0	٧	4	Brookvale FC	
		Grays Point SC	4	٧	0	Harbord FC	
		Narellan Rangers SC	3	٧	1	CC Strikers A	
4th June	3	Curl Curl FC	1	>	0	Lilli Pilli FC	
		Greenacre Eagles	1	٧	3	Brookvale FC	
18th June	4	Glenwood Redbacks FC	3	٧	0	Curl Curl FC	
Toursuite	4	Brookvale FC	2	٧	0	Harrington United	
2nd July	Semi-Final	Cronulla Seagulls FC	2 (5)	٧	2 (3)	Brookvale FC	

	O35						
DATE	Round	Home Team	Score		Score	Away Team	
4th June	3	Lindfield FC	0	vs	2	Wakehurst FC A	
18th June	4	Wakehurst FC A	3	VS	1	Northbridge FC	
2nd July	Semi-Final	Como Jannali SC	3	vs	1	Wakehurst FC A	

		13 (Girls			
DATE	Round	Home Team	Score		Score	Away Team
21st May	2	Bexley North FC	2	٧	3	Seaforth FC
		Bass Hill Rangers	3	>	0	CC Strikers FC
		Seaforth FC	7	>	1	Camden Tigers FC
4th June	3	Easts FC	1	٧	3	Pittwater RSL FC
	·	Panania Diggers SC	0	٧	4	Curl Curl FC
		BTH Raiders SC	5	٧	0	Castle Hill Rockets FC
		Curl Curl FC	3	>	0	Engadine Eagles FC
18th June	4	BTH Raiders SC	4	٧	0	Turramurra/Kissing Point
Totti Julie	4	Seaforth FC	7	٧	0	Pagewood Botany FC
		Bass Hill Rangers FC	0	٧	1	Pittwater RSL FC
2nd July	Semi-Final	BTH Raiders SC	2	>	0	Curl Curl FC
Zilu July	Jenn-Finat	Seaforth FC	1 (3)	>	1 (4)	Pittwater
16th July	Final	Pittwater RSL FC	0	٧	1	BTH Raiders SC

		14 Girls				
DATE	Round	Home Team	Score		Score	Away Team
4th June	3	Connells Point Rovers FC	1	٧	9	CC Strikers FC A
4th June	3	Lindfield FC	5	٧	0	Avalon SC
18th June	4	Easts FC	2	٧	3	CC Strikers FC
2nd July	Semi-Final	Lilli Pilli FC	3 (4)	٧	3 (5)	CC Strikers A
16th July	Final	CC Strikers FC	0	٧	1	Lindfield FC

		16 Gir	rls			
DATE	Round	Home Team	Score		Score	Away Team
		Curl Curl FC	5	٧	0	Kellyville Kolts SC
21 of Mov	2	Avalon SC	1	٧	0	Maroubra United
21st May	2	Bonnet Bay FC	0	٧	9	Pittwater RSL FC A
		Pittwater RSL FC B	1	٧	13	Northbridge FC
4th June	3	Pittwater RSL FC A	6	٧	0	Castle Hill United FC
40170116	3	Lindfield FC A	5	٧	1	Curl Curl FC
		Roselea FC	1	٧	0	Avalon SC
18th June	4	Hornsby Heights FC	0	٧	3	Pittwater RSL FC A
2nd July	Semi-Final	Lindfield FC	0	>	1	Pittwater RSL FC A
16th July	Final	Northbridge FC	1	٧	2	Pittwater RSL FC A

		18 Gir	rls			
DATE	Round	Home Team	Score		Score	Away Team
21 ot Mov	2	Manly Vale FC	7	٧	0	West Pymble FC
21st May	2	Kanwal FC	0	٧	16	Forest Killarney FC
		Hornsby Heights FC	0	٧	2	Narrabeen FC
4th June	3	Prospect United SC	1	٧	8	Forest Killarney FC
		Lilli Pilli FC	1	٧	6	Manly Vale FC
		Rouse Hill Rams SC	3	V	0	Narrabeen FC
18th June	4	Forest Killarney FC	3	٧	2	Marton FC
		Roselea FC	0	٧	2	Manly Vale FC
Ond July	Semi-Final	Rouse Hill Rams SC	1	٧	2	Manly Vale FC
2nd July		Shellharbour JFC	4	٧	0	Forest Killarney FC
16th July	Final	Shellharbour JFC	3	٧	0	Manly Vale FC

		AA	W			
DATE	Round	Home Team	Score		Score	Away Team
		Tahmoor SC	0	٧	3	Manly Vale FC
		Lokomotiv Cove FC	2	٧	1	Curl Curl FC
	_	Dunbar Rovers FC	7	٧	2	Manly Allambie United FC
7th May	1	Pittwater RSL FC	3	٧	1	Sydney University SFC
		Coogee United FC	2	٧	0	Brookvale FC
		Waverly Old Boys FC	2	٧	4	Wakehurst FC
		Pittwater RSL FC	4	V	0	Leichhardt Saints FC
		Beacon Hill FC	9	٧	2	Lokomotiv Cove FC
21st May	2	Liverpool Olympic FC	0	٧	3	Seaforth FC
		Miranda Magpies FC	2	٧	1	Wakehurst FC
		Manly Vale FC	3	٧	0	Randwick City FC
		Lindfield FC	1	V	2	Beacon Hill FC
4th June	3	Harrington United FC	0	٧	5	Pittwater RSL FC
40170116	3	UTS FC	0	٧	1	Manly Vale FC
		Seaforth FC	2	٧	1	Gymea United FC
			ı		1	
		Northbridge FC	2	V	1	Pittwater RSL FC
18th June	4	Dunbar Rovers FC	1	V	6	Beacon Hill FC
		Seaforth FC	2 (5)	٧	2 (4)	Manly Vale FC
		Conforming FO				Thims::LIFO
2nd July	Semi-Final	Seaforth FC	3	V	0	Thirroul JFC
		Beacon Hill FC	2	V	0	Northbridge FC
16th July	Final	Beacon Hill FC	0	٧	1	Seaforth FC

FNSW Champion of Champions Participants

Since 1971 the Champion of Champions tournament has been conducted by Football NSW Community Football and is the pinnacle of Association based competition from all over the State.

Champion teams from every FNSW Association (Metropolitan & Country) play against each other in a knockout competition to decide the ultimate Champion in each age group.

Unfortunately, all competitions were cancelled for 2021 due to COVID-19

Club	Age Group
Belrose-Terry Hills Raiders FC	U13
CC Strikers FC	U14
Forest Killarney FC	U15
St Augustines A FC	U16
Forest Killarney FC	U17
Wakehurst A FC	U18
Brookvale FC	U21
Pittwater A RSL FC	O35
Mosman A FC	O45
Pittwater RSL FC	AAM
Belrose-Terry Hills Raiders FC	W13
CC Strikers FC	W14
Wakehurst FC	W15
Pittwater RSL FC	W16
Manly Vale FC	W18
Forest Killarney FC	W30
Seaforth FC	AAW



FNSW Champion of Champions Winners

Year	Club	Division	Year	Club	Division
1971	Seaforth YC	U21	2010	Brookvale FC	U16
1975	Wakehurst FC	U18	2010	Wakehurst FC	W16
1976	Seaforth YC	U21	2010	Brookvale FC	O35 Men
1977	Seaforth YC	U18	2011	Pittwater FC	All Age Men
1979	Narrabeen FC	U18	2011	Manly Vale FC	All Age Women
1980	Terrey Hills	U21	2011	Seaforth FC	W16
1980	Avalon Soccer Utd	All Age Men	2012	Manly Vale FC	All Age Women
1981	Curl Curl FC	U18	2012	Pittwater RSL FC	All Age Men
1983	Killarney SC	U21	2013	Avalon Soccer	WU16
1985	Seaforth YC	All Age Men	2013	Seaforth FC	WU18
1989	Brookvale	All Age Men	2013	Wakehurst FC	U18
1990	Wakehurst FC	U15	2014	Wakehurst FC	O35 Men
1990	Brookvale FC	All Age Men	2014	Brookvale FC	WU14
1992	Seasiders	All Age Men	2014	Avalon Soccer	WU16
1994	Seasiders	All Age Women	2014	Wakehurst FC	WU18
1995	CC Strikers FC	U12	2015	Wakehurst FC	U18
1995	Brookvale	All Age Men	2016	Forest Killarney FC	U13
1997	Pittwater RSL	U14	2016	Wakehurst FC	U18
1997	Seasiders	All Age Women	2016	Narrabeen FC	All Age Men
1997	Wakehurst FC	All Age Men	2017	Forest Killarney FC	U12
1998	Brookvale FC	All Age Men	2017	Forest Killarney FC	U14
1998	Seasiders	All Age Women	2018	Avalon Soccer Club	W16
2000	Seasiders	All Age Women	2019	Dee Why FC	U12
2001	Seasiders	All Age Women	2019	Belrose Terrey Hills	W15
2001	Pittwater RSL FC	All Age Men	2019	Pittwater RSL FC	O30 Women
2002	Seasiders	All Age Women	2019	Brookvale FC	All Age Men
2002	Brookvale SC	All Age Men	2020	N/A	
2003	Brookvale SC	All Age Men	2021	N/A	
2004	Seaforth FC	W12	2022	Pittwater RSL FC	W15
2005	Wakehurst FC	W12	2022	Seaforth FC	All Age Women
2005	Beacon Hill FC	W14	2023	CC Strikers FC	W14
2005	Beacon Hill FC	W16	2023	Wakehurst FC	W15
2006	Brookvale FC	All Age Women	2023	Brookvale FC	U21
2007	Avalon Soccer	W18	2023	Seaforth FC	All Age Women
2007	Beacon Hill FC	W16	2023	Pittwater RSL FC	All Age Men
2009	Wakehurst FC	U14	2023	Forest Killarney FC	O30 Women
2010	Forest Killarney FC	U11			

FNSW Champion of Champions Results 2023

13 Boys									
DATE	Round	Home Team	Score		Score	Away Team			
24th September	2	BTH Raiders SC	4	٧	0	Northbridge FC			
8th October	3	Ryde Panthers FC	0	٧	4	BTH Raiders SC			
15th October	Semi-Final	Earlwood Wanderers FC	0	٧	3	BTH Raiders SC			
22nd October	Grand Final	BTH Raiders SC	4	V	5	Horsley Park United			
14 Boys									
DATE	Round	Home Team	Score		Score	Away Team			
24th September	2	Maroubra United	2	٧	3	CC Strikers			
8th October	3	CC Strikers FC	1	٧	3	Eschol Park FC			
		15 Boys							
DATE	Round	Home Team	Score		Score	Away Team			
24th September	2	Forest Killarney FC	3	٧	1	Lindfield FC			
8th October	3	Maccabi Hakoah Juniors	0	>	3	Forest Killarney FC			
15th October	Semi-Final	Greenacre Eagles FC	0	>	3	Forest Killarney FC			
22nd October	Grand Final	Forest Killarney FC	1	٧	2	Banksia Tigers FC			
		16 Boys							
DATE	Round	Home Team	Score		Score	Away Team			
24th September	2	Saint Augustine's FC	3	٧	0	North Sydney United			
8th October	3	Maccabi Hakoah Juniors	0	٧	6	Saint Augustine's FC			
15th October 2023	Semi-Final	Enfield FC	2	٧	1	Saint Augustine's FC			
		17 Boys							
DATE	Round	Home Team	Score		Score	Away Team			
24th September	2	Pagewood Botany FC	1	٧	4	Forest Killarney FC			
8th October	3	AC United FC	1	٧	0	Forest Killarney FC			
		18 Boys							
DATE	Round	Home Team	Score		Score	Away Team			
24th September	2	Waverley Old Boys FC	4	٧	5	Wakehurst FC			
8th October	3	Wakehurst FC	2	٧	0	Banksia Tigers FC			
15th October	Semi-Final	Wakehurst FC	5	٧	1	Berkeley Vale SC			
22nd October	Grand Final	Cronulla Seagulls FC	1	٧	0	Wakehurst FC			
		All Age Men's							
DATE	Round	Home Team	Score		Score	Away Team			
24th September	2	Auburn District FC	1	٧	4	Pittwater RSL FC			
8th October	3	Fairfield Bulls FC	0	٧	2	Pittwater RSL FC			
15th October	Semi-Final	Pittwater RSL FC	3	٧	0	Glebe Gorillas FC			
22nd October	Grand Final	West Pennant Hills	2	v	5	Pittwater RSL FC			
		Cherrybrook FC							
DATE	Dound	O35 Men's	Coore		Soere	Away Taam			
	Round	Home Team Dunbar Rovers FC	Score	\ .	Score	Away Team Pittwater RSL FC			
24th September	2	O45 Men's	2	V	1	Pittwater KSL FC			
DATE	Round	Home Team	Score		Score	Away Team			
24th September	2	Mascot Kings FC	0	V	2	Mosman FC			
8th October	3	Epping FC	1	V	7	Mosman FC			
15th October	Semi-Final	Cronulla Seagulls FC	2	V	1	Mosman FC			
13th October	Semi-Final	Cionulla Seagulis PC			_ '	PIUSIIIdii FC			

		13 Girls				
DATE	Round	Home Team	Score		Score	Away Team
24th September	2	Easts FC	1	٧	4	BTH Raiders SC
8th October	3	BTH Raiders SC	3	٧	0	Camden Tigers FC
15th October	Semi-Final	BTH Raiders SC	1 (3)	٧	1 (4)	Kellyville United
		14 Girls	•			
DATE	Round	Home Team	Score		Score	Away Team
24th September	2	Easts FC	0	٧	2	CC Strikers FC
8th October	3	CC Strikers FC	2	٧	1	Lindfield FC
15th October	Semi-Final	Lilli Pilli FC	1	٧	2	CC Strikers FC
22nd October	Grand Final	CC Strikers FC	4	٧	1	East Gosford FC
		15 Girls				
DATE	Round	Home Team	Score		Score	Away Team
24th September	2	Easts FC	2	>	3	Wakehurst FC
8th October	3	Wakehurst FC	3	>	0	Lugarno FC
15th October	Semi-Final	Wakehurst FC	5	>	1	Harrington United FC
22nd October	Grand Final	Lilli Pilli FC	0	>	4	Wakehurst FC
		16 Girls				
DATE	Round	Home Team	Score		Score	Away Team
24th September	2	Maroubra United	0	٧	6	Pittwater RSL FC
8th October	3	Pittwater RSL FC	3	٧	0	Banksia Tigers FC
15th October	Semi-Final	Pittwater RSL FC	4	>	1	Kincumber FC
22nd October	Grand Final	Lindfield FC	2	>	0	Pittwater RSL FC
		18 Girls				
DATE	Round	Home Team	Score		Score	Away Team
24th September	2	Queens Park FC	0	٧	9	Manly Vale FC
8th October	3	Hornsby Heights FC	0	٧	3	Manly Vale FC
15th October	Semi-Final	Marton FC	0	٧	3	Manly Vale FC
22nd October	Grand Final	Manly Vale FC	0	٧	3	Shellharbour JFC
		All Age Women's				
DATE	Round	Home Team	Score		Score	Away Team
24th September	2	Connells Point Rovers FC	1	٧	3	Seaforth FC
8th October	3	Terrigal United FC	0	٧	1	Seaforth FC
15th October	Semi-Final	Seaforth FC	3	٧	1	Woonona Sharks JFC
22nd October	Grand Final	Jamisontown Giants FC	1	٧	3	Seaforth FC
		O30 Women's				
DATE	Round	Home Team	Score		Score	Away Team
24th September	2	Coogee United FC	0	٧	2	Forest Killarney FC
8th October	3	Rydalmere FC	0	٧	3	Forest Killarney FC
15th October	Semi-Final	Forest Killarney FC	3	٧	0	Thirroul JFC
22nd October	Grand Final	Epping FC	2	>	8	Forest Killarney FC

NFSA-MWFA Champions Cup

NSFA and MWFA have introduced the NSFA/MWFA Champion Cup. Champion teams play against each other in a competition to decide the Champion Association in each age group for men and women.

Year	Association Winner Mixed Competition	Association Winner Women Competition
2020	MWFA	MWFA
2021	Not Played Due to COVID 19	Not Played Due to COVID 19
2022	MWFA	MWFA
2023	MWFA	MWFA

Competition	Home Team	Score		Score	Away Team
12 Girls	Curl Curl	0	٧	7	Lindfield
13 Girls	BTH Raiders	1	V	0	North Sydney United
14 Girls	CC Strikers	1	٧	1	Northbridge
15 Girls	Wakehurst	2	٧	0	Lindfield
16 Girls	Pittwater	1	٧	2	Lindfield
18 Girls	Manly Vale	1	٧	2	Hornsby Heights
O30 Women	Forest Killarney	9	٧	1	Kissing Point
All Age Women	Seaforth	5	٧	1	Lindfield
12 Boys	North Sydney United	2	٧	1	Manly Vale
13 Boys	Northbridge	0	V	2	BTH Raiders
14 Boys	Lindfield	0	٧	2	CC Strikers
15 Boys	Lindfield	1	٧	3	Forest Killarney
16 Boys	North Sydney United	1	٧	4	St Augustine's A
18 Mens	Lindfield	2	٧	4	Wakehurst A
21 Mens	North Sydney United	3	٧	1	Brookvale
O35 Mens	Lindfield	3	٧	3	Pittwater RSL A
O45 Mens	North Sydney United	2	٧	1	Mosman A
All Age Mens	Willoughby Dalleys	0	V	2	Pittwater RSL

Select MUFC - NFSA - MWFA

Each year both MWFA and NSFA assemble a select team (a women's and a men's) to compete against each other during the preseason. MWFA will invite a coach, usually the coach of the year from the previous season to select a squad of 18 players representing all 17 clubs. MWFA Select teams then play MUFC.

Men's

Year	MWFA		MUFC
2014	2	V	6
2015	0	V	2
2016	1	V	6
2017	1	V	2
2018	0	V	2
2019	1	V	1
2020	1	V	6
2021	2	V	4
2022	2 (7)	٧	2 (6)
2023	0	V	5
Year	MWFA		NSFA
2019	0 (5)	٧	0 (3)
2020	3	V	0
2021	2	V	1
2022	3	V	2
2023	2 (4)	V	2 (2)

Women's

Year	MWFA		MUFC					
2019	0	٧	5					
2020	1	٧	4					
2021	6	٧	0					
2022	N	Not Played						
2023	N	ot Playe	ed					
Year	MWFA		NSFA					
2018	4	٧	1					
2019	3	٧	0					
2020	0	٧	1					
2021	0 (3)	٧	0 (5)					
2022	4	٧	1					
2023	1	V	0					

MWFA Women's World Cup Tournament Report

In 2023, Australia and New Zealand hosted the Women's World Cup tournament between July 20th – August 20th, 2023, across 10 different cities with a record-high of 64 matches played. To celebrate this event, the MWFA ran our own Women's World Cup at Cromer Park.

The MWFA invited our 16 clubs with women's programs to enter a team in both the U8 & U11 age groups for a series of games, run just like the World Cup.

Tournament Details:

Games were all played on Cromer Park 1 on the same days that the Matildas and the Ferns competed. The Far Post was open all competition nights, showing all games on the big screen for players to enjoy. Each team were drawn as a country at the MWFA Women's World Cup draw night hosted at The Far Post. All players received medallions for participation in the tournament, all semi-finalist received a voucher for a meal at the Far Post and the winners of each age group received official FIFA Women's world cup scarfs.

The MWFA were grateful to receive grants from the FNSW Legacy Fund in partnership with the Office of Sport as well as the Northern Beaches Council. This amount totalling \$10,500.

Coach and Referee Development:

The aim of this event was to boost the interest of football amongst young females in the Manly Warringah area and create an unforgettable experience for all participants while also increasing referee and coach numbers amongst young women. This tournament was a great opportunity for young females to learn a new skill and try a new aspect of the game they love.

Coach Development Manager, Eugene offered a two-day coaching education program for players interested in coaching a 'World Cup team'. This was offered to players who are passionate about acquiring new coaching skills in a non-competitive environment.

The grant funding was used to put the twelve females listed below, through the MWFRA Referee course, each of them refereeing at the tournament and regular season matches (total regular season matches listed beside their name). All have been a great addition to the membership of the MWFRA and their goal to have all games covered during the regular season in 2023. MWFA hope all referees continue their journey in 2024 and beyond.

- Sinead Fisher (7)
- Jessica Preston (5)
- Amelia Turnbull (23)
- Tahnee Knieling (10)
- Peregring Keenlyside (32)
- Ruby Blades (41)
- Amirah Sergas (32)
- Liberty Blundell (17)
- Madeleine Tool (8)
- Grace Mclean (25)
- Bianca Walton (12)
- Alyssha Armitage (15)





MWFA Women's World Cup Tournament Competition Results

Round 1 - 19th July 2023								
Age Group	League	Home Team	Score		Score	Away Team		
W-8	Group A	New Zealand	2	٧	0	Norway		
W-11	Group B	Australia	0	٧	1	Republic of Ireland		
W-8	Group C	Spain	3	٧	0	Costa Rica		
W-11	Group D	Denmark	0	٧	3	China		
W-8	Group E	USA	1	٧	2	Vietnam		
W-11	Group F	France	5	٧	0	Jamaica		
W-8	Group G	Sweden	1	٧	0	South Africa		
W-11	Group H	Germany	5	٧	0	Morocco		
		Round 2 - 25th J	uly 2023					
Age Group	League	Home Team	Score		Score	Away Team		
W-11	Group H	Korea Republic	1	٧	1	Morocco		
W-11	Group H	Germany	3	٧	2	Colombia		
W-11	Group D	England	3	٧	0	Haiti		
W-11	Group B	Nigeria	0	٧	2	Canada		
W-8	Group C	Zambia	0	٧	2	Japan		
W-8	Group A	New Zealand	6	٧	0	Philippines		
W-8	Group A	Switzerland	1	٧	3	Norway		
W-8	Group E	Netherlands	1	٧	3	Portugal		
W-11	Group F	Brazil	0	٧	6	Panama		
W-8	Group G	Italy	0	٧	2	Argentina		
		Round 3 - 27th J	uly 2023					
Age Group	League	Home Team	Score		Score	Away Team		
W-8	Group G	Argentina	1	٧	1	South Africa		
W-8	Group G	Sweden	0	٧	1	Italy		
W-11	Group B	Canada	2	V	0	Republic of Ireland		
W-11	Group B	Australia	1	٧	3	Nigeria		
W-11	Group H	Colombia	0	٧	2	Korea Republic		
W-8	Group C	Japan	0	٧	2	Costa Rica		
W-8	Group C	Spain	1	V	1	Zambia		
W-11	Group D	England	6	V	0	Denmark		
W-11	Group D	China	3	V	1	Haiti		
W-8	Group A	Philippines	2	V	1	Switzerland		

Round 4 - 31st July 2023									
Age Group	League	Home Team Score S		Score	Away Team				
W-8	Group A	Switzerland	0	٧	5	New Zealand			
W-8	Group A	Norway	2	٧	2	Philippines			
W-11	Group D	China	1	٧	2	England			
W-11	Group D	Haiti	1	٧	1	Denmark			
W-11	Group H	Korea Republic	0	٧	0	Germany			
W-11	Group F	France	7	٧	0	Brazil			
W-11	Group F	Panama	1	٧	0	Jamaica			
W-11	Group H	Morocco	2	٧	1	Colombia			
W-8	Group E	USA	0	٧	3	Netherlands			
W-8	Group E	Portugal	2	٧	1	Vietnam			
Round 5 - 7th August 2023									
Age Group	League	Home Team	Score		Score	Away Team			
W-8	Group C	Japan	0	٧	1	Spain			
W-8	Group C	Costa Rica	2	٧	1	Zambia			
W-11	Group F	Panama	0	٧	3	France			
W-8	Group E	Portugal	7	٧	0	USA			
W-8	Group E	Vietnam	2	٧	1	Netherlands			
W-8	Group G	Argentina	4	٧	1	Sweden			
W-8	Group G	South Africa	1	٧	2	Italy			
W-11	Group B	Canada	3	٧	0	Australia			
W-11	Group B	Republic of Ireland	1	٧	2	Nigeria			
W-11	Group F	Jamaica	3	٧	0	Brazil			
		Semi Finals - 11th A	ugust 202	23					
Age Group	League	Home Team	Score		Score	Away Team			
W-8	A vs E	New Zealand	2	٧	0	Portugal			
W-8	C vs G	Spain	1	٧	4	Argentina			
W-11	BvsF	Canada	2	٧	0	France			
W-11	D vs H	England	4	٧	0	Germany			
		Finals - 11th Aug	ust 2023						
Age Group	League	Home Team	Score		Score	Away Team			
W-8	A vs G	New Zealand	2	٧	1	Argentina			
W-11	B vs D	Canada	0	٧	0	England			

MWFA Women's World Cup Tournament Competition Tables

U8 Competition									
Group A	Club	Р	W	D	L	GF	GA	GD	Pts
New Zealand	Manly Vale B	3	3	0	0	13	0	13	15
Norway	Manly Vale A	3	1	1	1	5	5	0	7
Philippines	Harbord	3	1	1	1	4	9	-5	7
Switzerland	Beacon Hill A	3	0	0	3	2	10	-8	0
Group C	Club	Р	W	D	L	GF	GA	GD	Pts
Spain	Brookvale	3	2	1	0	5	1	4	12
Costa Rica	Avalon	3	2	0	1	4	4	0	10
Japan	CC Strikers C	3	1	0	2	2	3	-1	5
Zambia	Wakehurst	3	0	1	2	2	4	-2	2
Group E	Club	Р	W	D	L	GF	GA	GD	Pts
Portugal	Pittwater A	3	3	0	0	12	2	10	15
Vietnam	Manly Allambie	3	2	0	1	5	3	2	10
Netherlands	CC Strikers D	3	1	0	2	5	5	0	5
USA	Forest Killarney	3	0	0	3	1	12	-11	0
Group G	Club	Р	W	D	L	GF	GA	GD	Pts
Argentina	Pittwater B	3	2	1	0	7	2	5	12
Italy	CC Strikers A	3	2	0	1	3	3	0	10
Sweden	CC Strikers B	3	1	0	2	2	5	-3	5
South Africa	Beacon Hill B	3	0	1	2	2	4	-2	2

	U11 Competition									
Group B	Club	Р	W	D	L	GF	GA	GD	Pts	
Canada	CC Strikers	3	3	0	0	7	0	7	15	
Nigeria	Brookvale	3	2	0	1	5	4	1	10	
Republic of Ireland	BTH	3	1	0	2	2	4	-2	5	
Australia	Mosman	3	0	0	3	1	7	-6	0	
Group D	Club	MP	W	D	L	GF	GA	GD	Pts	
England	Harbord B	3	3	0	0	11	1	10	15	
China	Manly Allambie B	3	2	0	1	7	3	4	10	
Haiti	Avalon B	3	0	1	2	2	7	-5	2	
Denmark	Narrabeen	3	0	1	2	1	10	-9	2	
Group F	Club	Р	W	D	L	GF	GA	GD	Pts	
France	Dee Why	3	3	0	0	15	0	15	15	
Panama	Manly Vale	3	2	0	1	7	3	4	10	
Jamaica	Harbord A	3	1	0	2	3	6	-3	5	
Brazil	Manly Allambie A	3	0	0	3	0	15	-15	0	
Group H	Club	Р	W	D	L	GF	GA	GD	Pts	
Germany	Pittwater	3	2	1	0	8	2	6	12	
Korea Republic	Wakehurst	3	1	2	0	3	1	2	9	
Morocco	Avalon A	3	1	1	1	5	8	-3	7	
Colombia	Beacon Hill	3	0	0	3	4	8	-4	0	

Chairperson's Report

After 2 years of constant interference with Covid followed by a year of consistent rain, it was very pleasing to have a season free from any interruption. I am sure that we all enjoyed a season of sunshine and fun filled football games. It was certainly great to see thousands of smiling faces every weekend playing on fields across our vast association. From 7pm on Friday until 5pm on Sunday there was always a game somewhere that was worthwhile watching. It all culminated in 3 sensational finals days at our home of football, Cromer Park in August. The Grand Finals were all watched by large crowds. Seeing the excitement and enjoyment throughout all our clubs was worth all the work that was put into making them special days. The effort that the MWFA staff and volunteers from all clubs put into making these days special was huge. A massive thank you goes out to every one of you. The jobs ranged from set up to clean up, bbq duty or helping with the presentations. This is what community sport is all about.

We are fortunate that all 17 of our clubs have hard working and reliable committees who all worked tirelessly throughout the year to have all clubs running brilliantly. The efforts of those people made the jobs of the MWFA staff and our various committees so much easier.

I am of the honest opinion that our association has the best administration team in the state, and while we have had to rearrange our staff structure during the year, the new set up is a better model than the previous one. We should all be proud of our staff. I am sure we will all get the full benefit of the restructure next season, as they all know the full context of their individual roles.

I would like to thank the MWFRA for their effort in supplying match official to a large percentage of our games, a very big task indeed. Again, I ask you all to assist in any way you can to help stamp out abuse towards referees, or for that matter, abuse towards anyone.

The MWFA Grading Committee, Competitions Committee, Appeals Committee, Disciplinary Committee, Registrars and Coaching Development team have all performed exceptionally well throughout the season and should be all individually thanked on a job well done.

I would also like to thank my fellow MWFA Board members for the many hours that they devote to their numerous roles that help make this all happen. We have a very dedicated team that always go the extra mile to get the job done properly. The next major project being worked on is the building of new change rooms and canteen at Cromer field 1. Director Linda Ward started the ball rolling when she created a rough layout and design which we then presented to council and the momentum is growing. Hopefully it will get approved in the near future. If so, this would be the final piece of the Cromer Park jigsaw. It will be a magnificent centre for football on the beaches.

The Northern Beaches Council deserve a massive thank you for everything they do for football in our area and a special mention for bringing the big screen to Cromer Park for the Matildas game. It was a season highlight that many local people enjoyed and appreciated.

On the field we have had a great season with FNSW having us host the State Cup Finals at Cromer Park. We had 9 local teams in the finals with 5 of those teams winning. We were also asked to host the FNSW AYL Semi Finals, again we had 4 teams represented in the 5 games, with 3 of the teams going on to the Finals. Unfortunately, despite playing great football, we lost all 3 games.

Our close relationship with our football neighbours NSFA continues to grow and we enjoyed winning the Men's and Women's select games as well as the Champions Cup which we have now won both the male and female competitions for the third time in a row. Our Champion of Champions teams made an incredible 11 finals winning an amazing number of 6 titles. A great season both on and off the park showing the overall quality of our football community is at an extremely high level.

I hope you all have a great festive season with your loved ones and return refreshed and ready for an exciting season with anticipated growth in the women's game due to an incredible World Cup.



David Wilson Chairman - MWFA

CEO Report

2023 - Football does the talking!

How good was it to complete the 2023 season without any major disruptions after three years of COVID-19 and last year's rainstorms.

Football matches and the cut and thrust of games was the focus of the year and it was great to see 20,000 players get through the week-to-week season and take part in the Football NSW competitions.

On top of that, in the space of 12 months we won a record six Champion of Champions Competitions from 11 finalists, hosted the Football NSW State Cup Finals (and won 5 titles), hosted a Liberty W-League match, hosted a Pararoos International against the USA, watched 12 local players from MWFA Clubs and Manly United represent our National Teams and while the world's focus was on Australia for the Women's World Cup we hosted a successful Mini World Cup to help inspire local girls to drive a passion for football and a Live Site that saw 2,000 at Cromer Park for the Matildas' World Cup semi final against England.

It has been an incredibly busy, successful and satisfying season for all levels of our game on the Northern Beaches.

And we should all (players, coaches, families, clubs, volunteers and administrators) sit back and reflect on not just the last 12 months but the structure and environment we have in place on the Northern Beaches that allows this type of success at every level of our game.

At a time when the world is screaming ahead at 100 miles an hour and patience and humility is constantly tested, we should take a step back and admire and revel in what we have collectively built and what we collectively continue to drive and enjoy.

2023 saw us increase players numbers to 19,068 and as always, the key drivers to our structure and success are our volunteers across all 17 clubs and the MWFA. It is these volunteers (coaches, committee members, BBQ helpers, gear stewards, groundsmen, team referees, registrars and managers) that are the lifeblood of our game.

A lot of people put in a lot of effort to be able to coordinate the MWFA Clubs and competition and we could not do what we do and enjoy our weekend football matches without you.

I would like to thank the dedicated MWFA staff for their work in 2023. To Lee-Anne Sestanovich, Angela Crandell, Eugene Lawrenz, Alysha Rowe, Eric Subijano, Anthony Pavlidis and Sigrid Mulherin (MWFRA), thank you for your work throughout the year.

I'd also like to thank the MWFA Directors, David Wilson, Dave Anglicas, Rhonda Ferguson, Terry Gatward, Joseph Sorbara and Linda Ward for their support and hard work over the last 12 months. So much work goes into running the MWFA Competitions and you were all a huge help.

The MWFRA, led by Toby Williams, played a significant role in our season and continue to be an enormous stakeholder in our game and asset to the competitions. 2023 saw us all work together to collectively grow referee numbers through a few shared initiatives and that will continue into 2024.

No referees. No game. It's something we need to constantly remind ourselves of.

I would also like to extend a Thank You to the members of the various Committees that assist with the running of our competitions. The Competition Committee, Registration and Grading Committee (including our two Registrars Annette Burgoyne and Peter Auld), Disciplinary Committee and Appeals Committee all functioned well in 2023.

A big Thank You to anyone who attended The Far Post at Cromer Park as it continues to grow and long may it continue to be a hub for local football.

Profits from the Club's operations will again be split 50/50 between the MWFA and Manly United.

Grand Final Days were a huge success in 2023 with all three days full of memorable matches as we crowned the winners of all competitions across the men's, women's, girls and boys competitions.

The Women's Premier League Grand Final saw Manly Vale return to the top of the tree defeating Wakehurst 3-0 in the decider after both teams knocked off higher-placed sides in the semi finals. A special mention to Seaforth for taking out the Premiership.

The Men's Premier League Grand Final was an entertaining battle that eventually saw Narrabeen etch their names on the trophy after a dramatic 4-3 penalty shoot out win over Pittwater, who had previously taken out the Premiership.

Forest Killarney won promotion back to the Men's Premier League and took out the Men's AL1 Grand Final 2-0 over Wakehurst while Brookvale defeated Mosman 2-1 in the Women's AL1 decider.

Earlier in the year, Pittwater (men's) and Seaforth (women's) won the MWFA Challenge Cup Finals; both clubs taking out the Challenge Cup/Premiership double.

The season was capped off with the 2023 Football NSW Champion of Champions and it will go down as the most successful Champion of Champions tournament for any Association in NSW in the history of the competition.

MWFA teams took part in 11 of the 17 Champions of Champion Finals with the MWFA claiming 6 Title. Both achievements were Football NSW records and is a stunning illustration of the power of our competitions and the work of all 17 Clubs.

The success warrants individual accolades for our 2023 Champion of Champions.

Pittwater won the Men's All-Age defeating West Pennant Hills-Cherrybrook 5-2. The Pitts rolled their opposition early to lead 3-0 before finally prevailing 5-2 thanks to a double from Josh Yeates and goals to Riley Kilpatrick, John Walker and Odin Seoane Racano.

Seaforth claimed back-to-back titles in the Women's All-Age competition, defeating Jamisontown Giants 3-1 in a dominant display with goals coming through Michelle Le Roux, Hannah Griffiths and Kristina Reisinger.

The matches saw Chris Wood take out a unique double as he was Head Coach for both Men's and Women's teams after taking the reins at Pittwater mid season.

Brookvale won the U21 Men's competition after beating Cronulla Seagulls 2-1 in a tense final thanks to strikes from Luca Ball and Thomas Sims.

Forest Killarney won the Women's Over 30s Final, hammering Epping Eastwood 8-2 with striker Karka Ray scoring 5 and further goals to Erika Alker (2) and Stacey Beer. The win was even more impressive as the team played the regular season in the MWFA Women's O40/1 competition.

The **Wakehurst** U15 girls team were equally as impressive, leading from start to finish to defeat Lilli Pilli 4-0. The girls led 2-0 after 8 minutes and pulled away with Jessica Clagnan scoring a hat trick and Kiera Gard notching the 4^{th} .

The **CC Strikers** Girls 14s team were our youngest winners and they started the ball rolling on Finals day by thumping East Gosford 4-1 thanks to an Erin Dunne double and goals to Lily Gibbons and Kaitlinn Dune.

Our Champion of Champions Runners up in 2023 were:

BTH U13 boys, who went down 5-4 to Horsley Park. Goals to Kye Kearney, Luke Wicks (2) and Cooper Gray were not enough as they fell to a long-range Golden Goal in the last minute of extra time.

Forest Killarney U15 boys lost to Banksia Tigers 2-1. After a slow start the Forest team came screaming home but a goal from Beau Alcock was not enough.

The **Pittwater** U16 girls fell short of winning consecutive Champion of Champions, losing 2-0 to Lindfield, a team they also faced in the Champions Cup a few weeks earlier.

Wakehurst were unlucky runners up in the Men's U18 final, falling 1-0 to Cronulla Seagulls with a late long-range goal in difficult windy conditions.

The **Manly Vale** U18 Women's team also fell at the last hurdle, beaten 3-0 by Shell Harbour FC, the identical scoreline and opponent from the State Cup Final earlier in the year.

The unprecedented success was acknowledged by Football NSW.

Leading into the Champion of Champions tournament, the MWFA and Northern Suburbs Football Association contested the "Champions Cup" with the MWFA retaining both trophies – men's and women's.

With three points for a win and one point for a draw, the MWFA won the men's competition 19-10 and the women's title 13-10.

Midway through the season, Cromer Park hosted the Football NSW State Cup Finals as Valentine Sports Park was used as a Women's World Cup training centre, and MWFA teams took part in 7 of the 14 finals, claiming 5 wins.

Such was the success of local teams in the State Cup that two games were all-MWFA affairs in the Women's All-Age and Girls U13s while MWFA clubs played in all 5 women/girls finals.

Ours State Cup winners were:

- Women's All Age: **Seaforth**, who defeated Beacon Hill 1-0
- Girls U16s: Pittwater, who beat Northbridge 2-1
- Girls U13s: **BTH**, who overcame Pittwater 1-0
- Boys U13s: **BTH**, who won 4-2 against Kellyville Colts
- Boys U15s: Forest Killarney, who triumphed 3-1 over Banksia Tigers

There is a huge amount of football played and it is important to thank and acknowledge the Northern Beaches and Mosman Councils for the work they do to assist as much as possible given their difficult pinch point of balancing sportsfield usage with ground maintanance.

This year we benefitted from the finalization of a number of projects to upgrade fields with Kitchener Park and Passmore Reserve both receiving new upgraded lights and new storage units were built at Beacon Hill Oval, Millers Reserve, David Thomas and John Fisher.

While the 2023 Player Numbers increased by 35 to 19,069 there is no doubt we will see a surge in numbers for the 2024 season with the 20,000 limit sure to be tested following strong growth across Summer Football competitions.

The MWFA would like to acknowledge and congratulate Manly United Football Club for the 2023 season.

The U13 and U16 Boys Youth League teams made the semi finals (a top 4 format from 16 clubs) with the U16s falling just 1 point short of claiming the Premiership behind the Newcastle jets.

In the Association Youth League, the U13, U15, U16 and U18 teams all made the semi finals with the U13, U15 and U18 teams going down in the Grand Finals.

All four of our Girls Youth Teams (U14, U15, U16 and U18s) finished one place out of the finals in 5th position.

The staff, coaches, volunteers and Board work hard to ensure we have a clear and vibrant pathway for the 500 local juniors who play for Manly United and MWFA representative teams and its role in proving local players with a talented player pathway that this year bore remarkable fruit.

As well as performing strongly across competitions in the Boys Youth League, Girls Youth League, Association Youth League and men's/women's seniors, we collectively celebrated the sight of 12 local players representing Australian (and New Zealand) National Teams.

That is an incredible illustration of the collective strength of our united football ecosystem; Lewis Miller (Pittwater) and Gianni Stensness (CC Strikers/Pittwater) played for the Socceroos Remy Siemsen (BTH) played for the Matildas

Ally Green (Harbord) played for the New Zealand Senior National Team

Jake Holman (Seaforth), Calem Nieuwenhoff (Curl Curl), Patrick Wood (CC Strikers) and Cam Peupion (Wakehurst) played for the Olyroos (U23s)

Kahli Johnson (Dee Why/CC Strikers) and Shay Holman (Seaforth) played for the Australian U20s Nathan Barrie (Seaforth) played for the Australian U17s (Joeys)

Sienna Dale (Wakehurst) played for the Australian U17s

All 12 came through the local MWFA competition to Manly United and beyond.

A special mention to Cameron Peupion (Brighton & Hove Albion) and Remy Siemsen (Leicester City) who earlier this year made their English Premier League debuts. A wonderful achievement for both players.

At present there are a further 10 local players playing in the A-League Men and A-League Women's squads. They are:

- · Harry Van Der Saag (CC Strikers and Narrabeen / Adelaide United),
- Jake Hollman (Seaforth / Macarthur Bulls)
- Aaron Gurd (Wakehurst / Sydney FC)
- Oscar Priestman (Western Sydney Wanderers)
- Corey Hollman (Seaforth / Sydney FC)
- Patrick Wood (CC Strikers / Sydney FC)
- Shay Holman (Seaforth / Sydney FC)
- Jasmin Black (Manly Vale / Sydney FC)
- Kahli Johnson (Dee Why and CC Strikers / Western United)
- Sophie Harding (Harbord & Brookvale / Western Sydney Wanderers)

On top of this Lewis Miller, Gianni Stensness, Remy Siemsen, Ally Green, Calem Nieuwenhoff and Cam Peupion play their football in Europe.

The local MWFA Clubs continue to provide our players with the opportunity to be the best players and people they can be and the presence of players who started their journeys at MWFA Clubs, through Manly United to high levels is something we should all be proud of and celebrate.

I hope everyone enjoys their "break" and were back ready to fire again in 2024.



David Mason CEO - MWFA

Finance Report

The operating loss of the Company before development levies for the financial year ended 30 September 2023 amounted to \$99,837 (2022: \$120,419 surplus) prior to net development levy funding. In 2023, an additional net \$157,122 was collected for the Facility and Sportsfield development fund as compared to \$151,748 in 2022. The Company is exempt from income tax.

The key points to note in this year's results are: -

- Player numbers in 2023 increased marginally to 19,069 from 19,034 in 2022. Given the disrupted seasons 2020 and 2021 for COVID and the wet weather in the 2022 season, these player numbers were in line the Board's expectations.
- We have not increased the fees for the last three years as our members have had to contend with two seasons of disruption through COVID in 2020 and 2021 and unprecedented rain in 2022 and we have tried to absorb any increases in costs.
- However, in 2023, we have seen significant cost increases, particularly for: -
 - \$68,421 in wage and administration costs due to increased staffing and in general administrative costs.
 - \$74,655 increase in referee's fees due to the completion of a full season matches.
 - \$99,504 increase for sportfields hire, particularly for Mosman Council and the back payment/accrual of training ground costs for Mosman FC for 2020-2023 that had been budgeted in each year for but for which we hadn't received the invoices for until this year.
- These cost increases were partially offset by higher interest income of \$60,764 due to the significant increase in interest rate received for our funds on deposit and the donations from Manly Warringah District Soccer Club and Manly Warringah Football Club, totalling \$30,000 arising from the new clubhouse operations.

Net Asset Position

The MWFA's net asset position has continued to improve as a result of the improved trading result, with net assets now totalling \$3,017,826 (2022: \$\$2,960,541)

As at 30 September 2023, there was \$925,245 (2022: \$768,123) held in the Facility and Sportsfield development fund. This balance has increased as we received \$190,690 in development income offset by payments for field equipment payments for 1 storage shed and the upgrade of the Beacon Hill canteen in conjunction with the Northern Beaches Council. We have also spent \$61,710 in November 2023 for the purchase of new goals for Under 12 fields required for the 2024 season and beyond.

No additional funds were contributed to the Cromer Park Clubhouse in 2023. The MWFA investment in the Cromer Park building is protected by a Memorandum of Understanding that ensures that this investment will be secured by an increased mortgage over the Cromer Park Clubhouse building and land and an agreement that the MWFA will not pay any rent for the use of the offices at Cromer Park for the next 24 years. The final deed of agreement to formalise the Memorandum of Understanding is currently under review with Manly Warringah District Soccer FC and should be executed prior to 31 December 2023.

Given the extensive capital works that Northern Beaches Council have been undertaking on our playing fields, the MWFA Board continues to review of our strategic goals that will set the parameters for future budgets and use of the Facility and Sportsfield levies previously collected.

2024 Budget

Over the past 6 years, the MWFA has tried to keep fee increases to a minimum despite the constant increases in operating costs. The below table show the operating profit/ loss and total expenses that we have incurred and are budgeting for in 2024.

Year	Operating Profit/ (Loss)	Total	Expenses
2018	\$92,858	\$	2,640,520
2019	(\$146,325)	\$	2,876,457
2020	\$391,173	\$	2,099,366
2021	(\$34,271)	\$	3,065,258
2022	\$120,419	\$	2,811,617
2023	(\$99,837)	\$	3,150,243
2024 - Budget	(\$39,496)	\$	3,373,579
Cumulative Losses	\$40,646		

From 2018 to 2023, MWFA fees charged had only increased by 6% in total when compared to an increase in costs of 19%. However, based on the current budget, we are expecting an increase in costs of 7% due to higher FA/FNSW fees due to increasing costs, increased ground hire and increased administration costs that total \$223,336. As such the MWFA has had to increase MWFA fees between 5.35% to 11.7% as shown in Table 1.

Table 1 – Budgeted 2024 MWFA Fees vs Approved 2023 MWFA Fees

	2024 – MWFA Fees	2024 – FA/ FNSW	Total Fees – 2024	2023 – MWFA Fees	2023 – FA/ FNSW	Total Fees – 2023	2023 -2024 MWFA Fee Annual Increase	2023 -2024 FA/FNSW Fee Annual Increase	2023 -2024 Total Fee Annual Increase
U6 - U9	\$89.50	\$33.50	\$123.00	\$82.50	\$31.50	\$114.00	8.48%	6.35%	7.89%
U10 - U11	\$95.50	\$33.50	\$129.00	\$88.50	\$31.50	\$120.00	7.91%	6.35%	7.50%
U12	\$119.50	\$33.50	\$153.00	\$112.50	\$31.50	\$144.00	6.22%	6.35%	6.25%
U13 - U15	\$119.50	\$42.50	\$162.00	\$112.50	\$39.50	\$152.00	6.22%	7.59%	6.58%
U16	\$128.50	\$42.50	\$171.00	\$120.50	\$39.50	\$160.00	6.64%	7.59%	6.88%
U18	\$174.00	\$42.50	\$216.50	\$166.00	\$39.50	\$205.50	4.82%	7.59%	5.35%
U21	\$174.00	\$143.00	\$317.00	\$166.00	\$124.00	\$290.00	4.82%	15.32%	9.31%
MPL	\$290.00	\$143.00	\$433.00	\$276.00	\$124.00	\$400.00	5.07%	15.32%	8.25%
AL2 +	\$241.00	\$143.00	\$384.00	\$227.00	\$124.00	\$351.00	6.17%	15.32%	9.40%
WPL	\$231.00	\$143.00	\$374.00	\$216.90	\$124.00	\$340.90	6.50%	15.32%	9.71%
WAL, O35 & O45	\$172.00	\$143.00	\$315.00	\$158.00	\$124.00	\$282.00	8.86%	15.32%	11.70%

Table 2 – Budgeted 2024 MWFA Fees vs Approved 2018 MWFA Fees

	2024 – MWFA Fees	2024 – FA/ FNSW	Total Fees – 2024	2018 – MWFA Fees	2018 – FA/ FNSW	Total Fees – 2018	2018 -2024 MWFA Fee Annual Increase	2018 -2024 FA/FNSW Fee Annual Increase	2018 -2024 Total Fee Annual Increase
U6 - U9	\$89.50	\$33.50	\$123.00	\$84.94	\$24.06	\$109.00	0.77%	5.61%	1.83%
U10 - U11	\$96.50	\$33.50	\$130.00	\$84.94	\$24.06	\$109.00	1.78%	5.61%	2.62%
U12	\$120.50	\$33.50	\$154.00	\$ 112.20	\$33.80	\$146.00	0.93%	-0.13%	0.68%
U13 - U15	\$120.50	\$42.50	\$163.00	\$112.20	\$33.80	\$146.00	0.93%	3.68%	1.57%
U16	\$129.50	\$42.50	\$172.00	\$120.20	\$33.80	\$154.00	0.99%	3.68%	1.58%
U18	\$175.00	\$42.50	\$217.50	\$159.69	\$41.31	\$201.00	1.28%	0.41%	1.10%
U21	\$175.00	\$143.00	\$318.00						
MPL	\$290.00	\$143.00	\$433.00	\$240.17	\$108.83	\$349.00	2.96%	4.49%	3.44%
AL2 +	\$241.00	\$143.00	\$384.00	\$220.17	\$108.83	\$329.00	1.35%	4.49%	2.39%
WPL	\$231.00	\$143.00	\$374.00	\$198.17	\$108.83	\$307.00	2.37%	4.49%	3.12%
WAL, O35 & O45	\$172.00	\$144.00	\$316.00	\$158.17	\$108.83	\$267.00	1.25%	4.49%	2.57%

Table 2 shows that since 2018, including the significant increases in 2024, the average increase has ranged between 0.7% and 3.44% per annum, which are largely due to increased FA/FNSW fees.

Other Matters

The audited 2023 financial results did not identify any adjustments to the results presented to the MWFA Board during the year.

Lastly, I would like to thank David Mason, Derek Turner and the MWFA Board for their efforts and support over the past year.



Joseph Sorbara Director - MWFA

General Levy for Support of Club Development Activities

In 2014 the Lighting Levy was converted to a general levy for support of Club Development activities.

Ground	Club	Purpose	Year	MWFA Club Development Contribution
Warriewood Sports	Pittwater RSL	2 Fields with Lights	2008	\$25,000
Beacon Hill FC	Beacon Hill FC	1 Fields with Lights	2008	\$30,000
Careel Bay	Avalon Soccer	2 Fields with Lights	2008	\$60,000
Dee Why FC Oval	Dee Why FC	1 Fields with Lights	2008	\$20,000
Seaforth Oval	Seaforth FC	2 Fields with Lights	2009	\$60,000
David Thomas	Manly Vale FC	2 Fields with Lights	2009	\$60,000
Ararat Oval	Wakehurst FC	1 Fields with Lights	2009	\$15,000
Abbott Rd	Curl Curl	2 Fields with Lights	2010	\$60,000
Melwood Oval	Forest Killarney	2 Fields with Lights	2011	\$60,000
Wyatt Ave	BTH Raiders	1 Fields with Lights	2012	\$30,000
Terrey Hills Oval	BTH Raiders	1 Fields with Lights	2012	\$30,000
Narrabeen Sports High	Narrabeen	1 Fields with Lights	2013	Nil – paid by Pittwater Council
Millers	Manly Allambie	3 Fields with Lights	2013	Nil – paid by Warringah Council
Cromer Park 2,3,4,5	Manly United	4 Fields with Lights	2013	Nil – paid by Warringah Council
St Matthews Farm	CC Strikers FC	Clubhouse & Amenities	2014	\$100,000
Melwood Oval	Forest Killarney	Synthetic Field	2015	\$100,000
Allambie Oval	Beacon Hill FC	Lighting	2015	\$31,861
Cromer Park	All Clubs	Upgrade Amenities Block	2015	\$72,167
Cromer Park	All Clubs	Cromer 1 seats and fencing	2016	\$14,910
Grahams Reserve	Brookvale/St Aug	Grahams Reserve fencing	2016	\$20,750
Boondah	Narrabeen	Boondah Lights	2016	\$44,666
Careel Bay	Avalon Soccer	Careel Bay Lights Upgrade	2016	\$41,463
Seaforth Oval	Seaforth	Seaforth Oval	2016	\$20,000
All Grounds	All Clubs	Defibrillator Project	2016	\$10,000
Hews Parade	Wakehurst	Hews Parade Lights Upgrade	2017	\$20,086
All Grounds	All Clubs	Defibrillator Project	2017	\$42,217
Mosman Grounds	Mosman	Defibrillator	2018	\$2,000
Dee Why FC Oval	Dee Why FC	Dee Why FC Oval Lights	2018	\$32,000
Cromer Park	All Clubs	Grandstand Repair	2018	\$36,000
Goodwill Hunting	All Clubs	Grant assistance	2019	\$30,000
Cromer Park	All Clubs	Maintenance Costs	2020	\$3,000
Cromer Park	MWFA	Cromer Park Clubhouse & General Maintenance	2021	\$826,300
MWFA Club	Clubs	Storage Units	2021	\$12,956
Mutilable Grounds	Clubs	Club Equipment/ Goals/Nets	2022	\$11,103
MWFA Club	Clubs	Storage Units	2022	\$27,489
Beacon Hill Oval	Beacon Hill FC	Upgrade to Canteen	2023	\$14,000
Multiple Grounds	Clubs	Club Equipment/ Goals/Nets	2023	\$7,874
Multiple Grounds	Clubs	Storage Units	2023	\$16,718

Coach Development Report

The 2023 season was a record year for Coach Development in MWFA, with 1,023 coaches supported across a variety of coaching courses and workshops, as well as training session and match visits.

This total does include a number of repeat customers, however this is also an indication of the positive experience that coaches have had when attending our courses, and the ongoing value they provide. Similarly, more than 70 coaches from outside of the Northern Beaches travelled to take advantage of the opportunity to attend our Coach Development events.

830 coaches in total attended 12 x MiniRoos courses, 5 x Skill and Game Training courses, 16 x Coach Workshops, 6 x Game Leader workshops, 2 x club-based coach meetings and 1 x C-Licence. This is the highest number ever achieved in our association, largely due to the high number of dates made available across different clubs and spread out across the entire season, providing plenty of follow up development opportunities to encourage long term learning.

We also doubled the number of training session and match visits compared to last season (200 in total) where coaches were provided with personalised mentoring with their actual team at their actual training session or game, which is the most effective way to help them learn 'on the job'. The feedback received from the Coach Mentoring being provided has been overwhelmingly positive.

Overall, 21% of coaches supported through courses and mentoring were females, which is also the highest percentage we've ever seen. This was partly thanks to us organising another successful female only MiniRoos coaching course, presented by female coach developers. Our 2022 Female Scholarship winners Nina Sallenave and Patty Faria also joined our team of Coach Mentors and worked closely with 4 coaches who really enjoyed and benefited from the direct and ongoing support, and hopefully we can expand this program next season.

The Future Coaches Program continued its successful run in 2022, with another 15 participants this time around who were taken through an intense personal development program to help each of them reach their potential and achieve their coaching goals, along with several special guests sharing their experiences and advice. We also ran a C-Licence late last year as well as another one early this year, with 30 coaches in total progressing through the first stage of the advanced coaching pathway, and Rich Lacey and Steve Hurd respectively on board as assistant presents. MWFA Coach Development Manager Eugene Lawrenz was obviously very satisfied with this outcome, after a very busy but productive year.

"It's great to see so many coaches keen to develop themselves for the sake of their players, and credit to all of them, especially those who've come back more than once. Slowly but surely, we are starting to see a difference being made with more players having a positive experience in the sport, with more engaging and game-realistic training sessions, and player-centered coaching. I would like to also express my thanks to all of the clubs who hosted and helped promote all of our events this season, as well as acknowledge the hard work and quality of support that was provided to coaches by my team, in particular the Coach Mentors: Gregor Agic, Marilinda Winter, James Mitchell, Sai van Wegen, Catriona Ormond, Nina Sallenave and Patty Faria."

The MWFA Coach Development team would like to wish every player, coach, club volunteer and parent a safe and happy holidays, and we look forward to seeing everyone again in 2024.

Coach development is an investment, not a cost.





Eugene Lawrenz Coach Development Manager - MWFA

MWFA Comparison to other Associations

The table below shows figures taken from the 2022 FNSW Yearbook giving a comparison of various player statistics over 34 FNSW Associations

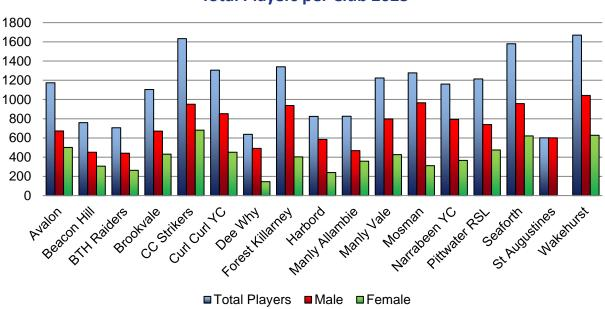
Associations	2021	2022	% Change
Albury Wodonga Football Association	1429	1412	-1.19%
Australian Chinese Soccer Association	263	213	-19.01%
Bankstown District Amateur Football Association Inc.	6258	5718	-8.63%
Bathurst & District Soccer Football Association Inc.	2391	2395	0.17%
Blacktown & District Soccer Football Association Inc.	10129	9248	-8.70%
Canterbury & District Soccer Football Association Inc.	17342	16899	-2.55%
Central Coast Football	14446	13891	-3.84%
Dubbo & District Football Association Inc.	2535	2352	-7.22%
Eastern Suburbs Football Association Inc.	9219	8507	-7.72%
Eurobodalla Football Association Inc.	1034	883	-14.60%
Far South Coast Football Association Inc.	1034	952	7.93%
Football South Coast	12735	12092	-5.05%
Granville & District Soccer Football Association Inc.	5877	5003	-14.87%
Griffith & District Soccer Association Inc.	1203	1108	-7.90%
Highlands Soccer Association Inc.	1763	1663	-5.67%
Hills Football Inc.	12773	12382	-3.06%
Lachlan Amateur Soccer Association Inc.	1856	1748	-5.82%
Lithgow & District Soccer Association	1045	983	-5.93%
Macarthur Football Association Inc.	10807	10043	-7.07%
Manly Warringah Football Association Inc.	19970	19165	-4.03%
Nepean Football Association Inc.	12556	11680	-6.98%
North West Sydney Football	16442	15850	-3.60%
Northern Suburbs Football Association Inc.	18113	17223	-4.91%
Orange & District Football Association Soccer Inc.	2481	2313	-6.77%
Shoalhaven District Football Association Inc.	3351	3067	-8.48%
Southwest Slopes Soccer Association	290	237	-18.28%
Southern Districts Soccer Football Association Inc.	8237	7185	-12.77%
Southern Tablelands Football Association Inc.	1300	1038	-20.15%
St George Soccer Football Inc.	10484	10197	-2.74%
State League Clubs (FNSW Competitions)	13005	12908	-0.75%
Sutherland Shire Football Association Inc.	19036	18767	-1.41%
Wagga Wagga & District Amateur Football Association Inc.	2885	2831	-1.87%
Western Plains Soccer Association	274	231	-15.69%
TOTALS	242,563	230,184	-5.10%

Registrars' Report 2023

Total players per club in 2023

Club	Total Players	Male	% M	Female	% F
Avalon SC	1240	758	61	482	39
Beacon Hill FC	742	463	62	279	38
BTH Raiders SC	594	382	64	212	36
Brookvale FC	1215	719	59	496	41
CC Strikers FC	1784	1054	59	730	41
Curl Curl YC	1256	813	65	443	35
Dee Why FC	509	401	79	108	21
Forest Killarney FC	1207	866	72	341	28
Harbord FC	868	618	71	250	29
Manly Allambie FC	832	452	54	380	46
Manly Vale FC	1203	799	66	404	34
Mosman FC	1222	954	78	268	22
Narrabeen YC	1199	811	68	388	32
Pittwater RSL FC	1298	827	64	471	36
Seaforth FC	1533	926	60	607	40
St Augustines FC	517	517	100		-
Wakehurst FC	1850	1183	64	667	36
Total Players	19069	12543	66	6526	34

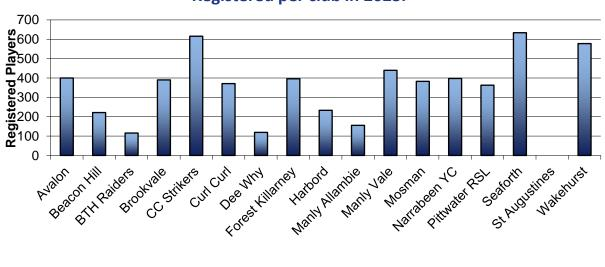
Total Players per Club 2023



Juniors – U6 to U9, W-8 and W-9

	U	6	U	7	U	8	W-	-8	U	9	W	/ -9	Tot	tals
Club	Р	Т	Р	Т	Р	T	Р	Т	Р	Т	Р	Т	Р	T
Avalon	145	11	108	9	53	5	23	2	74	7	41	4	444	38
Beacon Hill	52	4	48	4	52	5	21	2	30	3	22	2	225	20
BTH Raiders	23	2	38	3	11	1			10	1	19	2	101	9
Brookvale	142	11	83	7	66	6	52	5	65	6	23	2	431	37
CC Strikers	177	16	90	9	94	10	141	15	92	10	83	9	677	69
Curl Curl	106	9	85	7	59	6	20	2	80	8	20	2	370	34
Dee Why	12	1	35	3	19	2			21	2			87	8
Forest Killarney	78	6	101	8	101	10			72	7	12	1	364	32
Harbord	75	6	52	4	29	3	20	2	58	6	28	3	262	24
Manly Allambie	42	3	38	3	20	2	10	1	29	3	23	2	162	14
Manly Vale	105	9	117	10	97	9	29	3	67	7	27	3	442	41
Mosman	95	8	83	7	114	11	12	1	72	7	24	2	400	36
Narrabeen YC	107	8	102	8	90	9	31	3	68	7	31	3	429	38
Pittwater RSL	114	9	105	9	72	7	33	3	81	8	22	2	427	38
Seaforth	117	9	144	12	84	8	42	4	92	9	42	4	521	46
St Augustines													0	0
Wakehurst	163	13	157	13	129	12	43	4	94	9	31	3	617	54
Total Players	1553		1386		1090		477		1005		448		5959	
Total Teams		125		116		106		47		100		44		538

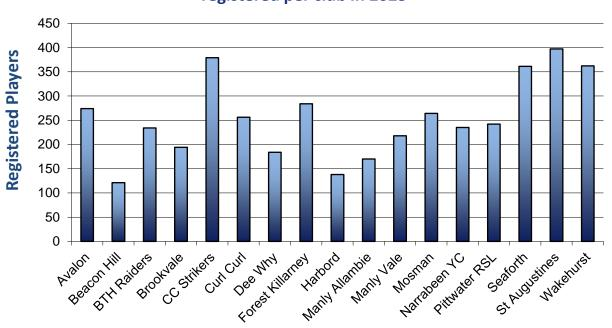
Total number of Junior Players Registered per club in 2023.



Youth - U10 to U16

	U1	.0	U1	1	U1	.2	U	13	U1	.4	U1	5	U:	L 6	Tot	als
Club	Р	Т	Р	Т	Р	Т	Р	Т	Р	Т	Р	Т	Р	Т	Р	Т
Avalon	80	7	64	5	49	3	26	2	28	2	31	2	28	2	306	23
Beacon Hill	35	3	34	3	17	1	14	1			17	1			117	9
BTH Raiders	11	1	33	3	44	3	32	2	16	1	15	1	29	2	180	13
Brookvale	94	7	51	4	34	2	27	2			32	2	15	1	253	18
CC Strikers	67	6	67	6	71	5	46	3	71	5	45	3	31	2	398	30
Curl Curl	49	4	47	4	30	2	30	2	15	1	33	2	49	3	253	18
Dee Why	32	3	38	3	17	1	29	2	44	3	16	1			176	13
Forest Killarney	68	6	36	3	54	4	40	3	64	4	50	3			312	23
Harbord	25	2	38	3	17	1	40	3	18	1					138	10
Manly Allambie	23	2	27	2	31	2	16	1	18	1			33	2	148	10
Manly Vale	48	4	33	3	34	2	19	1	15	1	34	2			183	13
Mosman	85	7	53	4	59	4	29	2	16	1	17	1	27	2	286	21
Narrabeen	65	5	63	5	32	2	32	2	14	1	32	2	32	2	270	19
Pittwater	72	6	56	5	31	2	57	4	42	3			16	1	274	21
Seaforth	80	7	89	7	46	3	42	3	33	2	32	2	32	2	354	26
St Augustines					50	3			79	5	86	6	83	5	298	19
Wakehurst	91	7	75	6	70	5	53	4	60	4	30	2	46	3	425	31
Total Players	925		804		686		532		533		470		421		4371	
Total Teams		77		66		45		37		35		30		27		317

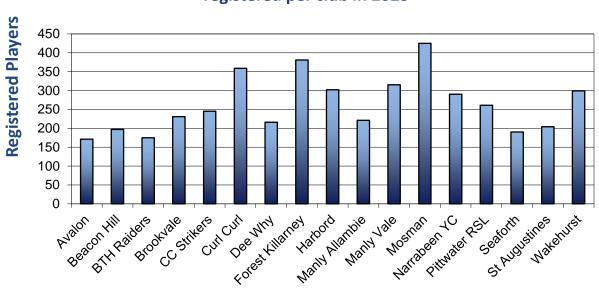
Total number of Junior & Youth Players registered per club in 2023



Senior Men

	U1	18	U2	21	Al	L	O3	35	04	15	P	L	To	tal
Club	Р	Т	Р	Т	Р	Т	Р	Т	Р	Т	Р	Т	Р	Т
Avalon	33	2			65	4	20	1	63	3			181	10
Beacon Hill					91	5	18	1	77	4	35	2	221	12
BTH Raiders	18	1			37	2	19	1	55	3	35	2	164	9
Brookvale	31	2	39	2	42	2	46	2	24	1	35	2	217	11
CC Strikers	50	3	50	3	37	2	58	3	40	2	34	2	269	15
Curl Curl	15	1	17	1	154	8	84	4	43	2			313	16
Dee Why	34	2			75	4	54	3					163	9
Forest Killarney	56	3			92	5	85	4	49	2			282	14
Harbord	33	2	17	1	121	7	83	4	20	1	35	2	309	17
Manly Allambie	35	2			73	4	55	3	69	3			232	12
Manly Vale	39	2	18	1	130	6	43	2	58	3	35	2	323	16
Mosman	16	1			168	9	60	3	102	5	32	2	378	20
Narrabeen YC	50	3	18	1	66	4	18	1	60	3	35	2	247	14
Pittwater RSL	33	2			95	5	78	4	42	2	33	2	281	15
Seaforth	51	3	18	1	52	3	83	4	20	1			224	12
St Augustines	112	7			73	4					34	2	219	13
Wakehurst	48	3	51	3	87	5	81	4	59	3	33	2	359	20
Total Players	654		228		1458		885		781		376		4382	
Total Teams		39		13		79		44		38		22		235

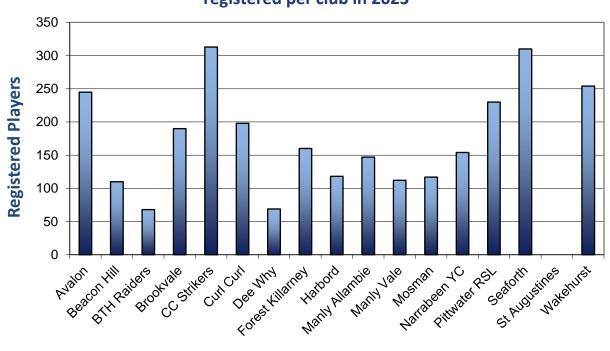
Total number of Senior Players (U18-All Age) registered per club in 2023



Junior Women

	W-U	10	W-U	11	W-U	12	W-U	13	W-U	14	W-l	J15	W-L	J16	Tota	als
Club	Р	Т	Р	Т	Р	Т	Р	Т	Р	Т	Р	Т	Р	Т	Р	Т
Avalon	31	3	50	4	30	2	44	3	29	2	32	2	24	2	240	18
Beacon Hill	12	1	9	1	28	2	15	1					16	1	80	6
BTH Raiders	11	1	9	1			20	2			14	1			54	5
Brookvale	34	3	33	3	32	2	15	1	15	1	13	1	45	3	187	14
CC Strikers	67	6	77	7	56	4	57	4	57	4	30	2	13	1	357	28
Curl Curl	35	3	23	2	41	3	29	2	24	2	13	1	32	2	197	15
Dee Why					6	1			14	1	27	2			47	4
Forest Killarney	23	2	33	3	46	3	13	1	18	1	1		17	1	151	11
Harbord			24	2	28	2	13	1	32	2	15	1	12	1	124	9
Manly Allambie	10	1	50	4	9	1	26	2	38	3					133	11
Manly Vale	36	3	13	1	26	2	14	1			16	1	28	2	133	10
Mosman			25	2	30	2	13	1	15	1			14	1	97	7
Narrabeen	25	2	39	3	16	1	29	2	16	1	29	2	12	1	166	12
Pittwater	34	3	38	3	15	1	57	4	25	2	13	1	30	2	212	16
Seaforth	50	4	41	3	74	5	78	5	45	3	47	3	16	1	351	24
St Augustines															0	0
Wakehurst	36	3	64	6	29	2	31	2	32	2	32	2	33	2	257	19
Total Players	404		528		466		454		360		282		292		2786	
Total Teams		35		45		33		32		25		19		20		209

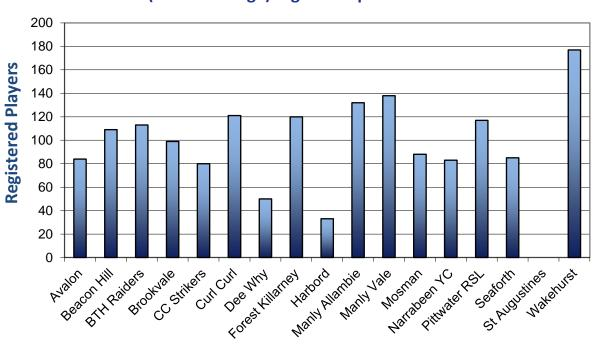
Total number of Junior Women's Players (W10-W16) registered per club in 2023



Senior Women

	W-U:	18	W	-AL	W-C	30	W-O	40	W	-PL	Tot	als
Club	Р	Т	Р	Т	Р	Т	Р	Т	Р	Т	Р	Т
Avalon	19	1	50	3							69	4
Beacon Hill			48	3			16	1	35	2	99	6
BTH Raiders	14	1	65	4			16	1			95	6
Brookvale	39	2	36	2			19	1	33	2	127	7
CC Strikers	15	1	31	2			37	2			83	5
Curl Curl	16	1	19	1			56	3	32	2	123	7
Dee Why	16	1	1				19	1			36	2
Forest Killarney	16	1	32	2			50	3			98	6
Harbord			35	2							35	2
Manly Allambie	15	1	35	2			73	4	34	2	157	9
Manly Vale	15	1	56	3			17	1	34	2	122	7
Mosman			61	3							61	3
Narrabeen YC	18	1	51	3			18	1			87	5
Pittwater RSL	16	1	34	2			20	1	34	2	104	6
Seaforth	15	1	18	1			16	1	34	2	83	5
St Augustines											0	0
Wakehurst	46	3	82	5			32	2	32	2	192	12
Total Players	260		654		0		389		268		1571	
Total Teams		16		38		0		22		16		92

Total number of Senior Womens Players (W18-WAll Age) registered per club in 2023

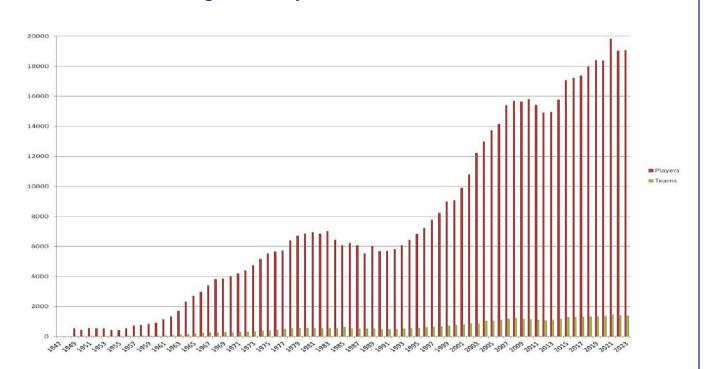


MWFA Growth Since 1947

A comparison of the total number of players and teams since the formation of the MWFA is shown below.

Year	Teams	Players	Year	Teams	Players	Year	Teams	Players
1947		-	1948		-	1949	31	553
1950	31	446	1951	33	556	1952	30	536
1953	31	536	1954	26	428	1955	29	445
1956	35	550	1957	43	719	1958	51	764
1959	55	853	1960	62	911	1961	79	1147
1962	100	1328	1963	135	1708	1964	168	2314
1965	201	2708	1966	231	2977	1967	257	3412
1968	282	3826	1969	285	3855	1970	289	4025
1971	315	4203	1972	331	4386	1973	351	4745
1974	381	5174	1975	405	5523	1976	446	5656
1977	486	5735	1978	541	6399	1979	572	6714
1980	587	6856	1981	580	6941	1982	564	6851
1983	569	7013	1984	564	6439	1985	637	6089
1986	548	6238	1987	530	6081	1988	532	5531
1989	521	6035	1990	491	5694	1991	496	5712
1992	509	5830	1993	520	6082	1994	557	6430
1995	580	6850	1996	610*	7233	1997	633	7778
1998	684	8221	1999	731	8988	2000	762	9071
2001	803	9905	2002	874	10774	2003	872	12236
2004	1029	12989	2005	1053	13733	2006	1115	14167
2007	1190	15398	2008	1246	15689	2009	1191	15642
2010	1150	15814	2011	1124	15427	2012	1086	14917
2013	1111	14948	2014	1173	15757	2015	1281	17057
2016	1300	17240	2017	1315	17383	2018	1338	18023
2019	1367	18406	2020	1371	18386	2021	1474	19826
2022	1407	19034	2023	1391	19069			

Registered Players in the MWFA since 1947



Registrations Numbers since the Formation of the MWFA

W18 WPL WAL W035 Total	0	0	553	446	556	536	536	428	445	550	719	764	853	911	1147	1328	1708	2314	2708	2977	3412	3826	3855	4025	4203	4386
WO3																										
WAL																										
WPL																										
W17		Г	Г	П	Г	Г	П	П	П	П	П		П	П	П						П	П			П	
W16																										
W15																										
W14 W15 W16 W17														П							П					
W13										П												П				
W11	П													П						П	П	П				
W10 W11 W12	П									П				П							П	П				
045	П	П								П										П						
035	П	Н					П			П			П	П	П	П	П	П		П	П	П				
AL	П	Г		143	122	161	Г		182	П		228	257	188	226	162	141	228	381	354	456	638	694	9//	580	714
PL	П									П				П												
21	П									П				П						П	П	П				
19																										
18				89	104	72											57	42								
17																145										
16				68	122	68			83	П		81	88	80	79		102	174								
15		Г					Г			П									87	134	150	157	149	136	220	256
14		П			104	89	Г		61	П		128	126	171	215	214	86	135	144	183	238	217	195	277	260	338
13																	130	137	196	255	235	284	304	288	364	298
12				125	104	125			09			164	208	193	230	251	185	213	93	248	313	341	377	389	359	378
11																	174	283	248	345	369	434	422	366	458	440
10									59			163	174	156	228	315	215	258	307	349	429	479	416	465	481	529
6																	207	287	371	380	451	413	470	438	538	498
8										П				123	169	241	399	292	327	391	382	430	401	503	468	449
7																		265	354	338	389	433	427	387	475	486
9																										
Year	1947	1948	1949	1950	1921	1952	1953	1954	1955	1956	1957	1958	1959	1960	1961	1962	1963	1964	1965	1966	1967	1968	1969	1970	1971	1972

Total	4745	5174	5523	5656	5735	6399	6714	6856	6941	6851	7013	6439	6809	6238	6081	5531	6035	5694	5712	5830	6082	6430	6850	7233	7778	8221	8988
V035																											
WAL														168	143	122	125	177	96	156	191	230	229	265	341	401	467
WPL																											
W18 WPL WAL WO35 Tota																											\exists
																							108				\exists
W16 W17																								130	142	168	188
														65	87	82											\exists
W13 W14 W15																								85	171	203	251
W13														87													\exists
W12																											
W11 W12																											
W10																											
045																											
035																											
AL	726	822	974	675	720	949	1015	1079	1273	1330	1529	1272	1173	1264	1237	1119	1103	1001	1083	1202	1133	1124	1304	1334	1331	1305	1426
Ы				348	296	317	365	375	369	378	384	377	385	393	386	391	401	395	394	379	412	379	410	411	410	393	430
21																											
19												298	120														
18		196	230	231	329	319	321	265	209	180	190			219	201	202	164	186	145	127	116	165	193	172	217	252	193
17	239												284														
16		192	175	248	219	274	171	207	176	171	179	196		185	138	183	145	116	158	94	144	112	150	204	149	210	219
15	284	200	342	293	295	259	277	226	273	240	307	273	307	221	272	119	176	178	74	157	127	133	199	196	191	253	229
14	230	343	319	366	296	334	305	315	298	339	317	343	322	295	220	246	206	131	190	132	137	223	194	164	256	226	276
13	376	373	444	429	412	413	389	404	417	387	442	391	323	340	323	257	205	224	159	177	199	219	282	263	236	316	295
12	435	530	486	483	469	455	453	501	496	548	575	480	454	405	421	299	344	275	254	267	324	296	352	348	383	333	451
11	496	520	504	515	469	503	260	286	618	624	616	527	495	513	409	404	376	321	382	366	368	403	436	451	423	456	523
10	529	527	552	502	530	567	674	089	723	718	651	641	563	487	574	479	434	459	440	397	449	469	515	475	545	604	611
6	528	530	521	524	550	645	742	780	760	757	669	573	909	533	576	527	548	516	491	541	545	584	590	554	675	687	802
8	481	483	502	542	548	688	753	766	764	642	605	599	545	585	547	545	583	535	599	598	578	623	656	704	731	848	881
7	421	458	474	500	602	676	689	672	565	537	519	469	512	478	547	556	620	609	602	567	624	705	684	654	787	832	962
9																	605	571	645	670	735	765	548	616	642	734	781
Year	1973	1974	1975	1976	1977	1978	1979	1980	1981	1982	1983	1984	1985	1986	1987	1988	1989	1990	1991	1992	1993	1994	1995	1996	1997	1998	1999

Total W040 W030 W035 WAL WPL W18 W17 W16 W15 W14 W13 W12 W11 W10 ₹ 굽 Year

Peter Auld Registrar



Annette Burgoyne Registrar



Judiciary Report Breakdown of Cautions by Age Group

Year	2009	2010	2011	2012	2013	2014	2015	2016	2017	2018	2019	2020	2021	2022	2023
PL & R	365	389	351	493	527	465	526	579	498	509	485	518	412	623	614
AL 1 & R	298	251	280	370	473	327	324	325	375	413	371	380	387	379	475
AL 2	42	11	10	40	111	133	106	133	109	108	101	81	47	40	47
AL 3	25	13	3	7	34	40	26	43	46	48	58	79	37	30	41
AL 4	13	2	0	10	30	32	66	63	30	35	33	64	30	38	46
AL 5	9	1	0	9	33	26	30	18	24	45	48	51	23	7	32
AL 6	10	4	5	2	33	27	49	53	15	26	29	40	23	16	20
AL 7	4	6	3	2	17				20	27	26	17	21	29	18
AL 8									22	21	113	39	27	9	n/a
AL9											34	31	n/a	n/a	n/a
O35 1		14	0	7	48	34	97	74	63	80	60	49	69	71	68
O35 2	35	16	6	14	17	28			76	44	26	33	36	45	n/a
O35 3	15	25	6	6	31	34	60	41	57	54	52	61	36	31	29
O35 4	14	11	2	2	21	41	50	50	39	53	39	41	14	30	35
O35 A														35	52
O35 B														23	47
O35 5	8	7	2	10	35	25	53	29	44	28	60	44	15	n/a	n/a
O35 6	1	4	5	5	22	32	40	57	28	31	39	n/a	23	n/a	n/a
O35 7	4	5	6	11	19	28	36	25	22	n/a	n/a	n/a	n/a	n/a	n/a
O35 8				2	11	30	22	21		n/a	n/a	n/a	n/a	n/a	n/a
O45 1	3	11	0				22	10	42	26	42	31	19	34	12
045 2								54	35	24	20	37	49	20	34
0453									10	33	22	34	31	15	28
045 4	400	50	50	50	404	100	0.4.4	070	0.47	005	004	074	444	24	18
U18	100	58	52	59	131	123	244	372	347	225	201	274	144	190	343
U21	38	23	28						10	n/a	n/a	n/a	55	140	137
W-18									16	9	9	8	2	4	5
W-PL W-AL	28	31	13	40	79	49	114	87	25 42	29 37	22	37	31	42	45
W30/40	20	JΙ	13	40	/9	49	114	0/	42	3/	52 8	19 9	12 6	22	37
W-O35									7	8	n/a	n/a	n/a	4 n/a	14 n/a
Junior Mixed	71	62	37	17	70	174	255	283	229	200	180	204	11/a 155		n/a
Junior Girls	<i>,</i> 1	02	37	17	70	1/4	200	200	11	7	9	18	4	165 3	337

Breakdown of Cautions by Age Group and Offence

AGE/DIV	Y1	Y2	Y3	Y4	Y5	Y6	Y7	Y8	Sin Bin	Total
Junior Mixed	238	55	18	10	1	3	1	4	7	337
Under 18	293	13	11	11	0	1	0	2	12	343
Under 21	126	0	8	3	0	0	0	0	0	137
AL1 & R	408	21	14	25	1	0	1	0	5	475
AL2 to AL7	161	15	7	11	4	0	0	1	5	204
O35/1-2	40	12	7	3	0	2	0	0	4	68
O35/3	24	0	2	3	0	0	0	0	0	29
O35/4	32	1	0	1	0	0	0	0	1	35
O35/A	41	5	3	0	1	1	0	0	1	52
O35/B	38	5	1	0	0	0	0	0	3	47
O45/1	10	0	0	2	0	0	0	0	0	12
O45/2	32	1	1	0	0	0	0	0	0	34
O45/3	21	4	1	0	0	0	0	0	2	28
O45/4	15	0	1	2	0	0	0	0	0	18
PL & R	513	23	23	45	1	1	0	0	8	614
Junior Girls	24	4	0	1	0	0	0	0	1	30
W18	4	0	0	1	0	0	0	0	0	5
WAL	32	5	0	0	0	0	0	0	0	37
W40	10	1	1	0	0	0	0	0	1	13
WPL & R	39	4	1	1	0	0	0	0	0	45
Total	2101	169	99	119	8	8	2	7	50	2563

Caution Cod	le Description
Y1	Is guilty of unsporting behaviour
Y2	Shows dissent by word or action (sin bin)
Y3	Persistently infringes the laws of the game
Y4	Delays the restart of play
Y 5	Failed to respect the required distance when play is restarted with a corner kick, or throw in
Y6	Enters or re-enters the field of play without the referee's permission
Y7	Deliberately leave the field of play without the referee's permission

Breakdown of Send-Offs by Age Group and Offence

AGE/DIV	R1	R2	R3	R4	R5	R6	R7	Citation	4th Yellow	6th Yellow	8th Yellow	Total
Junior Mixed		2		3	4	3	10	7	3			32
Under 18	1	10		2	2	3	13	4	13	3		51
Under 21	1	3			1		4	1				10
AL1 & R	2	5		6	2		18	4	24	1		62
AL2 to AL9	2	4			2		9	2				19
O35/1		1			2		1	1				5
O35/3		1					2					3
O35/4						1	6	2				9
O35/A		1			1		3	1				6
O35/B		1		1			3					5
O45/1	1	1					1					3
O45/2		2				1	2					5
O45/3		1					3					4
O45/4		4				1						5
PL & R	5	8			3	2	27	5	47	6		103
Junior Girls								2				2
W18												0
WAL	1							1				2
W40				2								2
WPL & R												0
Total	13	44		14	17	11	102	30	87	10		328

Send Off Co	de Description
R1	Serious foul play
R2	Violent conduct
R3	Spits at an opponent
R4	Denies an obvious goal scoring opportunity, handling ball
R5	Denies an obvious goal scoring opportunity, punishable by free kick or penalty kick
R6	Offensive or insulting language and/or gesture
R7	Receives a second caution in the same match

Manly United FC - Chairpersons Report

I would like to take this opportunity to give you an overview of what's happening at Manly United FC which is the representative arm of the MWFA.

As the largest Association in Australia, it's only natural that the MWFA should create a natural pathway for their most talented players to potentially play at the highest level either here in Australia or overseas and to represent their country where possible.

Over the many years I have been involved with Manly United it is satisfying to see the groundwork laid out many years ago finally coming to fruition with many players both male and female playing at A-League level or overseas in some of the most competitive leagues in the world.

Some of the players that have gone on to play are names that you know well or will know better in years to come. In the A-league Men's and Women's area players such as Jake Hollman (Macarthur / Seaforth), Corey Hollman (Sydney FC / Seaforth) and sister Shay Hollman (Sydney FC / Seaforth), Patrick Wood (CC Strikers / Sydney FC), Harry Van Der Saag (CC Strikers and Narrabeen / Adelaide), Aaron Gurd (Wakehurst / Sydney FC), Khali Johnson (Dee Why and CC Strikers / Western United), Oscar Priestman (Seaforth / Western Sydney Wanderers), Jasmin Black (Manly Vale / Sydney FC) and Sophie Harding (Harbord and Brookvale / Western Sydney Wanderers).

Other players to go on and play overseas include Cameron Peupion (Wakehurst / Cheltenham Town), Lewis Miller (Pittwater / Hibernian), Calem Nieuwenhof (Curl Curl / Hearts), Remy Siemsen (BTH / Leicester City), Ally Green (Harbord / AGF) and Gianni Stensness (CC Strikers / Viking FC).

It should be noted that many have gone on to represent Australia as well. The future looks promising with younger players Lewis Miller (Socceroos), Remy Siemsen (Matildas) Khali Johnson (Young Matildas), Sienna Dale (Junior Matildas), Shay Hollman (Junior Matildas) Jake Hollman & Calem Niewenhof (Olyroos) all being selected to represent Australia. Ally Green is also a member of the New Zealand National Team. We wish them well as they progress through the ranks.

Manly United play in the highest league in NSW called the NPL, as a Club we are up against some heavy hitters financially (Clubs like Olympic, APIA, Sydney Utd and Marconi). We work on very moderate budgets in both the Men's and Women's area compared to these Clubs as our charter is to develop players from within the MWFA footprint where possible and not to buy players to win the League or Grand Finals.

It's interesting to note that the model that was set up in the late 1990s with MWFA and Manly United tied closely together is now being followed by other Associations, in fact of the 15 Sydney metro Associations at least 13 of them now have affiliated representative Clubs, in fact of the 16 NPL teams in 2024 there will be 4 Association backed Clubs and 3 A-League Academy Clubs, I honestly believe this is the way forward in developing players for the future.



Ray Fanning Chairman - MUFC

Manly United FC - Men's Report

Manly United FC commenced its 2023 journey under the stewardship of Technical Director Ian Crook, a distinguished former England international and the former technical director of Western Sydney Wanderers. However, Ian's tenure at Manly United FC proved to be fleeting, yielding to an opportunity ideally tailored to his expertise within a newly established role at the Football Australia (FA).

Within the increasingly competitive arena of the BYL NPL 1 division, Manly United's Boys Youth League encountered a challenging start, finding themselves nestled in the lower echelons of the Club Championship standings following the first half of the season.

Despite these initial setbacks, Manly United's youth teams stayed true to our systems and program and had a strong resurgence during the second part of the season, led by the U13, U16 and 18's squads, culminating in a respectable mid table (10th of 16 clubs) finish.

Notably, Manly United FC emerged as a strong presence in the top 4 championship playoffs with the U13, U16 and U18 teams featuring in the top 4 playoffs, with only Western Sydney Wanderers boasting a larger contingent in the final series.

Of particular note was the U16s, who came within one point of claiming the Premiership, which was ultimately won by the Newcastle Jets after a season-long battle between the two sides.

And while the U14s and U15s did not progress to the semi finals their improvement over the second half of the season was starc and sets the squads up well for 2024.

The need to overcome challenges is a necessary part of youth development and builds resilience, which is an important tool for all developing footballers, in fact developing young men and women.

In the Association Youth League sphere, one of the standout achievements of this season was the impressive performance of our U13, U15, and U18 teams. Against tough competition, these teams showcased their talent, determination, and commitment to the sport. They battled their way to the grand final, proving themselves as true contenders for the championship.

While all three teams fell at the final hurdle, their teamwork, skill development and dedication were driving forces behind their success, and we couldn't be prouder of these young footballers' achievements.

However, the story isn't just about the glory of reaching the grand final. Our U14 team, in a cruel twist of fate, narrowly missed out on securing a spot in the grand final. The final kick of the semi final decided their fate, highlighting the fine margins that exist in football. It's a testament to their hard work and resilience that they came so close, and their determination will undoubtedly fuel their future success.

Similarly, our U16s faced a challenging journey in the season, reaching the semi-finals but bowing out after a dramatic penalty shootout. This experience will undoubtedly serve as a valuable lesson, teaching them the importance of composure under pressure and the unpredictability of the beautiful game.

The SAP program once again shined due to the club's commitment to developing the young players' technical ability, which shows in their ability to outplay their opponents with Manly United's distinctive brand of football.

Both Manly United and MWFA SAP teams took part in the Sydney FC Cup during the season with some silverware heading back to Cromer Park through the Manly United U11 and U12 teams. All Manly United and MWFA SAP teams in the U11 and U12 competitions performed strongly against some of the best SAP NPL clubs, showcasing their potential and bright futures in the world of football.

In the Senior space, the first grade team found guidance under Patrick Zwaanswijk, a former Ajax and Central Coast Mariners player, who assumed the pivotal role of head coach.

Following an initial period of adjustment, the team exhibited exceptional displays, notably epitomized by a commanding 4-0 victory over this season's champions APIA Leichhardt. This victory, marked by the participation of several promising Manly juniors, underscored the club's remarkable depth.

The U20's squad, in parallel, enjoyed a stellar season, attaining noteworthy outcomes while concurrently nurturing emerging talents, thereby affording them invaluable first-grade exposure. The U20s took part in a Mini World Cup over 10 days at Homebush to assist referees in the lead up to the Women's World Cup and made the Final, going down to Marconi.

The season bore witness to the seamless integration of several Manly juniors into the first-grade playing squad, with Saxon Hillyer securing a first grade contract for his stellar season after cementing himself a position in the starting lineup.

A special thank you to the coaching staff for their unwavering dedication in guiding the gifted young footballers of the Manly United and the MWFA teams. It has been a pleasure working with you all and we are looking forward to continuing to help grow these young men and players we have in the SAP, BYL and AYL teams.

It's evident that this year has been a rollercoaster ride filled with ups and downs, moments of triumph, and heartbreak but it was an incredible journey these young footballers embarked upon.

One of the most fulfilling aspects of our program is the role we play in developing young talent. It's with immense pride that we can say a number of players progressed from the AYL into the BYL and from the BYL into A-League youth teams. This progression is a testament to the coaching staff's dedication and the hard work of these young footballers.

The lessons learned, friendships forged, and skills honed will serve as the foundation for these young footballers as they continue to pursue their dreams on the football pitch.

For some of these players it is into the Manly United senior teams, for others it is into NPL2 clubs and for many it is back into the MWFA system where they continue their football journey back where it started.

The future looks bright, and we can't wait to see what these talented young footballers achieve next.



Jason Bennett
Technical Director - MUFC



Joe Fox Head of Youth Football - MWFA

Manly United FC - Women's Report

2023 saw the Manly United FC women's program field teams in the FNSW NPL Competition in grades 14, 15,16,18, Reserve Grade and First Grade.

This year, all 4 GYL teams finished 5th in a 14-team competition. The U16s missed out by one point on finishing 4th and the U18s missed out by two points on finishing 4th.

We fielded teams in U10, U11, U12, U13 in the FNSW GSAP competitions and under-pinned our GSAP program with 5 x Girls Development squads in grade U9, U10, U11, U12, U13.

13 of the 18-man First Grade squad this year were Manly United juniors and 3 members of the squad have secured W-League contracts with Melbourne City, Western United and Newcastle Jets.

Remy Siemsen (MUFC junior) was selected in the Matildas squad for the camp prior to the WWC and was very unlucky not to make the final cut.

Kahli Johnson was also a full-time scholarship holder with the Future Matildas program and a member of the Young Matildas. She has travelled overseas twice this year to play in all their matches.

Sienna Dale represented Australia in the Junior Matildas and in the final 2 games, of the most recent 3 game tournament in Vietnam, scored all 6 of their goals. She then went on to represent NSW at the National Youth Championships a week later where she was named the Player of the Tournament.

Season 2023 saw the introduction of our Individual Youth Development Program within our GSAP and GYL programs. We were very happy with the outcomes achieved and have plans to continue the program in 2024 with a few tweaks.

Our youth development programs, playing style, fair play, integrity, and facilities are second to none, along with highly qualified, experienced and dedicated coaching staff, which is why we are often referred to as the 'model' women's youth development program in NSW.

Once again, I consider myself fortunate to have held the position of Technical Director of the women's program at Manly United FC this year. Our players are a delight to work with from the SAP and Development Squad programs right through to First Grade.

Most of whom have learnt their trade at MUFC, many from as young as 10.

I know I speak for our coaching staff when I say that we are very fortunate to be charged with the responsibility of developing the best of the best on the peninsula and every year we work harder to do just that, whilst ensuring we have a balanced, nurturing environment where enjoyment and development is paramount, particularly in the youth grades.

Believing in what we do, not veering from the script and working together as a unit is why we are at the top of the women's game in NSW.

This year saw the 8th year of our Girls SAP (Skill Acquisition Program) and our 5th year of the full-time program in grades U10, U11, U12 and U13.

Our Girls SAP program is underpinned by four development squads for players registered in MWFA clubs – U10, U11, U12and U13.

We have a commitment to developing home grown juniors so that our senior squad continues to draw from our youth grades both in the short term and in the future and the Girls SAP is certainly providing the best platform for this to continue.

We are in the business of developing elite footballers for Manly United and beyond, whether that be the W-League or National Teams and I am proud to say we are on track.



Sharon Egger Technical Director - MUFC

Manly United Report

Competition Tables

Pos	Team	Р	W	D	L	Forf.	GF	GA	GD	PTS	Adj.
				Leag	ue - NF	PL 1 NSW	' Men's				
8th	First Grade	30	12	6	12	0	41	43	-2	42	0
7th	U20	30	15	5	10	0	59	42	17	50	0
				Le	ague -	FNSW 1	BYL				
4th	U13's	30	17	4	9	0	63	46	17	55	0
13th	U14's	30	8	3	19	0	40	64	-24	27	0
15th	U15's	30	2	8	20	0	30	84	-54	14	0
2nd	U16's	30	23	4	3	0	76	29	47	73	0
5th	U18's	30	16	4	10	0	56	45	11	52	0
			L	.eague	e - NPL	1 NSW V	Vomen's				
11th	First Grade	26	5	11	10	0	27	35	-8	26	0
7th	Res. Grade	26	12	7	7	0	42	32	10	43	0
				Le	ague -	FNSW 1	GYL				
6th	U14's	26	14	6	6	0	58	26	32	48	0
5th	U15's	26	15	4	7	0	54	24	30	49	0
5th	U16's	26	18	2	6	0	96	28	68	56	0
5th	U18's	26	16	1	9	0	52	32	20	49	0
				L	eague	- FNSW A	AYL				
3rd	U13's	24	15	2	7	0	76	32	44	47	0
5th	U14's	27	15	4	8	0	76	39	37	49	0
3rd	U15's	27	15	4	8	0	52	36	16	49	0
2nd	U16's	27	20	4	3	0	77	33	44	64	0
1st	U18's	24	21	0	3	0	103	26	77	63	0

Club Championship

League	Pos Team	Played	First Grade	20's/Res.	18's	PTS
NPL NSW Men's	6th Manly United FC	60	168	100	N/A	268
NPL NSW Women's	10th Manly United FC	66	64	38	43	145

League	Pos Team	Played	14's	15's	16's	18's	PTS
FNSW BYL 1	10th Manly United FC	120	27	14	73	52	166

Manly United Report - Awards

Age	Coaches Award	Players Player
	Association Youth	
13	Beau Moran (Wakehurst)	Phoenix Trampedach
14	Aureleo Dymock (Pittwater)	Calan Robertson (CC Strikers)
15	Hugo Bakewell (Curl Curl)	Connor Blaxell (Manly United)
16	Benji Cook	Steven Curtis (Forest Killarney)
18	Mattias Wilson-Rynell (Manly Allambie)	Tom Parkes (Brookvale)
	Boys Youth Lea	igue
13	Max Slater (Narrabeen)	Lachlan Kline (BTH)
14	Kaden Shoebridge (Narrabeen)	Miles Milliner (CC Strikers)
15	Jesse Bennett	Will McCreery (Pittwater)
16	Monty Peppel	Jasper Chipman (Wakehurst)
18	Jasper Swadling (Dee Why)	Max Walker (Seaforth)
	Girls Youth Lea	gue
14	Amber Koi (BTH)	Eve Goldsworthy (Manly Allambie)
15	Tara McSorley (CC Strikers)	Ellie Robson (Forest Killarney)
16	Tara Banks (Curl Curl)	Sarah Whelan (BTH)
18	Cara Harris (Mosman)	Halle Smit (Seaforth)
	Manly Warringah FA Skill Acc	quisition Program
9	Charlie Page (Narrabeen)	Alex Hodson (Harbord)
10	Caylem Watson (Forest Killarney)	Leo Young (Forest Killarney)
11	Jack Blair (Harbord)	Pat Yiend (BTH)
12	Zac Lincoln (Manly Vale)	Charlie Plester (Beacon Hill)
	Manly United FC Skill Acqu	uisition Program
9	Kobi Bell (Dee Why)	Zachary Illman (Wakehurst)
10	Mason Bailey (Manly Vale)	Harley Wills (Curl Curl)
11	Blake Whelan (Dee Why)	Sonny Fleming (Manly United)
12	Kody Benoliel (Brookvale)	Jay Rumler (Narrabeen)
	Girls Skill Acquisition	
10	Kaiya Shoebridge (Narrabeen)	N/A
11	Lara Matousek (Forest Killarney)	N/A
12	Holly Sinnott (Avalon)	N/A
13	Evie Murphy (CC Strikers)	N/A
	Senior Men	
1st	Levi Kaye (Pittwater)	Alen Aganovic
20's	Salvatore Ciolino	Stefano Rossello
	Senior Wome	
1st	Phoebe Gilbane	Ruby Jackson
Res.	Leah Burton (Seaforth)	India Horsley (Seaforth)

History of Manly United Directors, Staff & Coaches

	2018	2019	2020	2021	2022	2023
Chairman	Ray Fanning					
Director	Jeff Smit	Jeff Smit	Ian Clarke	Ian Clarke	Ian Clarke	Keith Pester
Director	Ian Clarke	Ian Clarke	Frank Chidiac	Frank Chidiac	Frank Chidiac	Nick Tomaino
Director	Nick Tomaino	Nick Tomaino	Chris Hale	Chris Hale	Chris Hale	Juliette Siemsen
Director	Frank Chidiac	Frank Chidiac	Ken Hutton	Ken Hutton	Ken Hutton	Ken Hutton
Director	Keith Pester	Lee Gregory				
Director	Ken Hutton	Ken Hutton	Elizabeth Rex	Elizabeth Rex	Elizabeth Rex	Tamara Toon
Director	Chris Hale	Chris Hale	Nick Tomaino	Nick Tomaino	Nick Tomaino	Ian Clarke
		Elizabeth Rex	David Wilson	David Wilson	David Wilson	Elizabeth Rex
Director						David Wilson

	2020	2021	2022	2023
Men's Technical Director	Andrew Christensen	Andrew Christensen	Sam Gallagher	Ian Crook/Jason Bennett
Women's Technical Director	Sharon Egger	Sharon Egger	Sharon Egger	Sharon Egger
Head of Football Boys Youth	Joe Fox	Joe Fox	Joe Fox	Joe Fox
Men's First Grade Coach	Adam Griffiths	Adam Griffiths	Adam Griffiths	Patrick Zwaanswijk
Women's First Grade Coach	Tom Hopley	Tom Hopley	Tom Hopley	Tom Hopley
Administrator	Matt Weight	Matt Weight	Isaac Wood	Isaac Wood

Competition Tables

	League - U12/1										
Pos	Team	P	w	D	L	Forf.	GF	GA	GD	PTS	Adj.
1	Manly Vale FC	18	15	3	0	0	44	14	30	48	0
2	BTH Raiders SC	18	11	4	3	0	44	17	27	37	0
3	Saint Augustine's FC	18	10	3	5	0	50	33	17	33	0
4	Wakehurst FC	18	10	3	5	0	45	33	12	33	0
5	Forest Killarney FC	18	8	4	6	0	33	29	4	28	0
6	Brookvale FC	18	8	2	8	0	35	40	-5	26	0
7	Curl Curl FC	18	7	3	8	0	28	23	5	24	0
8	CCStrikers FC	18	4	2	12	0	15	38	-23	14	0
9	Dee Why FC	18	2	2	14	0	9	39	-30	8	0
10	Avalon SC	18	1	2	15	0	18	55	-37	5	0
		Leagu	ıe - U1	2/2							
Pos	Team	Р	W	D	L	Forf.	GF	GA	GD	PTS	Adj.
1	Seaforth FC	18	16	1	1	0	104	8	96	49	0
2	Wakehurst FC	18	14	3	1	0	57	15	42	45	0
3	Manly Allambie United FC	18	9	3	6	0	39	34	5	30	0
4	Mosman FC	18	8	3	7	0	47	39	8	27	0
5	Avalon SC	18	8	2	8	0	36	38	-2	26	0
6	Saint Augustine's FC	18	8	2	8	1	35	38	-3	26	0
7	Narrabeen FC	18	6	3	9	1	36	45	-9	21	0
8	Pittwater RSL FC	18	4	3	11	0	29	48	-19	15	0
9	Forest Killarney FC	18	2	5	11	0	28	71	-43	11	0
10	CC Strikers FC	18	1	3	14	0	16	91	-75	6	0
			ıe - U1	2/3							
Pos	Team	Р	W	D	L	Forf.	GF	GA	GD	PTS	Adj.
1	Seaforth FC	11	11	0	0	0	92	6	86	33	0
2	Mosman FC	11	10	0	1	0	104	9	95	30	0
3	CC Strikers FC	11	8	0	3	0	45	19	26	24	0
4	Curl Curl FC	11	8	0	3	0	40	17	23	24	0
5	BTH Raiders SC	11	8	0	3	0	41	19	22	24	0
6	Wakehurst FC	11	5	1	5	0	13	30	-17	16	0
7	Brookvale FC	11	5	0	6	0	14	41	-27	15	0
8	Pittwater RSL FC	11	2	3	6	0	10	41	-31	9	0
9	Narrabeen FC	11	2	0	9	1	12	41	-29	6	0
10	Manly Vale FC	11	2	1	8	0	10	61	-51	5	-2
11	Forest Killarney FC	11	1	1	9	0	12	63	-51	4	0
12	Avalon SC	11	0	2	9	0	9	55	-46	2	0

League -	U1:	2/3	Spli	t A								
Team	Р	w	D	L	Forf.	GF	GA	GD	PTS	Adj.		
Mosman FC	5	5	0	0	0	123	11	112	45	0		
Seaforth FC	5	3	1	1	0	109	9	100	43	0		
CC Strikers FC	5	3	1	1	0	60	27	33	34	0		
Curl Curl FC	5	2	0	3	0	51	29	22	30	0		
BTH Raiders SC	5	1	0	4	0	45	39	6	27	0		
Wakehurst FC	5	0	0	5	0	14	52	-38	16	0		
League - U12/3 Split B												
Team	Р	W	D	L	Forf.	GF	GA	GD	PTS	Adj.		
Brookvale FC	5	3	2	0	0	22	44	-22	26	0		
Pittwater RSL FC	5	2	0	3	0	21	48	-27	15	0		
Narrabeen FC	5	2	1	2	0	21	50	-29	12	0		
Manly Vale FC	5	3	0	2	0	18	67	-49	12	0		
Avalon SC	5	2	1	2	0	15	64	-49	9	0		
Forest Killarney FC	5	1	0	4	1	16	75	-59	7	0		
League - U12/4												
Team	Р	W	D	L	Forf.	GF	GA	GD	PTS	Adj.		
Harbord FC	12	11	0	1	0	45	6	39	33	0		
Seaforth FC	12	10	0	2	0	67	16	51	30	0		
Mosman FC	12	6	2	4	0	37	36	1	20	0		
Forest Killarney FC	12	5	2	5	0	26	35	-9	17	0		
CC Strikers FC	12	2	2	8	0	17	39	-22	8	0		
Wakehurst FC	12	2	2	8	1	19	50	-31	8	0		
	12	1	2	9	2	12	41	-29	3	-2		
										0		
										0		
-										0		
					U	U	U	-10	U	0		
					Fort	CE	CA.	CD.	DTC	۸di		
										0		
										0		
	Mosman FC Seaforth FC CC Strikers FC Curl Curl FC BTH Raiders SC Wakehurst FC League - Team Brookvale FC Pittwater RSL FC Narrabeen FC Manly Vale FC Avalon SC Forest Killarney FC League Team Harbord FC Seaforth FC Mosman FC Forest Killarney FC CC Strikers FC Wakehurst FC Manly Allambie United FC League Team Harbord FC Seaforth FC Mosman FC Forest Killarney FC CC Strikers FC Wakehurst FC Manly Allambie United FC League Team Harbord FC Seaforth FC Mosman FC Forest Killarney FC Mosman FC	Team P Mosman FC 5 Seaforth FC 5 CC Strikers FC 5 Curl Curl FC 5 BTH Raiders SC 5 Wakehurst FC 5 Wakehurst FC 5 Pittwater RSL FC 5 Narrabeen FC 5 Manly Vale FC 5 Avalon SC 5 Forest Killarney FC 5 Team P Harbord FC 12 Seaforth FC 12 Mosman FC 12 Forest Killarney FC 12 Wakehurst FC 12 Manly Allambie United FC 12 Team P Harbord FC 3 Seaforth FC 3 Seaforth FC 3 Seaforth FC 3 Mosman FC 3 Forest Killarney FC 3 Mosman FC 3 Forest Killarney FC 3 Mosman FC 3	Team P W Mosman FC 5 5 Seaforth FC 5 3 CCC Strikers FC 5 3 Curl Curl FC 5 2 BTH Raiders SC 5 1 Wakehurst FC 5 0 League - U12/3 Team P W Brookvale FC 5 2 Narrabeen FC 5 2 Manly Vale FC 5 2 Avalon SC 5 2 Forest Killarney FC 5 1 League - U12 1 1 Seaforth FC 12 1 Mosman FC 12 1 Forest Killarney FC 12 2 Wakehurst FC 12 2 Manly Allambie United FC 12 1 Team P W Harbord FC 3 3 Seaforth FC 3 3 Seaforth FC 3 1 Mosman FC 3 1 Forest Killarn	Team P W D Mosman FC 5 5 0 Seaforth FC 5 3 1 CC Strikers FC 5 3 1 Curl Curl FC 5 2 0 BTH Raiders SC 5 1 0 Wakehurst FC 5 0 0 League - U12/3 Sptit Team P W D Brookvale FC 5 3 2 Pittwater RSL FC 5 2 0 Narrabeen FC 5 2 1 Manly Vale FC 5 2 1 Avalon SC 5 2 1 Forest Killarney FC 5 1 0 League - U12/4 Team P W D Harbord FC 12 2 2 Castrikers FC 3 3 0	Mosman FC 5 5 0 0 Seaforth FC 5 3 1 1 CC Strikers FC 5 3 1 1 Curl Curl FC 5 2 0 3 BTH Raiders SC 5 1 0 4 Wakehurst FC 5 1 0 4 Wakehurst FC 5 3 2 0 Brookvale FC 5 3 2 0 Pittwater RSL FC 5 2 1 2 Narrabeen FC 5 2 1 2 Manly Vale FC 5 3 0 2 Avalon SC 5 2 1 2 Forest Killarney FC 5 1 0 4 Harbord FC 12 11 0 1 Seaforth FC 12 12 2 2 Mosman FC 12 2 2 3 Wakehurst FC 12 2 2 3 Manly Allambie United FC 12	Team P W D L Forf. Mosman FC 5 5 0 0 0 Seaforth FC 5 3 1 1 0 CC Strikers FC 5 2 0 3 0 BTH Raiders SC 5 1 0 4 0 Wakehurst FC 5 0 0 5 0 Wakehurst FC 5 3 2 0 0 Brookvale FC 5 3 2 0 0 Pittwater RSL FC 5 2 1 2 0 Narrabeen FC 5 2 1 2 0 Manly Vale FC 5 3 0 2 0 Avalon SC 5 2 1 2 0 Forest Killarney FC 12 1 0 1 0 Beaforth FC 12 1 0 1 0 0	Team P W D L Forf. GF Mosman FC 5 5 0 0 123 Seaforth FC 5 3 1 1 0 109 CC Strikers FC 5 3 1 1 0 60 Curl Curl FC 5 2 0 3 0 51 BTH Raiders SC 5 1 0 4 0 45 Wakehurst FC 5 0 0 5 0 14 League - U12/3 Spitter Team P W D L Forf. GF Brookvale FC 5 3 2 0 0 2 2 Pittwater RSL FC 5 3 0 2 0 12 Mary Spitter FC 5 3 0 2 0 18 Avalon SC 5 1 0 1 0 4 </td <td>Team P W D L Forf. GF GA Mosman FC 5 5 0 0 123 11 Seaforth FC 5 3 1 1 0 109 9 CC Strikers FC 5 3 1 1 0 60 27 Curl Curl FC 5 2 0 3 0 51 29 BTH Raiders SC 5 1 0 4 0 45 39 Wakehurst FC 5 1 0 6 5 0 14 52 League - U12/3 5 0 0 22 4 Pittwater RSL FC 5 3 2 0 0 22 4 Pittwater RSL FC 5 3 0 2 0 15 6 Avalon SC 5 1 0 4 1 16 75 Feam P<</td> <td>Team P W D L Forf. GF GA GD Mosman FC 5 5 0 0 0 123 11 112 Seaforth FC 5 3 1 1 0 60 27 33 Curl Curl FC 5 3 1 1 0 60 27 33 Curl Curl FC 5 3 1 0 4 0 45 39 6 Wakehurst FC 5 2 0 1 4 52 -38 League - U12/3 SU1 5 0 1 4 52 -38 League - U12/3 SU1 5 0 0 2 4 -22 Transition of State Stat</td> <td>Team P W D L Forf. GF GA DD PTS Mosman FC 5 5 0 0 0 123 11 112 45 Seaforth FC 5 3 1 1 0 60 27 33 34 CC Strikers FC 5 3 1 1 0 60 27 33 34 Curl Curl FC 5 2 0 3 0 51 29 22 30 BTH Raiders SC 5 1 0 4 0 45 39 6 27 Wakehurst FC 5 0 0 5 0 0 4 5 2 2 6 PTS Teague - U12/4 1 0 0 0 0 2 44 -22 2 6 Pittwater RSL FC 5 2 2 0 0 5 6</td>	Team P W D L Forf. GF GA Mosman FC 5 5 0 0 123 11 Seaforth FC 5 3 1 1 0 109 9 CC Strikers FC 5 3 1 1 0 60 27 Curl Curl FC 5 2 0 3 0 51 29 BTH Raiders SC 5 1 0 4 0 45 39 Wakehurst FC 5 1 0 6 5 0 14 52 League - U12/3 5 0 0 22 4 Pittwater RSL FC 5 3 2 0 0 22 4 Pittwater RSL FC 5 3 0 2 0 15 6 Avalon SC 5 1 0 4 1 16 75 Feam P<	Team P W D L Forf. GF GA GD Mosman FC 5 5 0 0 0 123 11 112 Seaforth FC 5 3 1 1 0 60 27 33 Curl Curl FC 5 3 1 1 0 60 27 33 Curl Curl FC 5 3 1 0 4 0 45 39 6 Wakehurst FC 5 2 0 1 4 52 -38 League - U12/3 SU1 5 0 1 4 52 -38 League - U12/3 SU1 5 0 0 2 4 -22 Transition of State Stat	Team P W D L Forf. GF GA DD PTS Mosman FC 5 5 0 0 0 123 11 112 45 Seaforth FC 5 3 1 1 0 60 27 33 34 CC Strikers FC 5 3 1 1 0 60 27 33 34 Curl Curl FC 5 2 0 3 0 51 29 22 30 BTH Raiders SC 5 1 0 4 0 45 39 6 27 Wakehurst FC 5 0 0 5 0 0 4 5 2 2 6 PTS Teague - U12/4 1 0 0 0 0 2 44 -22 2 6 Pittwater RSL FC 5 2 2 0 0 5 6		

		Le	ague	- U	12/5						
Pos	Team	Р	W	D	L	Forf.	GF	GA	GD	PTS	Adj.
1	Beacon Hill FC	15	14	1	0	0	81	9	72	43	0
2	Mosman FC	15	11	2	2	0	39	10	29	35	0
3	CC Strikers FC	15	5	1	9	0	28	46	-18	16	0
4	Wakehurst FC	15	5	0	10	0	21	41	-20	15	0
5	BTH Raiders SC	15	3	4	8	0	24	52	-28	13	0
6	Saint Augustine's FC	15	2	2	11	0	20	55	-35	8	0
		Lea	gue ·	- U1	2/5 A	\					
Pos	Team	Р	W	D	L	Forf.	GF	GA	GD	PTS	Adj.
1	Mosman FC	3	2	1	0	0	9	0	9	7	0
2	Beacon Hill FC	3	2	1	0	0	9	1	8	7	0
3	Wakehurst FC	3	1	0	2	0	2	12	-10	3	0
4	CC Strikers FC	3	0	0	3	0	0	7	-7	0	0
		Lea	gue ·	- U1	2/5 B	}					
Pos	Team	P	W	D	L	Forf.	GF	GA	GD	PTS	Adj.
1	BTH Raiders SC	1	0	1	0	0	2	2	0	1	0
2	Saint Augustine's FC	1	0	1	0	0	2	2	0	1	0
		Le	ague	- U	13/1						
Pos	Team	Р	W	D	L	Forf.	GF	GA	GD	PTS	Adj.
1	BTH Raiders SC	16	13	2	1	0	59	10	49	41	0
2	Dee Why FC	16	12	3	1	0	51	18	33	39	0
3	Narrabeen FC	16	11	1	4	0	44	28	16	34	0
4	CC Strikers FC	16	8	2	6	0	33	17	16	26	0
5	Wakehurst FC	16	8	1	7	0	27	25	2	25	0
6	Harbord FC	16	6	0	10	0	39	34	5	18	0
7	Forest Killarney FC	16	3	1	12	0	18	36	-18	10	0
8	Curl Curl FC	16	3	0	13	2	7	53	-46	9	0
9	Seaforth FC	16	3	0	13	0	15	72	-57	9	0
			ague								
	Team	Р	W	D	L	Forf.	GF	GA	GD	PTS	Adj.
1	Pittwater RSL FC A	18	17	1	0	0	87	24	63	52	0
2	Wakehurst FC	18	15	1	2	0	77	27	50	46	0
3	Brookvale FC	18	12	2	4	1	57	30	27	38	0
4	BTH Raiders SC	18	10	1	7	0	42	29	13	31	0
5	Mosman FC	18	8	1	9	0	37	49	-12	25	0
6	CC Strikers FC	18	6	2	10	0	32	49	-17	20	0
7	Harbord FC	18	4	3	11	0	32	47	-15	15	0
8	Dee Why FC	18	5	0	13	0	24	52	-28	15	0
9	Pittwater RSL FC B	18	4	1	13	2	31	76	-45	11	-2
10	Forest Killarney FC	18	3	0	15	0	26	62	-36	9	0

	League - U13/2												
Pos	Team	P	W	D	L	Forf.	GF	GA	GD	PTS	Adj.		
1	Pittwater RSL FC A	18	17	1	0	0	87	24	63	52	0		
2	Wakehurst FC	18	15	1	2	0	77	27	50	46	0		
3	Brookvale FC	18	12	2	4	1	57	30	27	38	0		
4	BTH Raiders SC	18	10	1	7	0	42	29	13	31	0		
5	Mosman FC	18	8	1	9	0	37	49	-12	25	0		
6	CC Strikers FC	18	6	2	10	0	32	49	-17	20	0		
7	Harbord FC	18	4	3	11	0	32	47	-15	15	0		
8	Dee Why FC	18	5	0	13	0	24	52	-28	15	0		
9	Pittwater RSL FC B	18	4	1	13	2	31	76	-45	11	-2		
10	Forest Killarney FC	18	3	0	15	0	26	62	-36	9	0		
			Leag	(ue	- U13	/3							
Pos	Team	P	W	D	L	Forf.	GF	GA	GD	PTS	Adj.		
1	Avalon SC	18	15	3	0	0	106	11	95	48	0		
2	Wakehurst FC	18	13	3	2	0	45	11	34	42	0		
3	Beacon Hill FC	18	12	3	3	0	79	30	49	39	0		
4	Pittwater RSL FC	18	9	2	7	0	46	53	-7	29	0		
5	Seaforth FC	18	8	4	6	1	47	33	14	28	0		
6	Mosman FC	18	7	2	9	0	51	53	-2	23	0		
7	Manly Allambie United FC	18	4	4	10	0	30	59	-29	16	0		
8	Narrabeen FC	18	4	1	13	0	36	67	-31	13	0		
9	CC Strikers FC	18	3	2	13	0	12	73	-61	11	0		
10	Forest Killarney FC	18	2	2	14	2	26	88	-62	6	-2		
					- U13								
	Team	Р	W	D	L	Forf.	GF	GA	GD	PTS	Adj.		
1	Manly Vale FC	14	12	2	0	0	69	8	61	38	0		
2	Harbord FC	14	9	2	3	0	51	20	31	29	0		
3	Seaforth FC	14	8	2	4	0	50	23	27	26	0		
4	Pittwater RSL FC	14	8	2	4	0	50	28	22	26	0		
5	Avalon SC	14	8	1	5	0	48	22	26	25	0		
6	Wakehurst FC	14	2	1	11	1	21	63	-42	7	0		
7	Curl Curl FC	14	2	0	12	0	16	90	-74	6	0		
8	Brookvale FC	14	1	2	11	2	11	62	-51	5	0		
Do	Tabu				U13/		OF	0.1	OB	DTO	A ali		
	Team Manly Valo FC	P	W	D	L	Forf.	GF 12	GA	GD	PTS	Adj.		
1	Manly Vale FC	3	2	1	0	0	12	3	9	7	0		
2	Harbord FC	3	2	0	1	0	13	6	7	6	0		
3	Seaforth FC	3	1	0	2	1	3	9	-6 10	3	0		
4	Pittwater RSL FC	3	0	1	2	0	2	12	-10	1	0		

		League	- U1	3/4	В						
Pos	Team	Р	w	D	L	Forf.	GF	GA	GD	PTS	Adj.
1	Avalon SC	3	3	0	0	0	18	3	15	9	0
2	Curl Curl FC	3	1	1	1	0	3	4	-1	4	0
3	Wakehurst FC	3	1	1	1	0	5	11	-6	4	0
4	Brookvale FC	3	0	0	3	0	1	9	-8	0	0
		League	e - U	14/	1						
Pos	Team	P	W	D	L	Forf.	GF	GA	GD	PTS	Adj.
1	CC Strikers FC	12	11	0	1	0	39	14	25	33	0
2	Wakehurst FC	12	7	2	3	0	24	16	8	23	0
3	Saint Augustine's FC	12	7	0	5	0	25	18	7	21	0
4	Forest Killarney FC	12	4	3	5	0	23	18	5	15	0
5	Dee Why FC	12	3	3	6	0	10	18	-8	12	0
6	Pittwater RSL FC	12	3	0	9	0	16	32	-16	9	0
7	Curl Curl FC	12	1	4	7	1	14	35	-21	7	0
		League	- U1	4/1	Α						
Pos	Team	Р	W	D	L	Forf.	GF	GA	GD	PTS	Adj.
1	CC Strikers FC	3	3	0	0	0	5	1	4	9	0
2	Wakehurst FC	3	1	1	1	0	7	3	4	4	0
3	Saint Augustine's FC	3	1	1	1	0	3	2	1	4	0
4	Forest Killarney FC	3	0	0	3	1	0	9	-9	0	0
		League	- U1	4/1	В						
Pos	Team	Р	W	D	L	Forf.	GF	GA	GD	PTS	Adj.
1	Curl Curl FC	2	2	0		0	6	4	2	6	0
2	Pittwater RSL FC	2	0	1	1	0	3	4	-1	1	0
3	Dee Why FC	2	0	1	1	0	1	2	-1	1	0
		League									
	Team	P	W		L	Forf.	GF	GA	GD	PTS	Adj.
1	CC Strikers FC	18	16	1	1	0	59	6	53	49	0
2	Wakehurst FC A	18	12	3	3	0	41	15	26	39	0
3	Saint Augustine's FC	18	12	1	5	0	53	20	33	37	0
4	Avalon SC	18	9	7	2	0	40	21	19	34	0
5	Seaforth FC	18	8	4	6	0	38	26	12	28	0
6	Wakehurst FC B	18	7	3	8	0	28	27	1	24	0
7	Manly Allambie United FC	18	5	2	11	0	34	55	-21	17	0
8	Forest Killarney FC	18	4	4	10	1	37	55	-18	16	0
9	Pittwater RSL FC	18	2	2	14	0	25	78	-53	8	0
10	Harbord FC	18	1	1	16	1	9	61	-52	4	0

Pos Team				Lea	ague	e - l	J14,	/3							
2 Manty Vale FC 3 Saint Augustine's FC A 18 13 1 4 0 66 23 43 40 0 4 Forest Killarney FC B 18 12 3 3 0 79 19 60 39 0 5 Forest Killarney FC A 18 9 0 9 0 44 42 2 27 7 0 6 Dee Why FC 18 7 2 9 0 46 41 5 23 0 20 -1 8 Mosman FC 18 8 3 9 1 31 61 -30 20 -1 8 Mosman FC 18 3 0 15 1 9 98 -89 9 0 10 Saint Augustine's FC B 18 2 1 15 0 16 113 -97 7 0	Pos	Team	Р						GF	GA	GD	PTS	Adj.		
3 Saint Augustine's FC A 18 13 1 4 0 66 23 43 40 0 0 4 Forest Killarney FC B 18 12 3 3 0 79 19 60 39 0 5 Forest Killarney FC A 18 9 0 9 0 44 42 2 2 27 0 6 Dee Why FC 18 7 2 9 0 46 41 5 23 0 1 7 Narrabeen FC 18 6 3 9 1 31 61 -30 20 -1 8 Mosman FC 18 3 3 12 0 26 52 -26 12 0 9 Avaton SC 18 3 0 15 1 9 98 -89 9 0 10 Saint Augustine's FC B 18 2 1 15 0 16 113 -97 7 0 10 Saint Augustine's FC B 18 2 1 15 0 16 113 -97 7 0 10 Saint Augustine's FC B 14 11 2 1 0 56 18 38 35 0 2 C C Strikers FC A 14 11 2 1 0 56 18 38 35 0 3 BTH Raiders SC 14 9 2 3 0 45 26 19 29 0 4 4 C Strikers FC B 14 6 4 4 0 43 26 17 22 0 5 5 5 Makehurst FC 14 1 1 1 12 0 2 1 61 -40 4 0 0 4 0 0 1 1 1 1 1 1 1 1 1 1 1 1 1	1	CC Strikers FC	18		14	1	3	0	93	20	73	43	0		
4 Forest Killarney FC B 18 12 3 3 0 79 19 60 39 0 5 Forest Killarney FC A 18 9 0 9 0 44 42 2 2 27 0 6 Dee Why FC 18 7 2 9 0 46 41 5 23 0 7 Narrabeen FC 18 6 3 9 1 31 61 -30 20 -1 8 Mosman FC 18 3 0 15 1 9 98 -89 9 0 10 Saint Augustine's FC B 18 2 1 15 0 16 113 -97 7 0 League - U14/4 Pos Team P W D L Forf. GF GA GD PTS Adj. 5 Wakehurst FC 14 1 1 2 1 0 56 18 38 35 0 2 CC Strikers FC B 14 6 4 4 0 43 26 17 22 0 6 Saint Augustine's FC B 14 1 1 2 0 21 61 -40 4 0 8 Dee Why FC 14 1 1 12 0 21 67 1 -55 4 0 8 Dee Why FC 14 1 1 12 0 21 67 1 -55 4 0 1 CS Strikers FC B 14 1 1 2 0 2 1 67 1 -55 4 0 2 CC Strikers FC B 14 1 1 1 2 0 2 1 6 1 -40 4 0 4 CC Strikers FC B 14 1 1 1 1 1 1 1 1 1 1 1 1 1 1 1 1 1	2	Manly Vale FC	18		14	0	4	0	85	26	59	42	0		
5 Forest Killarney FC A 18 9 0 9 0 44 42 2 2 27 0 6 Dee Why FC 18 7 2 9 0 46 41 5 23 0 7 Narrabeen FC 18 6 3 9 1 31 61 -30 20 -1 8 Mosman FC 18 3 3 12 0 26 52 -26 12 0 9 Avalon SC 18 3 0 15 1 9 98 -89 9 0 10 Saint Augustine's FC B 18 2 1 15 0 16 113 -97 7 0 10 Saint Augustine's FC B 18 2 1 15 0 56 18 38 35 0 1 15 1 9 98 8 -89 9 0 0 10 Saint Augustine's FC B 18 2 1 10 0 56 18 38 35 0 1 1 10 Saint Augustine's FC B 18 10 10 56 18 38 35 0 1 1 10 0 56 18 38 35 0 1 1 10 0 56 18 38 35 0 1 1 10 0 56 18 38 35 0 1 1 1 1 1 1 1 1 1 1 1 1 1 1 1 1 1 1	3	Saint Augustine's FC A	18		13	1	4	0	66	23	43	40	0		
6 Dee Why FC	4	Forest Killarney FC B	18		12	3	3	0	79	19	60	39	0		
7 Narrabeen FC	5	Forest Killarney FC A	18		9	0	9	0	44	42	2	27	0		
8 Mosman FC	6	Dee Why FC	18		7	2	9	0	46	41	5	23	0		
9 Avalon SC 18 3 0 15 1 9 98 -89 9 0 10 Saint Augustine's FC B 18 2 1 15 0 16 113 -97 7 0 League - U14/4	7	Narrabeen FC	18		6	3	9	1	31	61	-30	20	-1		
Name	8	Mosman FC	18		3	3	12	0	26	52	-26	12	0		
Pos Team	9	Avalon SC	18		3	0	15	1	9	98	-89	9	0		
Pos Team	10	Saint Augustine's FC B	18		2	1	15	0	16	113	-97	7	0		
1 Seaforth FC				Lea	ague	e - L	J14	/4							
2 CC Strikers FC A 14 10 2 2 0 51 20 31 32 0 3 BTH Raiders SC 14 9 2 3 0 45 26 19 29 0 4 CC Strikers FC B 14 6 4 4 0 43 26 17 22 0 5 Wakehurst FC 14 7 1 6 0 41 29 12 22 0 6 Saint Augustine's FC 14 4 1 9 1 27 49 -22 13 0 7 Pittwater RSL FC 14 1 1 12 0 21 61 -40 4 0 8 Dee Why FC 14 1 1 12 2 16 71 -55 4 0 8 Dee Why FC 3 2 1 0 0 6 <	Pos	Team	Р	W	D	L	F	orf.	GF	GA	GD	PTS	Adj.		
3 BTH Raiders SC 14 9 2 3 0 45 26 19 29 0 4 CC Strikers FC B 14 6 4 4 0 43 26 17 22 0 5 Wakehurst FC 14 7 1 6 0 41 29 12 22 0 6 Saint Augustine's FC 14 4 1 9 1 27 49 -22 13 0 7 Pittwater RSL FC 14 1 1 12 0 21 61 -40 4 0 8 Dee Why FC 14 1 1 12 2 16 71 -55 4 0 League - U14/4 A Pos Team P W D L Forf. GF GA GD PTS Adj. 1 CC Strikers FC A 3 2 1 0 0 6 2 4 7 0 3 CC Strikers FC B 3 1 0 2 0 3 4 -1 3 0 4 Seaforth FC 3 1 0 2 0 3 6 -3 3 0 League - U14/1 B Pos Team P W D L Forf. GF GA GD PTS Adj. League - U14/1 B Pos Team P W D L Forf. GF GA GD PTS Adj. League - U14/1 B Pos Team P W D L Forf. GF GA GD PTS Adj. League - U14/1 B Pos Team P W D L Forf. GF GA GD PTS Adj. League - U14/1 B Pos Team P W D L Forf. GF GA GD PTS Adj. 1 Curl Curl FC 2 2 0 0 0 0 6 4 2 6 0 2 Pittwater RSL FC 2 0 1 1 0 0 3 4 -1 1 0 3 Dee Why FC 2 0 1 1 0 1 2 -1 1 0 League - U15/1 Pos Team P W D L Forf. GF GA GD PTS Adj. 1 Forest Killarney FC 16 13 2 1 1 65 14 51 41 0 2 BTH Raiders SC 16 10 4 2 0 59 21 38 34 0 3 CC Strikers FC A 16 11 1 4 0 42 17 25 34 0 4 Saint Augustine's FC 16 10 3 3 0 47 29 18 33 0 5 Curl Curl FC 16 5 6 5 0 32 24 8 21 0 6 Wakehurst FC 16 4 2 10 0 30 50 -20 14 0 7 Narrabeen FC 16 3 4 9 0 11 41 -30 13 0	1	Seaforth FC	14	11	2	1		0	56	18	38	35	0		
4 CC Strikers FC B 14 6 4 4 0 43 26 17 22 0 5 Wakehurst FC 14 7 1 6 0 41 29 12 22 0 6 Saint Augustine's FC 14 4 1 9 1 27 49 -22 13 0 7 Pittwater RSL FC 14 1 1 12 0 21 61 -40 4 0 League - U14/4 A PW D L Forf. GF GA GD PTS Adj. 1 CC Strikers FC A 3 2 1 0 0 6 2 4 7 0 2 BTH Raiders SC 3 1 1 0 4 4 0 4 0 4 0 4 0 4 0 4 0 4 0 4 0 4 0 4 0 4 0<	2	CC Strikers FC A	14	10	2	2		0	51	20	31	32	0		
5 Wakehurst FC 14 7 1 6 0 41 29 12 22 0 6 Saint Augustine's FC 14 4 1 9 1 27 49 -22 13 0 7 Pittwater RSL FC 14 1 1 12 0 21 61 -40 4 0 League - U14/4A P W D L Forf. GF GA GD PTS Adj. 1 CC Strikers FC A 3 2 1 0 6 2 4 7 0 2 BTH Raiders SC 3 1 1 0 4 4 0 4 0 3 1 0 2 0 3 4 -1 3 0 League - U14/1B Post Team P W D L Forf. GF GA GD PTS Adj. 1 Curl Curl FC 2 2 0 0 6 4 2 6 0	3	BTH Raiders SC	14	9	2	3		0	45	26	19	29	0		
6 Saint Augustine's FC 14 4 1 9 1 27 49 -22 13 0 7 Pittwater RSL FC 14 1 1 1 12 0 21 61 -40 4 0 8 Dee Why FC 14 1 1 12 2 16 71 -55 4 0 League - U14/4 A Pos Team P W D L Forf. GF GA GD PTS Adj. 1 CC Strikers FC A 3 2 1 0 0 6 2 4 7 0 3 CC Strikers FC B 3 1 0 2 0 3 4 -1 3 0 4 Seaforth FC 3 1 0 2 0 3 6 -3 3 0 League - U14/1 B Pos Team P W D L Forf. GF GA GD PTS Adj. 1 Curl Curl FC 2 2 0 0 0 6 4 2 6 0 2 Pittwater RSL FC 2 0 1 1 0 3 4 -1 1 0 3 Dee Why FC 2 0 1 1 0 1 2 -1 1 0 3 Dee Why FC 2 0 1 1 0 1 2 -1 1 0 League - U15/1 Pos Team P W D L Forf. GF GA GD PTS Adj. 1 Forest Killarney FC 16 13 2 1 1 65 14 51 41 0 2 BTH Raiders SC 16 10 4 2 0 59 21 38 34 0 3 CC Strikers FC A 16 11 1 4 0 42 17 25 34 0 4 Saint Augustine's FC 16 10 3 3 0 47 29 18 33 0 5 Curl Curl FC 16 5 6 5 0 32 24 8 21 0 6 Wakehurst FC 16 4 2 10 0 30 50 -20 14 0 7 Narrabeen FC 16 3 4 9 0 11 41 -30 13 0	4	CC Strikers FC B	14	6	4	4		0	43	26	17	22	0		
7 Pittwater RSL FC 14 1 1 12 0 21 61 -40 4 0 League - U14/4 A Pos Team P W D L Forf. GF GA GD PTS Adj. 1 CC Strikers FC A 3 2 1 0 0 6 2 4 7 0 2 BTH Raiders SC 3 1 1 1 0 4 4 0 4 0 4 Seaforth FC 3 1 0 2 0 3 6 -3 3 0 League - U14/1 B Pos Team PWD DLForf. GF GA GD PTS Adj. 1 Curl Curl FC 2 2 0 0 6 4 2 6 0 2 Pittwater RSL FC 2 0 1 1 0 1 2 -1 1 0 League - U15/1 Pos Team PWD	5	Wakehurst FC	14	7	1	6		0	41	29	12	22	0		
Real Dee Why FC	6	Saint Augustine's FC	14	4	1	9		1	27	49	-22	13	0		
CC Strikers FC A 3 2 1 0 0 6 2 4 7 0	7	Pittwater RSL FC	14	1	1	12	2	0	21	61	-40	4	0		
Pos Team P W D L Forf. GF GA GD PTS Adj. 1 CC Strikers FC A 3 2 1 0 0 6 2 4 7 0 2 BTH Raiders SC 3 1 1 1 0 4 4 0 4 0 3 1 0 2 0 3 4 -1 3 0 League - U14/1 B Pos Team PWD DLForf. GF GA GD PTS Adj. 1 Curl Curl FC 2 2 0 0 6 4 2 6 0 2 Pittwater RSL FC 2 0 1 1 0 3 4 -1 1 0 League - U15/1 Pos Team PWD DLForf. GF GA GD PTS Adj. 1 Forest Killarney FC 16 13 2 1	8	Dee Why FC	14	1	1	12	2	2	16	71	-55	4	0		
1 CC Strikers FC A 3 2 1 0 0 6 2 4 7 0 2 BTH Raiders SC 3 1 1 1 0 4 4 0 4 0 3 1 0 2 0 3 4 -1 3 0 League - U14/1 B Pos Team PWD L Forf. GF GA GD PTS Adj. 1 Curl Curl FC 2 2 0 0 6 4 2 6 0 2 Pittwater RSL FC 2 0 1 1 0 1 2 -1 1 0 Jean Why FC 2 0 1 1 0 1 2 -1 1 0 League - U15/1 Pos Team PWD L Forf. GF GA GD PTS Adj. 1 1 0 1 2 -1 1 0 2 0 1 1 0 1 2 -1 1 0		League - U14/4 A													
2 BTH Raiders SC 3 1 1 1 0 4 4 0 4 0 3 CC Strikers FC B 3 1 0 2 0 3 4 -1 3 0 4 Seaforth FC 3 1 0 2 0 3 6 -3 3 0 League - U14/1 B Post Team PWD DL Forf. GF GA GD PTS Adj. 1 Curl Curl FC 2 2 0 0 0 6 4 2 6 0 2 2 0 1 1 0 3 4 -1 1 0 3 Dee Why FC 2 0 1 1 0 1 2 -1 1 0 League - U15/1 Post Why FC 2 0 1 1 0 1 2 -1 1 0 1 4 1 <th>Pos</th> <th></th> <th></th> <th></th> <th>D</th> <th>L</th> <th>F</th> <th></th> <th>GF</th> <th></th> <th></th> <th>PTS</th> <th>Adj.</th>	Pos				D	L	F		GF			PTS	Adj.		
3 CC Strikers FC B 3 1 0 2 0 3 4 -1 3 0 4 Seaforth FC 3 1 0 2 0 3 6 -3 3 0 League - U14/1 B				2	1	0						-			
4 Seaforth FC 3 1 0 2 0 3 6 -3 3 0 League - U14/1 B Pos Team P W D L Forf. GF GA GD PTS Adj. 1 Curl Curl FC 2 2 0 0 0 0 6 4 2 6 0 2 Pittwater RSL FC 2 0 1 1 0 3 4 -1 1 0 3 Dee Why FC 2 0 1 1 0 1 2 -1 1 0 League - U15/1 P W D L Forf. GF GA GD PTS Adj. 1 Forest Killarney FC 16 13 2 1 1 65 14 51 41 0 2 BTH Raiders SC 16 10 4 2 0 59 21 38 34 0 3 CC Strikers FC A 16 11 1 4 0 42 17 25 34 0 4 Saint Augustine's FC 16 10 3 3 0 47 29 18 33 0 5 Curl Curl FC 16 5 6 5 0 32 24 8 21 0 6 Wakehurst FC 16 3 4 9 0 11 41 -30 13 0				1	-	-				4	0				
League - U14/1 B Pos Team P W D L Forf. GF GA GD PTS Adj. 1 Curl Curl FC 2 2 0 0 0 6 4 2 6 0 2 Pittwater RSL FC 2 0 1 1 0 3 4 -1 1 0 3 Dee Why FC 2 0 1 1 0 1 2 -1 1 0 League - U15/1 League - U15/1 Pos Team P W D L Forf. GF GA GD PTS Adj. 1 Forest Killarney FC 16 13 2 1 1 65 14 51 41 0 2 BTH Raiders SC 16 10 4 2 0 59 21 38 34 0															
Pos Team P W D L Forf. GF GA GD PTS Adj. 1 Curl Curl FC 2 2 0 0 6 4 2 6 0 2 Pittwater RSL FC 2 0 1 1 0 3 4 -1 1 0 3 Dee Why FC 2 0 1 1 0 1 2 -1 1 0 League - U15/1 P W D L Forf. GF GA GD PTS Adj. 1 Forest Killarney FC 16 13 2 1 1 65 14 51 41 0 2 BTH Raiders SC 16 10 4 2 0 59 21 38 34 0 3 CC Strikers FC A 16 11 1 4 0 42 17 25 34 0 4 Saint Augustine's FC	4	Seaforth FC							3	6	-3	3	0		
1 Curl Curl FC 2 2 0 0 6 4 2 6 0 2 Pittwater RSL FC 2 0 1 1 0 3 4 -1 1 0 3 Dee Why FC 2 0 1 1 0 1 2 -1 1 0 4 Eague - U15/1 P W D L Forf. GF GA GD PTS Adj. 1 Forest Killarney FC 16 13 2 1 1 65 14 51 41 0 2 BTH Raiders SC 16 10 4 2 0 59 21 38 34 0 3 CC Strikers FC A 16 11 1 4 0 42 17 25 34 0 4 Saint Augustine's FC 16 10 3 3 0 47 29 18 33 0 5 Curl Curl FC 16 5		_							0.5		0.0	576			
2 Pittwater RSL FC 2 0 1 1 0 3 4 -1 1 0 3 Dee Why FC 2 0 1 1 0 1 2 -1 1 0 League - U15/1 League - U15/1 P W D L Forf. GF GA GD PTS Adj. 1 Forest Killarney FC 16 13 2 1 1 65 14 51 41 0 2 BTH Raiders SC 16 10 4 2 0 59 21 38 34 0 3 CC Strikers FC A 16 11 1 4 0 42 17 25 34 0 4 Saint Augustine's FC 16 10 3 3 0 47 29 18 33 0 5 Curl Curl FC 16 5 6 5 0 32 24 8 21 0 6 Wakehurst FC 16 4 2 10 0 30 </td <td></td>															
3 Dee Why FC 2 0 1 1 0 1 2 -1 1 0 League - U15/1 Pos Team P W D L Forf. GF GA GD PTS Adj. 1 Forest Killarney FC 16 13 2 1 1 65 14 51 41 0 2 BTH Raiders SC 16 10 4 2 0 59 21 38 34 0 3 CC Strikers FC A 16 11 1 4 0 42 17 25 34 0 4 Saint Augustine's FC 16 10 3 3 0 47 29 18 33 0 5 Curl Curl FC 16 5 6 5 0 32 24 8 21 0 6 Wakehurst FC 16 4 2 10 0 30 50 -20 14 0 7 Narrabeen FC 16 3 4 9 0 11 41 -30 13 0															
League - U15/1 Pos Team P W D L Forf. GF GA GD PTS Adj. 1 Forest Killarney FC 16 13 2 1 1 65 14 51 41 0 2 BTH Raiders SC 16 10 4 2 0 59 21 38 34 0 3 CC Strikers FC A 16 11 1 4 0 42 17 25 34 0 4 Saint Augustine's FC 16 10 3 3 0 47 29 18 33 0 5 Curl Curl FC 16 5 6 5 0 32 24 8 21 0 6 Wakehurst FC 16 4 2 10 0 30 50 -20 14 0 7 Narrabeen FC 16 3 4 <td></td>															
Pos Team P W D L Forf. GF GA GD PTS Adj. 1 Forest Killarney FC 16 13 2 1 1 65 14 51 41 0 2 BTH Raiders SC 16 10 4 2 0 59 21 38 34 0 3 CC Strikers FC A 16 11 1 4 0 42 17 25 34 0 4 Saint Augustine's FC 16 10 3 3 0 47 29 18 33 0 5 Curl Curl FC 16 5 6 5 0 32 24 8 21 0 6 Wakehurst FC 16 4 2 10 0 30 50 -20 14 0 7 Narrabeen FC 16 3 4 9 0 11	3	Dee why FC	2						ı		-1	L	0		
1 Forest Killarney FC 16 13 2 1 1 65 14 51 41 0 2 BTH Raiders SC 16 10 4 2 0 59 21 38 34 0 3 CC Strikers FC A 16 11 1 4 0 42 17 25 34 0 4 Saint Augustine's FC 16 10 3 3 0 47 29 18 33 0 5 Curl Curl FC 16 5 6 5 0 32 24 8 21 0 6 Wakehurst FC 16 4 2 10 0 30 50 -20 14 0 7 Narrabeen FC 16 3 4 9 0 11 41 -30 13 0	Pos	Toom	D						GE	GΛ	GD.	рте	۸di		
2 BTH Raiders SC 16 10 4 2 0 59 21 38 34 0 3 CC Strikers FC A 16 11 1 4 0 42 17 25 34 0 4 Saint Augustine's FC 16 10 3 3 0 47 29 18 33 0 5 Curl Curl FC 16 5 6 5 0 32 24 8 21 0 6 Wakehurst FC 16 4 2 10 0 30 50 -20 14 0 7 Narrabeen FC 16 3 4 9 0 11 41 -30 13 0															
3 CC Strikers FC A 16 11 1 4 0 42 17 25 34 0 4 Saint Augustine's FC 16 10 3 3 0 47 29 18 33 0 5 Curl Curl FC 16 5 6 5 0 32 24 8 21 0 6 Wakehurst FC 16 4 2 10 0 30 50 -20 14 0 7 Narrabeen FC 16 3 4 9 0 11 41 -30 13 0		•													
4 Saint Augustine's FC 16 10 3 3 0 47 29 18 33 0 5 Curl Curl FC 16 5 6 5 0 32 24 8 21 0 6 Wakehurst FC 16 4 2 10 0 30 50 -20 14 0 7 Narrabeen FC 16 3 4 9 0 11 41 -30 13 0															
5 Curl Curl FC 16 5 6 5 0 32 24 8 21 0 6 Wakehurst FC 16 4 2 10 0 30 50 -20 14 0 7 Narrabeen FC 16 3 4 9 0 11 41 -30 13 0															
6 Wakehurst FC 16 4 2 10 0 30 50 -20 14 0 7 Narrabeen FC 16 3 4 9 0 11 41 -30 13 0															
7 Narrabeen FC 16 3 4 9 0 11 41 -30 13 0															
9 Seaforth FC 16 2 1 13 0 15 60 -45 6 -1															
	8	CC Strikers FC B	16 16	2	1	13		0	12 15	57 60	-45 -45	7 6	0		

			Leag	ξue ⋅	· U15	/2					
Pos	Team	Р	W	D	L	Forf.	GF	GA	GD	PTS	Adj.
1	Saint Augustine's FC B	18	15	3	0	0	83	24	59	48	0
2	Avalon SC	18	12	4	2	0	72	26	46	40	0
3	Saint Augustine's FC A	18	10	7	1	0	41	14	27	37	0
4	Manly Vale FC	18	9	3	6	0	28	29	-1	30	0
5	Forest Killarney FC B	18	8	2	8	0	38	36	2	26	0
6	Dee Why FC	18	5	4	9	0	18	27	-9	19	0
7	Brookvale FC	18	5	4	9	0	18	31	-13	19	0
8	CC Strikers FC	18	5	3	10	0	47	76	-29	18	0
9	Forest Killarney FC A	18	4	4	10	0	27	51	-24	16	0
10	Seaforth FC	18	0	0	18	0	14	72	-58	0	0
			Leag	gue -	· U15.	/3					
Pos	Team	Р	W	D	L	Forf.	GF	GA	GD	PTS	Adj.
1	Narrabeen FC	10	8	0	2	0	52	6	46	24	0
2	Saint Augustine's FC A	10	7	1	2	0	45	18	27	22	0
3	Mosman FC	10	7	1	2	0	37	13	24	22	0
4	Wakehurst FC	10	7	0	3	0	28	22	6	21	0
5	Saint Augustine's FC C	10	6	1	3	0	36	44	-8	19	0
6	Avalon SC	10	5	1	4	0	43	27	16	16	0
7	Saint Augustine's FC B	10	3	1	6	0	21	37	-16	10	0
8	Manly Vale FC	10	3	0	7	0	17	25	-8	9	0
9	Curl Curl FC	10	3	0	7	0	14	40	-26	9	0
10	Beacon Hill FC	10	2	0	8	1	13	50	-37	6	0
11	Brookvale FC	10	1	1	8	0	12	36	-24	4	0
						plit A					
	Team	Р	W	D	L	Forf.	GF	GA	GD	PTS	Adj.
1	Mosman FC	5	3	1	1	0	48	16	32	32	0
2	Saint Augustine's FC A	5	3	1	1	0	55	26	29	32	0
3	Narrabeen FC	5	2	1	2	0	62	10	52	31	0
4	Avalon SC	5	4	0	1	0	54	30	24	27	0
5	Wakehurst FC	5	0	1	4	0	32	38	-6	22	0
6	Saint Augustine's FC C	5	0	2	3 E/2 S	1	42	62	-20	20	0
Poo	Team	P	w W			plit B	GF	CA	CD	PTS	۸di
1	Saint Augustine's FC B	4	3	D	1	Forf.	35	GA 46	-11	19	Adj.
2	Curl Curl FC	4	2	0	2	0	21	49	-28	15	0
3	Manly Vale FC	4	1	1	2	0	30	33	-3	13	0
4	Brookvale FC	4	2	1	1	0	19	41	-22	11	0
5	Beacon Hill FC	4	1	0	3	0	19	66	-47	9	0
	2000111111110	7	•			-	10	- 00	77	-	

			Leag	(ue	- U16	/1					
Pos	Team	Р	w	D	L	Forf.	GF	GA	GD	PTS	Adj.
1	Saint Augustine's FC A	14	12	1	1	0	53	13	40	37	0
2	BTH Raiders SC	14	9	2	3	0	31	11	20	29	0
3	Curl Curl FC	14	9	2	3	0	36	26	10	29	0
4	Wakehurst FC	14	8	1	5	0	36	21	15	25	0
5	Narrabeen FC	14	4	2	8	0	22	52	-30	14	0
6	Manly Allambie United FC	14	4	1	9	0	19	34	-15	13	0
7	CC Strikers FC	14	3	2	9	0	17	29	-12	11	0
8	Saint Augustine's FC B	14	0	3	11	0	14	42	-28	3	0
			Leag	ue -	16/1	I A					
Pos	Team	Р	W	D	L	Forf.	GF	GA	GD	PTS	Adj.
1	BTH Raiders SC	3	2	1	0	0	3	0	3	7	0
2	Saint Augustine's FC	3	2	0	1	0	8	2	6	6	0
3	Wakehurst FC	3	1	0	2	0	3	7	-4	3	0
4	Curl Curl FC	3	0	1	2	0	0	5	-5	1	0
			Leag	ue -	- 16/1	I B					
Pos	Team	Р	W	D	L	Forf.	GF	GA	GD	PTS	Adj.
1	CC Strikers FC	3	3	0	0	0	6	0	6	9	0
2	Narrabeen FC	3	2	0	1	0	10	4	6	6	0
3	Saint Augustine's FC B	3	0	1	2	0	1	5	-4	1	0
4	Manly Allambie United FC	3	0	1	2	0	0	8	-8	1	0
	_				- U16						
	Team	Р	W	D	L	Forf.	GF	GA	GD	PTS	Adj.
1	Mosman FC A	16	11	3	2	0	66	16	50	36	0
2	Seaforth FC	16	10	2	4	0	61	17	44	32	0
3	Wakehurst FC	16	10	2	4	0	38	20	18	32	0
4	Curl Curl FC	16	8	5	3	0	47	17	30	29	0
5	Saint Augustine's FC	16	7	5	4	0	33	25	8	26	0
6	Avalon SC	16	7	4	5	0	47	31	16	25	0
7	BTH Raiders SC	16	4	1	11	1	23	68	-45	13	0
8	Narrabeen FC	16	4	0	12	0	31	67	-36	12	0
9	Mosman FC B	16	0	0	16	0	6	91	-85	0	0

			Leag	ue -	· U16	/3					
Pos	Team	Р	w	D	L	Forf.	GF	GA	GD	PTS	Adj.
1	Manly Allambie United FC	18	13	2	3	0	42	17	25	41	0
2	CC Strikers FC	18	12	2	4	0	54	19	35	38	0
3	Saint Augustine's FC A	18	11	2	5	0	56	19	37	35	0
4	Wakehurst FC	18	10	3	5	0	53	17	36	33	0
5	Pittwater RSL FC	18	10	3	5	0	25	19	6	33	0
6	Seaforth FC	18	9	3	6	0	39	24	15	30	0
7	Brookvale FC	18	9	3	6	0	28	22	6	30	0
8	Avalon SC	18	4	0	14	0	22	59	-37	12	0
9	Curl Curl FC	18	1	1	16	0	18	68	-50	4	0
10	Saint Augustine's FC B	18	1	1	16	2	10	83	-73	2	-2
			Leag	ue -	· U18	/1					
Pos	Team	Р	W	D	L	Forf.	GF	GA	GD	PTS	Adj.
1	Wakehurst FC	16	12	4	0	0	49	16	33	40	0
2	Saint Augustine's FC	16	10	4	2	0	46	18	28	34	0
3	Narrabeen FC	16	9	2	5	0	46	21	25	29	0
4	CC Strikers FC	16	8	3	5	0	40	26	14	27	0
5	Wakehurst Football Club B	16	6	6	4	0	42	32	10	21	-3
6	Seaforth FC	16	5	3	8	0	28	47	-19	18	0
7	Forest Killarney FC	16	4	2	10	0	21	43	-22	14	0
8	Manly Vale FC	16	3	3	10	0	32	61	-29	12	0
9	Manly Allambie United FC	16	1	1	14	0	11	51	-40	4	0
			Leag	ue -	· U18	/2					
Pos	Team	Р	W	D	L	Forf.	GF	GA	GD	PTS	Adj.
1	Narrabeen FC	18	14	1	3	0	51	29	22	43	0
2	Harbord FC	18	12	3	3	0	66	35	31	39	0
3	Dee Why FC	18	10	4	4	0	55	37	18	34	0
4	Saint Augustine's FC	18	10	3	5	0	53	23	30	33	0
5	Avalon SC A	18	9	4	5	0	39	24	15	31	0
6	Brookvale FC	18	9	2	7	0	62	43	19	29	0
7	Seaforth FC	18	5	3	10	1	37	53	-16	18	0
8	Pittwater RSL FC	18	3	2	13	0	30	68	-38	11	0
9	BTH Raiders SC	18	3	1	14	0	24	51	-27	10	0
10	Avalon SC B	18	3	1	14	1	39	93	-54	10	0

		Lea	gue	- U1	8/3 A	Split					
Pos	Team	Р	W	D.	L	Forf.	GF	GA	GD	PTS	Adj.
1	Narrabeen FC	5	3	0	2	0	37	20	17	31	0
2	Manly Allambie United FC	5	4	0	1	0	39	19	20	30	0
3	Seaforth FC	5	3	0	2	0	34	22	12	29	0
4	CC Strikers FC	5	2	0	3	0	38	21	17	28	0
5	Pittwater RSL FC	5	2	0	3	0	44	35	9	26	0
6	Mosman FC	5	1	0	4	0	33	31	2	21	0
		Lea	gue	- U1	8/3 B	Split					
Pos	Team	Р	W	D	L	Forf.	GF	GA	GD	PTS	Adj.
1	Saint Augustine's FC A	4	2	1	1	0	38	37	1	18	0
2	Dee Why FC	4	2	1	1	0	36	33	3	16	0
3	Saint Augustine's FC C	4	1	2	1	0	22	36	-14	16	0
4	Saint Augustine's FC B	4	2	0	2	0	28	59	-31	8	0
5	Manly Vale FC	4	1	0	3	0	29	65	-36	4	0
			Leag	gue -	· U18	/4					
Pos	Team	P	W	D	L	Forf.	GF	GA	GD	PTS	Adj.
1	CC Strikers FC	16	14	0	2	0	101	10	91	42	0
2	Curl Curl FC	16	11	1	4	0	73	24	49	34	0
3	Harbord Football Club	16	9	4	3	0	61	25	36	31	0
4	Forest Killarney FC A	16	10	1	5	0	72	40	32	31	0
5	Forest Killarney FC B	16	9	0	7	0	53	40	13	27	0
6	Saint Augustine's FC A	16	6	0	10	0	40	75	-35	18	0
7	Saint Augustine's FC B	16	4	2	10	0	36	79	-43	14	0
8	Wakehurst FC	16	3	1	12	0	32	82	-50	10	0
9	Brookvale FC	16	1	1	14	0	10	103	-93	4	0
					· U21						
Pos	Team	P	W	D	L	Forf.	GF	GA	GD	PTS	Adj.
1	Brookvale FC	12	12	0	0	0	55	10	45	36	0
2	CC Strikers FC B	12	9	1	2	0	54	11	43	28	0
3	CC Strikers FC A	12	8	1	3	0	38	11	27	25	0
4	Curl Curl FC	12	5	1	6	1	25	32	-7	16	0
5	CC Strikers FC C	12	2	1	9	2	17	53	-36	7	0
6	Harbord FC	12	2	1	9	0	13	51	-38	7	0
7	Wakehurst FC	12	1	1	10	0	14	48	-34	4	0
	T				U21/ •		O.F.		0.5	DTO	A -1:
	Team Proplysic FC	Р	W	D	L	Forf.	GF	GA	GD	PTS	Adj.
1	Brookvale FC	3	2	1	0	0	13	4	9	7	0
2	CC Strikers FC B	3	2	0	1	0	10	5	5	6	0
3	CC Strikers FC A Curl Curl FC	3	1	1	1	0	7 2	3	4	4	0
4	Cult Cult FC	ა	U	U	3	0		20	-18	0	0

			Leag	ue -	21/1	В					
Pos	Team	Р	w	D	L	Forf.	GF	GA	GD	PTS	Adj.
1	Harbord FC	2	1	1	0	0	5	2	3	4	0
2	Wakehurst FC	2	1	1	0	0	5	2	3	4	0
3	CC Strikers FC C	2	0	0	2	0	2	8	-6	-2	-2
			Leag	(ue -	· U21	/2					
Pos	Team	Р	W	D	L	Forf.	GF	GA	GD	PTS	Adj.
1	Seaforth FC	15	11	0	4	0	59	22	37	33	0
2	Wakehurst FC B	15	8	1	6	0	34	28	6	25	0
3	Brookvale FC	15	10	0	5	3	48	37	11	24	-6
4	Manly Vale FC	15	7	1	7	0	37	37	0	22	0
5	Narrabeen FC	15	4	3	8	0	29	39	-10	15	0
6	Wakehurst FC A	15	2	1	12	2	15	59	-44	7	0
		ι	.eagı	ıe -	U21/	2 A					
Pos	Team	Р	W	D	L	Forf.	GF	GA	GD	PTS	Adj.
1	Manly Vale FC	3	1	2	0	0	6	5	1	5	0
2	Seaforth FC	3	1	2	0	0	5	4	1	5	0
3	Wakehurst FC	3	0	2	1	0	6	7	-1	2	0
4	Brookvale FC	3	0	2	1	0	5	6	-1	2	-6
		L	.eagı	ıe -	U21/	2 B					
Pos	Team	Р	W	D	L	Forf.	GF	GA	GD	PTS	Adj.
1	Narrabeen FC	1	1	0	0	0	5	0	5	3	0
2	Wakehurst FC A	1	0	0	1	1	0	5	-5	0	0
					e - PL						
Pos	Team	Р	W	D	L	Forf.	GF	GA	GD	PTS	Adj.
1	Pittwater RSL FC	20	17	0	3	0	57	19	38	48	-3
2	Narrabeen FC	20	15	2	3	0	54	16	38	47	0
3	CC Strikers FC	20	13	2	5	0	54	25	29	41	0
4	Mosman FC	20	12	3	5	0	41	28	13	39	0
5	Saint Augustine's FC	20	8	1	11	0	51	41	10	25	0
6	Wakehurst FC	20	7	2	11	0	37	44	-7	23	0
7	Beacon Hill FC	20	6	4	10	0	36	52	-16	22	0
8	Brookvale FC	20	5	5	10	0	35	47	-12	20	0
9	Harbord FC	20	4	8	8	0	32	50	-18	20	0
10	Manly Vale FC	20	5	3	12	0	35	58	-23	18	0
11	BTH Raiders SC	20	2	2	16	0	17	69	-52	5	-3

			Lea	gue	- PL/	R					
Pos	Team	Р	W	D	L	Forf.	GF	GA	GD	PTS	Adj.
1	CC Strikers FC	20	12	5	3	0	36	19	17	41	0
2	Mosman FC	20	12	1	7	0	42	20	22	37	0
3	Wakehurst FC	20	11	4	5	0	35	23	12	37	0
4	Pittwater RSL FC	20	11	6	3	0	48	25	23	36	-3
5	Brookvale FC	20	10	3	7	0	33	23	10	33	0
6	Narrabeen FC	20	9	5	6	0	48	37	11	32	0
7	Beacon Hill FC	20	9	5	6	0	35	33	2	32	0
8	Saint Augustine's FC	20	7	4	9	0	41	45	-4	25	0
9	Manly Vale FC	20	4	3	13	0	20	46	-26	15	0
10	Harbord FC	20	4	2	14	0	19	50	-31	14	0
11	BTH Raiders SC	20	2	0	18	0	20	56	-36	3	-3
			Lea	gue	- AL/	1					
Pos	Team	Р	W	D	L	Forf.	GF	GA	GD	PTS	Adj.
1	Forest Killarney FC	18	15	1	2	0	79	15	64	46	0
2	Wakehurst FC	18	12	3	3	0	35	19	16	39	0
3	Manly Allambie United FC	18	12	2	4	0	45	30	15	38	0
4	Dee Why FC	18	11	2	5	0	38	34	4	35	0
5	Mosman FC	18	10	2	6	0	26	26	0	32	0
6	Saint Augustine's FC	18	9	2	7	0	49	29	20	29	0
7	Seaforth FC	18	5	3	10	0	22	41	-19	18	0
8	Harbord FC	18	3	1	14	0	23	61	-38	10	0
9	Narrabeen FC	18	2	2	14	0	25	47	-22	8	0
10	Avalon SC	18	1	2	15	0	15	55	-40	5	0
			Leag	gue -	- AL /1						
Pos	Team	Р	W	D	L	Forf.	GF	GA	GD	PTS	Adj.
1	Saint Augustine's FC	18	11	4	3	0	45	17	28	37	0
2	Wakehurst FC	18	11	3	4	0	45	26	19	36	0
3	Narrabeen FC	18	11	3	4	0	43	28	15	36	0
4	Forest Killarney FC	18	9	4	5	0	40	30	10	31	0
5	Harbord FC	18	7	6	5	0	30	29	1	27	0
6	Mosman FC	18	7	4	7	0	26	29	-3	25	0
7	Dee Why FC	18	6	2	10	0	27	36	-9	20	0
8	Manly Allambie United FC	18	5	4	9	0	18	35	-17	19	0
9	Seaforth FC	18	3	5	10	0	22	33	-11	14	0
10	Avalon SC	18	1	3	14	0	14	47	-33	6	0

			Lea	gue	- AL/	2					
Pos	Team	P	w	D	L	Forf.	GF	GA	GD	PTS	Adj.
1	Pittwater RSL FC	16	11	2	3	0	48	37	11	35	0
2	BTH Raiders SC	16	10	3	3	0	49	24	25	33	0
3	Brookvale FC B	16	9	2	5	0	36	31	5	29	0
4	Manly Vale FC	16	9	1	6	0	45	34	11	28	0
5	Curl Curl FC	16	8	2	6	0	36	27	9	26	0
6	Brookvale FC A	16	7	3	6	0	32	29	3	24	0
7	Manly Allambie United FC	16	7	1	8	0	43	32	11	22	0
8	Beacon Hill FC A	16	0	2	14	0	19	46	-27	1	-1
9	Beacon Hill FC B	16	3	0	13	3	20	68	-48	1	-8
			Lea	gue	- AL/	3					
Pos	Team	Р	W	D	L	Forf.	GF	GA	GD	PTS	Adj.
1	Seaforth FC	18	13	2	3	1	53	22	31	41	0
2	Mosman FC A	18	12	3	3	0	43	24	19	39	0
3	Manly Vale FC B	18	10	3	5	0	33	18	15	33	0
4	Manly Vale FC A	18	9	4	5	0	44	28	16	31	0
5	Harbord FC	18	8	6	4	0	52	36	16	30	0
6	CC Strikers FC	18	6	5	7	0	34	33	1	23	0
7	Mosman FC B	18	5	5	8	2	28	40	-12	18	-2
8	Pittwater RSL FC	18	5	0	13	0	25	50	-25	15	0
9	Mosman FC C	18	2	5	11	0	26	54	-28	11	0
10	Narrabeen FC	18	2	3	13	1	27	60	-33	9	0
			Lea	gue	- AL/	4					
Pos	Team	Р	W	D	L	Forf.	GF	GA	GD	PTS	Adj.
1	Saint Augustine's FC	18	14	2	2	0	68	25	43	44	0
2	Curl Curl FC A	18	12	2	4	0	58	36	22	38	0
3	Forest Killarney FC A	18	11	1	6	0	53	38	15	34	0
4	Forest Killarney FC B	18	11	1	6	0	45	31	14	34	0
5	Curl Curl FC B	18	10	3	5	0	49	35	14	33	0
6	Pittwater RSL FC	18	8	5	5	0	39	21	18	29	0
7	Beacon Hill FC	18	5	2	11	1	33	60	-27	17	0
8	Manly Vale FC	18	3	7	8	0	35	50	-15	16	0
9	Harbord FC	18	3	0	15	0	32	62	-30	9	0
10	Mosman FC	18	0	3	15	3	24	78	-54	-3	-6

			Lea	gue	- AL/	5					
Pos	Team	Р	W	D	L	Forf.	GF	GA	GD	PTS	Adj.
1	Mosman FC	18	13	3	2	0	57	21	36	42	0
2	Dee Why FC	18	12	4	2	0	65	32	33	40	0
3	Manly Vale FC B	18	12	2	4	0	60	23	37	38	0
4	Manly Vale FC A	18	10	4	4	0	66	30	36	34	0
5	Harbord FC	18	9	3	6	1	36	33	3	30	0
6	Curl Curl FC	18	7	1	10	0	32	50	-18	22	0
7	Beacon Hill FC	18	6	3	9	0	43	36	7	20	-1
8	Avalon SC	18	4	2	12	0	22	57	-35	13	-1
9	Pittwater RSL FC B	18	3	3	12	0	20	41	-21	12	0
10	Pittwater RSL FC A	18	1	1	16	2	20	98	-78	0	-4
			Lea	gue	- AL/	6					
Pos	Team	P	W	D	L	Forf.	GF	GA	GD	PTS	Adj.
1	Mosman FC A	18	13	3	2	0	73	18	55	42	0
2	Wakehurst FC	18	13	1	4	2	43	35	8	40	0
3	Curl Curl FC	18	11	4	3	0	54	25	29	37	0
4	Mosman FC B	18	9	1	8	0	62	43	19	28	0
5	Harbord FC A	18	9	3	6	2	44	38	6	28	-2
6	Harbord FC B	18	8	3	7	0	37	35	2	26	-1
7	BTH Raiders SC	18	6	3	9	2	37	55	-18	19	-2
8	Forest Killarney FC	18	6	1	11	0	39	49	-10	15	-4
9	Avalon SC	18	4	0	14	0	23	62	-39	12	0
10	Narrabeen FC	18	1	1	16	0	17	69	-52	4	0
				_	- AL/						
Pos	Team	Р	W	D	L	Forf.	GF	GA	GD	PTS	Adj.
1	Curl Curl FC A	18	14	3	1	1	46	18	28	44	-1
2	Curl Curl FC B	18	12	5	1	0	62	14	48	41	0
3	Beacon Hill FC	18	11	2	5	1	61	27	34	35	0
4	Dee Why FC	18	9	1	8	0	45	34	11	28	0
5	Saint Augustine's FC	18	10	0	8	1	52	48	4	27	-3
6	Wakehurst FC B	18	6	5	7	0	28	43	-15	23	0
7	Manly Allambie United FC	18	6	1	11	0	41	59	-18	19	0
8	Curl Curl FC C	18	5	0	13	0	26	52	-26	15	0
9	CC Strikers FC	18	4	1	13	2	19	61	-42	11	-2
10	Wakehurst FC A	18	2	4	12	0	27	51	-24	10	0

		L	.eagı	ıe -	O35 :	1/2					
Pos	Team	P	W	D	L	Forf.	GF	GA	GD	PTS	Adj.
1	Mosman FC	10	8	2	0	0	47	4	43	26	0
2	Wakehurst FC A	10	8	2	0	0	47	10	37	26	0
3	Pittwater RSL FC A	10	8	1	1	0	55	12	43	25	0
4	BTH Raiders SC	10	6	1	3	0	21	24	-3	19	0
5	CC Strikers FC	10	4	4	2	0	24	27	-3	16	0
6	Narrabeen FC	10	4	1	5	0	30	20	10	13	0
7	Dee Why FC B	10	3	2	5	0	23	32	-9	11	0
8	Pittwater RSL FC B	10	2	1	7	0	11	45	-34	7	0
9	Wakehurst FC B	10	1	3	6	0	13	32	-19	6	0
10	Dee Why FC A	10	1	1	8	1	14	37	-23	4	0
11	Manly Vale FC	10	0	2	8	0	15	57	-42	2	0
		Le	ague	- O	35/1	Split					
Pos	Team	Р	W	D	L	Forf.	GF	GA	GD	PTS	Adj.
1	Pittwater RSL FC A	5	4	1	0	0	76	17	59	38	0
2	Wakehurst FC A	5	4	0	1	0	74	17	57	38	0
3	Mosman FC	5	3	1	1	0	59	9	50	36	0
4	BTH Raiders SC	5	0	1	4	0	23	40	-17	20	0
5	CC Strikers FC	5	1	0	4	1	28	49	-21	18	0
6	Narrabeen Football Club	5	1	1	3	0	36	37	-1	17	0
			Ĭ			Split					
	Team	Р	W	D	L	Forf.	GF	GA	GD	PTS	Adj.
1	Dee Why FC B	4	3	0	1	1	31	41	-10	20	0
	Wakehurst FC B	4	3	0	1	0	24	38	-14	15	0
3	Dee Why FC A	4	2	1	1	0	25	42	-17	11	0
4	Pittwater RSL FC B	4	1	0	3	0	16	53	-37	10	0
5	Manly Vale FC	4	0	1	3	0	23	72	-49	3	0
Doc	Taam		Ĭ		O35		CE	CA	CD	DTC	A al:
Pos 1	Pittwater RSL FC	P 16	W 10	D	L	Forf.	GF 42	GA 26	GD 16	PTS	Adj.
_	Seaforth FC A	16	10	2	4	0	47	26 28	16 19	36 32	0
3	Harbord FC A	16	9	3	4	0	47	22	26	30	0
4 5	Harbord FC B CC Strikers FC A	16 16	8 7	3	5 7	0	48 32	33 28	15 4	27 23	0
	Dee Why FC	16	7	0	9	0	28	31	-3	23	0
6 7	CC Strikers FC B	16	5	3	8	0	28 29	40	-3 -11	18	0
8	Harbord FC C	16	5 4	1	11	0	25	54	-29	13	0
	Seaforth FC B			2	13	2	25				
_9	Sediul til FC B	16	1		13		20	57	-37	5	0

			Leag	ue -	O35	/4					
Pos	Team	P	w	D	L	Forf.	GF	GA	GD	PTS	Adj.
1	Brookvale FC	18	14	3	1	0	57	12	45	45	0
2	Beacon Hill FC	18	12	5	1	0	54	20	34	41	0
3	Curl Curl FC A	18	12	1	5	0	65	27	38	37	0
4	Curl Curl FC B	18	9	4	5	0	47	34	13	31	0
5	Seaforth FC B	18	6	4	8	0	43	43	0	21	-1
6	Manly Allambie United FC	18	6	2	10	0	34	49	-15	20	0
7	Seaforth FC A	18	5	4	9	0	39	53	-14	19	0
8	Avalon SC	18	5	3	10	0	34	49	-15	18	0
9	Manly Vale FC	18	3	3	12	0	26	67	-41	12	0
10	Curl Curl FC C	18	3	1	14	2	23	68	-45	8	-2
			Leag	ue -	035	/A					
Pos	Team	Р	W	D	L	Forf.	GF	GA	GD	PTS	Adj.
1	Manly Allambie United FC	18	15	1	2	1	80	23	57	46	0
2	Mosman FC A	18	14	3	1	0	58	20	38	45	0
3	Forest Killarney FC A	18	10	4	4	0	46	27	19	33	-1
4	Wakehurst FC	18	6	3	9	0	29	42	-13	21	0
5	Harbord FC	18	6	2	10	1	33	48	-15	20	0
6	Mosman FC B	18	2	0	16	1	19	59	-40	6	0
7	Pittwater RSL FC	18	2	3	13	3	19	65	-46	5	-4
			Leag	ue -	O35						
Pos	Team	Р	W	D	L	Forf.	GF	GA	GD	PTS	Adj.
1	Curl Curl FC	18	15	1	2	0	95	22	73	46	0
2	Forest Killarney FC C	18	11	4	3	0	63	33	30	37	0
3	Forest Killarney FC B	18	12	1	5	1	48	38	10	37	0
4	Forest Killarney FC A	18	9	1	8	1	49	30	19	28	0
5	Brookvale FC	18	5	4	9	1	40	60	-20	19	0
6	Wakehurst FC	18	2	2	14	0	16	88	-72	8	0
7	Manly Allambie United FC	18	1	3	14	4	24	64	-40	4	-2
			Ĭ		O45		-		-	DE0	
	Team	Р	W	D	L	Forf.	GF	GA	GD	PTS	Adj.
1	Mosman FC A	15	14	1	0	0	56	8	48	43	0
2	Manly Allambie United FC	15	8	2	5	1	40	21	19	26	0
3	Wakehurst FC	15	8	0	7	0	34	24	10	24	0
4	Mosman FC B	15	6	1	8	0	21	36	-15	19	0
5	Curl Curl FC	15	5	2	8	1	23	35	-12	17	0
6	Narrabeen FC	15	1	0	14	2	11	61	-50	1	-2

		L	.eagu	ıe - (O45/	′1 A					
Pos	Team	Р	W	D	L	Forf.	GF	GA	GD	PTS	Adj.
1	Manly Allambie United FC	3	2	1	0	0	7	5	2	7	0
2	Mosman FC	3	2	0	1	0	10	3	7	6	0
3	Wakehurst FC	3	1	1	1	0	7	7	0	4	0
4	Mosman FC	3	0	0	3	0	5	14	-9	0	0
		L	.eagı	ıe - (045/	1 B					
Pos	Team	Р	W	D	L	Forf.	GF	GA	GD	PTS	Adj.
1	Curl Curl FC	1	1	0	0	0	5	0	5	3	0
2	Narrabeen FC	1	0	0	1	1	0	5	-5	0	0
			Leag		O45						
Pos	Team	P	W	D	L	Forf.	GF	GA	GD	PTS	Adj.
1	Manly Vale FC B	11	7	4	0	0	40	17	23	25	0
2	Pittwater RSL FC	11	8	1	2	0	38	20	18	25	0
3	Manly Vale FC A	11	7	3	1	0	27	10	17	24	0
4	Brookvale FC	11	7	1	3	0	25	12	13	22	0
5	Avalon SC	11	5	2	4	0	27	22	5	17	0
6	Manly Allambie United FC	11	5	1	5	0	21	24	-3	16	0
7	BTH Raiders SC	11	5	0	6	0	34	25	9	15	0
8	Wakehurst FC	11	4	1	6	0	16	29	-13	13	0
9	Mosman FC	11	4	0	7	0	26	27	-1	12	0
10	Narrabeen FC	11	2	1	8	0	19	34	-15	7	0
11	Beacon Hill FC	11	2	1	8	1	15	38	-23	7	0
12	Harbord FC	11	2	1	8	2	13	43	-30	5	-2
			_			Split A	-		-		
	Team	P -	W	D	L	Forf.	GF	GA	GD	PTS	Adj.
1	Brookvale FC	5	4	1	0	0	42	14	28	35	0
2	Manly Vale FC B	5	3	0	2	0	50	29	21	34	0
3	Pittwater RSL FC	5	2	2	1	0	56	30	26	33	0
4	Manly Vale FC A	5	1	1	3	1	34	22	12	28	0
5	Manly Allambie United FC	5 5	2	0	3	0	31	41	-10 -4	22	0
6	Avalon SC				4 5/2	Split B	35	39	-4	20	U
Pos	Team	P	W	D	. ۲ رد L	Forf.	GF	GA	GD	PTS	Adj.
1	BTH Raiders SC	5	2	3	0	0	50	37	13	24	0
2	Mosman FC	5	2	2	1	0	36	42	-6	20	0
3	Wakehurst FC	5	2	1	2	0	25	38	-13	20	0
4	Harbord FC	5	4	0	1	0	33	50	-17	17	0
5	Beacon Hill FC	5	1	1	3	0	24	52	-28	11	0
6	Narrabeen FC	5	0	1	4	0	24	46	-22	8	0

			Leag	ue -	045	/3					
Pos	Team	Р	W	D	L	Forf.	GF	GA	GD	PTS	Adj.
1	Forest Killarney FC A	10	9	1	0	0	45	12	33	28	0
2	Avalon SC	10	8	1	1	0	49	11	38	25	0
3	Beacon Hill FC A	10	6	2	2	0	34	21	13	20	0
4	Mosman FC	10	6	2	2	0	22	11	11	20	0
5	Wakehurst FC	10	5	2	3	0	21	14	7	17	0
6	Forest Killarney FC B	10	4	0	6	0	25	21	4	12	0
7	Seaforth FC	10	2	2	6	0	19	30	-11	8	0
8	Pittwater RSL FC	10	2	2	6	0	12	32	-20	8	0
9	Manly Allambie United FC	10	2	2	6	0	18	41	-23	8	0
10	Beacon Hill FC B	10	2	1	7	0	12	31	-19	7	0
			_			plit A					
_	Team	P	W	D	L	Forf.	GF	GA	GD	PTS	Adj.
1	Avalon SC	5	5	0	0	0	73	12	61	40	0
2	Forest Killarney FC A	5	4	0	1	0	58	18	40	40	0
3	Wakehurst FC	5	3	0	2	0	33	22	11	26	0
4	Beacon Hill FC A	5	1	1	3	0	44	35	9	24	0
5	Mosman FC	5	1	1	3	0	33	28	5	24	0
6	Forest Killarney FC B	5	0	0	5	0	27	47	-20	12	0
Doo	Toom		_			plit B	GF	CA	CD	DTC	A ali
	Team Seaforth FC	Р	W	D 1	<u>L</u>	Forf.		GA	GD	PTS	Adj.
1		5 5	3	0	1 2	0	35	39 52	-4 24	18 17	0
3	Manly Allambie United FC Pittwater RSL FC	5	2	1	2	0	28 25	42	-24 -17	15	0
4	Beacon Hill FC B	5	1	0	4	0	18	46	-28	10	0
	Bedeon Tim Te B				045		10	70	20	10	
Pos	Team	P	W	D	L	Forf.	GF	GA	GD	PTS	Adj.
1	BTH Raiders SC A	18	11	4	3	0	29	15	14	37	0
2	BTH Raiders SC B	18	12	0	6	0	52	20	32	36	0
3	Manly Vale FC	18	9	5	4	0	38	33	5	32	0
4	Beacon Hill FC	18	9	2	7	0	44	36	8	28	-1
5	Curl Curl FC	18	7	5	6	0	27	29	-2	25	-1
6	Narrabeen FC	18	7	3	8	0	41	45	-4	24	0
7	CC Strikers FC A	18	6	1	11	0	32	39	-7	19	0
8	CC Strikers FC B	18	5	3	10	0	29	41	-12	18	0
9	Avalon SC	18	4	7	7	1	28	34	-6	15	-4
10	Mosman FC	18	2	6	10	0	23	51	-28	12	0

			Leag	ue -	W12	/1					
Pos	Team	Р	W	D	L	Forf.	GF	GA	GD	PTS	Adj.
1	Curl Curl FC	12	8	4	0	0	21	5	16	28	0
2	Dee Why FC	12	8	2	2	0	29	7	22	26	0
3	CC Strikers FC	12	7	1	4	0	23	11	12	22	0
4	Brookvale FC	12	5	3	4	0	17	18	-1	18	0
5	Seaforth FC	12	5	1	6	0	15	17	-2	16	0
6	Avalon SC	12	2	2	8	0	18	28	-10	8	0
7	Wakehurst FC	12	0	1	11	0	5	42	-37	1	0
		L	eagu	e - \	N12/	1 A					
Pos	Team	Р	W	D	L	Forf.	GF	GA	GD	PTS	Adj.
1	CC Strikers FC	3	2	1	0	0	4	1	3	7	0
2	Brookvale FC	3	1	1	1	0	2	3	-1	4	0
3	Dee Why FC	3	1	0	2	0	3	3	0	3	0
4	Curl Curl FC	3	0	2	1	0	1	3	-2	2	0
		L	eagu	e - \	N12/	1 B					
Pos	Team	Р	W	D	L	Forf.	GF	GA	GD	PTS	Adj.
1	Wakehurst FC	1	1	0	0	0	1	0	1	3	0
2	Avalon SC	2	1	0	1	0	1	1	0	3	0
3	Seaforth FC	1	0	0	1	0	0	1	-1	0	0
			Leag	ue -	W12	/2					
_	→	_		_							
Pos	Team	Р	W	D	L	Forf.	GF	GA	GD	PTS	Adj.
Pos 1	Forest Killarney FC	17	14	2	1	Fort.	46	7	GD 39	44	0
			14 10				46 22	7 8			0
1	Forest Killarney FC	17	14	2	1	0	46	7	39	44	0
1 2	Forest Killarney FC Manly Vale FC B Manly Allambie United FC Manly Vale FC A	17 17	14 10 10 8	2 6 3 5	1 1 4 4	0 0	46 22	7 8 13 11	39 14	44 36	0
1 2 3	Forest Killarney FC Manly Vale FC B Manly Allambie United FC Manly Vale FC A Harbord FC	17 17 17	14 10 10	2 6 3	1 1 4	0 0 0	46 22 36	7 8 13	39 14 23	44 36 33	0 0 0
1 2 3 4	Forest Killarney FC Manly Vale FC B Manly Allambie United FC Manly Vale FC A Harbord FC CC Strikers FC A	17 17 17 17 17 17	14 10 10 8	2 6 3 5	1 1 4 4 6 6	0 0 0 0 0	46 22 36 21 18 28	7 8 13 11 19	39 14 23 10 -1	44 36 33 28 27 23	0 0 0 -1 0
1 2 3 4 5 6 7	Forest Killarney FC Manly Vale FC B Manly Allambie United FC Manly Vale FC A Harbord FC CC Strikers FC A CC Strikers FC B	17 17 17 17 17 17 17	14 10 10 8 8 6 5	2 6 3 5 3 5 1	1 4 4 6 6	0 0 0 0 0 0	46 22 36 21 18 28 20	7 8 13 11 19 13 48	39 14 23 10 -1 15	44 36 33 28 27 23 16	0 0 0 -1 0 0
1 2 3 4 5 6	Forest Killarney FC Manly Vale FC B Manly Allambie United FC Manly Vale FC A Harbord FC CC Strikers FC A CC Strikers FC B Curl Curl FC	17 17 17 17 17 17 17	14 10 10 8 8 6 5	2 6 3 5 3 5	1 4 4 6 6 11	0 0 0 0 0 0 0	46 22 36 21 18 28 20 17	7 8 13 11 19 13 48 36	39 14 23 10 -1 15 -28 -19	44 36 33 28 27 23 16 15	0 0 0 -1 0 0 0
1 2 3 4 5 6 7 8 9	Forest Killarney FC Manly Vale FC B Manly Allambie United FC Manly Vale FC A Harbord FC CC Strikers FC A CC Strikers FC B Curl Curl FC Beacon Hill FC	17 17 17 17 17 17 17 17	14 10 10 8 8 6 5 4 2	2 6 3 5 3 5 1 3 3	1 1 4 4 6 6 11 10	0 0 0 0 0 0 0	46 22 36 21 18 28 20 17	7 8 13 11 19 13 48 36 44	39 14 23 10 -1 15 -28 -19 -29	44 36 33 28 27 23 16 15 8	0 0 0 -1 0 0 0 0
1 2 3 4 5 6 7 8 9	Forest Killarney FC Manly Vale FC B Manly Allambie United FC Manly Vale FC A Harbord FC CC Strikers FC A CC Strikers FC B Curl Curl FC	17 17 17 17 17 17 17 17 17	14 10 10 8 8 6 5 4 2	2 6 3 5 3 5 1 3 3 3	1 4 4 6 6 11 10 12 13	0 0 0 0 0 0 0 0	46 22 36 21 18 28 20 17	7 8 13 11 19 13 48 36	39 14 23 10 -1 15 -28 -19	44 36 33 28 27 23 16 15	0 0 0 -1 0 0 0
1 2 3 4 5 6 7 8 9 10	Forest Killarney FC Manly Vale FC B Manly Allambie United FC Manly Vale FC A Harbord FC CC Strikers FC A CC Strikers FC B Curl Curl FC Beacon Hill FC Brookvale FC	17 17 17 17 17 17 17 17 17	14 10 8 8 6 5 4 2 1	2 6 3 5 3 5 1 3 3 3	1 1 4 4 6 6 11 10	0 0 0 0 0 0 0 0 0	46 22 36 21 18 28 20 17 15 7	7 8 13 11 19 13 48 36 44 31	39 14 23 10 -1 15 -28 -19 -29	44 36 33 28 27 23 16 15 8	0 0 0 -1 0 0 0 0 -1
1 2 3 4 5 6 7 8 9 10	Forest Killarney FC Manly Vale FC B Manly Allambie United FC Manly Vale FC A Harbord FC CC Strikers FC A CC Strikers FC B Curl Curl FC Beacon Hill FC Brookvale FC	17 17 17 17 17 17 17 17 17	14 10 10 8 8 6 5 4 2 1 Leag	2 6 3 5 3 5 1 3 3 3	1 4 4 6 6 11 10 12 13 W12 L	0 0 0 0 0 0 0 0 0 0	46 22 36 21 18 28 20 17 15 7	7 8 13 11 19 13 48 36 44 31	39 14 23 10 -1 15 -28 -19 -29 -24	44 36 33 28 27 23 16 15 8 6	0 0 0 -1 0 0 0 -1 0
1 2 3 4 5 6 7 8 9 10	Forest Killarney FC Manly Vale FC B Manly Allambie United FC Manly Vale FC A Harbord FC CC Strikers FC A CC Strikers FC B Curl Curl FC Beacon Hill FC Brookvale FC Team Harbord FC	17 17 17 17 17 17 17 17 17 17	14 10 10 8 8 6 5 4 2 1 Leag W	2 6 3 5 3 5 1 3 3 3 ue -	1 1 4 4 6 6 11 10 12 13 W12 L	0 0 0 0 0 0 0 0 0 /3 Forf.	46 22 36 21 18 28 20 17 15 7	7 8 13 11 19 13 48 36 44 31 GA	39 14 23 10 -1 15 -28 -19 -29 -24 GD	44 36 33 28 27 23 16 15 8 6	0 0 0 -1 0 0 0 -1 0 Adj.
1 2 3 4 5 6 7 8 9 10 Pos 1 2	Forest Killarney FC Manly Vale FC B Manly Allambie United FC Manly Vale FC A Harbord FC CC Strikers FC A CC Strikers FC B Curl Curl FC Beacon Hill FC Brookvale FC Team Harbord FC Narrabeen FC	17 17 17 17 17 17 17 17 17 17 14 14	14 10 8 8 6 5 4 2 1 Leag W	2 6 3 5 3 5 1 3 3 3 ue - D	1 1 4 4 6 6 11 10 12 13 W12 L	0 0 0 0 0 0 0 0 0 /3 Forf.	46 22 36 21 18 28 20 17 15 7 GF 54 41	7 8 13 11 19 13 48 36 44 31 GA 13	39 14 23 10 -1 15 -28 -19 -29 -24 GD 41 22	44 36 33 28 27 23 16 15 8 6 PTS 39 28	0 0 0 -1 0 0 0 -1 0 Adj.
1 2 3 4 5 6 7 8 9 10 Pos 1 2 3	Forest Killarney FC Manly Vale FC B Manly Allambie United FC Manly Vale FC A Harbord FC CC Strikers FC A CC Strikers FC B Curl Curl FC Beacon Hill FC Brookvale FC Team Harbord FC Narrabeen FC Forest Killarney FC	17 17 17 17 17 17 17 17 17 17 14 14 14	14 10 10 8 8 6 5 4 2 1 Leag W 13 9	2 6 3 5 3 5 1 3 3 3 3 Ue- D	1 1 4 4 6 6 11 10 12 13 W12 L 1 4 4	0 0 0 0 0 0 0 0 0 /3 Forf. 1 0	46 22 36 21 18 28 20 17 15 7 GF 54 41 28	7 8 13 11 19 13 48 36 44 31 GA 13 19	39 14 23 10 -1 15 -28 -19 -29 -24 GD 41 22 13	44 36 33 28 27 23 16 15 8 6 PTS 39 28 28	0 0 0 -1 0 0 0 -1 0 Adj. 0
1 2 3 4 5 6 7 8 9 10 Pos 1 2 3 4	Forest Killarney FC Manly Vale FC B Manly Allambie United FC Manly Vale FC A Harbord FC CC Strikers FC A CC Strikers FC B Curl Curl FC Beacon Hill FC Brookvale FC Team Harbord FC Narrabeen FC Forest Killarney FC Seaforth FC A	17 17 17 17 17 17 17 17 17 17 14 14 14 14	14 10 8 8 6 5 4 2 1 Leag W 13 9 9	2 6 3 5 1 3 3 3 5 1 0 1 1 2	1 1 4 4 6 6 11 10 12 13 W12 L 1 4 4 5	0 0 0 0 0 0 0 0 0 0 /3 Forf. 1 0 0	46 22 36 21 18 28 20 17 15 7 GF 54 41 28 21	7 8 13 11 19 13 48 36 44 31 GA 13 19 15 20	39 14 23 10 -1 15 -28 -19 -29 -24 GD 41 22 13 1	44 36 33 28 27 23 16 15 8 6 PTS 39 28 28 23	0 0 0 -1 0 0 0 -1 0 Adj. 0 0
1 2 3 4 5 6 7 8 9 10 Pos 1 2 3 4 5	Forest Killarney FC Manly Vale FC B Manly Allambie United FC Manly Vale FC A Harbord FC CC Strikers FC A CC Strikers FC B Curl Curl FC Beacon Hill FC Brookvale FC Team Harbord FC Narrabeen FC Forest Killarney FC Seaforth FC A Seaforth FC B	17 17 17 17 17 17 17 17 17 17 14 14 14 14 14	14 10 8 8 6 5 4 2 1 Leag W 13 9 7 6	2 6 3 5 3 5 1 3 3 3 4 0 1 1 2 2	1 1 4 4 6 6 11 10 12 13 W12 L 1 4 4 5 6	0 0 0 0 0 0 0 0 0 /3 Forf. 1 0 0	46 22 36 21 18 28 20 17 15 7 GF 54 41 28 21 17	7 8 13 11 19 13 48 36 44 31 GA 13 19 15 20 17	39 14 23 10 -1 15 -28 -19 -29 -24 GD 41 22 13 1 0	44 36 33 28 27 23 16 15 8 6 PTS 39 28 28 23 20	0 0 0 -1 0 0 0 -1 0 Adj. 0 0
1 2 3 4 5 6 7 8 9 10 Pos 1 2 3 4 5 6	Forest Killarney FC Manly Vale FC B Manly Allambie United FC Manly Vale FC A Harbord FC CC Strikers FC A CC Strikers FC B Curl Curl FC Beacon Hill FC Brookvale FC Team Harbord FC Narrabeen FC Forest Killarney FC Seaforth FC A Seaforth FC B	17 17 17 17 17 17 17 17 17 17 14 14 14 14 14 14	14 10 8 8 6 5 4 2 1 Leag W 13 9 9 7 6 5	2 6 3 5 3 5 1 3 3 3 3 0 1 1 2 2 1	1 1 4 4 6 6 11 10 12 13 W12 L 1 4 4 5 6	0 0 0 0 0 0 0 0 0 0 /3 Forf. 1 0 0 0	46 22 36 21 18 28 20 17 15 7 GF 54 41 28 21 17 23	7 8 13 11 19 13 48 36 44 31 GA 13 19 15 20 17 31	39 14 23 10 -1 15 -28 -19 -29 -24 GD 41 22 13 1 0 -8	44 36 33 28 27 23 16 15 8 6 PTS 39 28 28 23 20 16	0 0 0 -1 0 0 0 -1 0 Adj. 0 0 0
1 2 3 4 5 6 7 8 9 10 Pos 1 2 3 4 5	Forest Killarney FC Manly Vale FC B Manly Allambie United FC Manly Vale FC A Harbord FC CC Strikers FC A CC Strikers FC B Curl Curl FC Beacon Hill FC Brookvale FC Team Harbord FC Narrabeen FC Forest Killarney FC Seaforth FC A Seaforth FC B	17 17 17 17 17 17 17 17 17 17 14 14 14 14 14	14 10 8 8 6 5 4 2 1 Leag W 13 9 7 6	2 6 3 5 3 5 1 3 3 3 4 0 1 1 2 2	1 1 4 4 6 6 11 10 12 13 W12 L 1 4 4 5 6	0 0 0 0 0 0 0 0 0 /3 Forf. 1 0 0	46 22 36 21 18 28 20 17 15 7 GF 54 41 28 21 17	7 8 13 11 19 13 48 36 44 31 GA 13 19 15 20 17	39 14 23 10 -1 15 -28 -19 -29 -24 GD 41 22 13 1 0	44 36 33 28 27 23 16 15 8 6 PTS 39 28 28 23 20	0 0 0 -1 0 0 0 -1 0 Adj. 0 0

		L	eagu	e - \	W12/	'3 A					
Pos	Team	Р	w	D	L	Forf.	GF	GA	GD	PTS	Adj.
1	Narrabeen FC	2	2	0	0	0	6	0	6	6	0
2	Harbord FC	2	2	0	0	0	4	2	2	6	0
3	Seaforth FC A	2	0	0	2	0	1	4	-3	0	0
4	Forest Killarney FC	2	0	0	2	0	1	6	-5	0	0
		L	eagu	e - \	W12/	3 B					
Pos	Team	Р	W	D	L	Forf.	GF	GA	GD	PTS	Adj.
1	Seaforth FC B	2	2	0	0	0	4	1	3	6	0
2	Seaforth FC C	2	1	0	1	0	4	1	3	3	0
3	Avalon SC	2	1	0	1	0	3	4	-1	3	0
4	Wakehurst FC	2	0	0	2	0	1	6	-5	0	0
			Leag	ue -	W12	/4					
Pos	Team	P	W	D	L	Forf.	GF	GA	GD	PTS	Adj.
1	Forest Killarney FC	14	11	1	2	0	42	16	26	34	0
2	Beacon Hill FC	14	10	2	2	0	48	15	33	32	0
3	Seaforth FC	14	8	0	6	0	20	16	4	24	0
4	Pittwater RSL FC	14	6	2	6	0	35	24	11	20	0
5	Mosman FC A	14	5	3	6	0	31	27	4	18	0
6	Mosman FC B	14	5	3	6	1	20	28	-8	18	0
7	Curl Curl FC	14	3	0	11	0	16	46	-30	9	0
8	CC Strikers FC	14	1	3	10	0	11	51	-40	6	0
		L	eagu	e - \	W12/	4 A					
Pos	Team	Р	W	D	L	Forf.	GF	GA	GD	PTS	Adj.
1	Forest Killarney FC	2	2	0	0	0	4	0	4	6	0
2	Beacon Hill FC	2	1	1	0	0	3	2	1	4	0
3	Seaforth FC	2	0	1	1	0	0	2	-2	1	0
4	Pittwater RSL FC	2	0	0	2	0	2	5	-3	0	0
		L	eagu	e - \	W12/	4 B					
Pos	Team	Р	W	D	L	Forf.	GF	GA	GD	PTS	Adj.
1	Mosman FC A	2	2	0	0	0	6	0	6	6	0
2	Mosman FC B	2	1	0	1	0	1	4	-3	3	0
3	Curl Curl FC	2	1	0	1	0	2	1	1	3	0
4	CC Strikers FC	2	0	0	2	0	0	4	-4	0	0

			Leag	ue -	W13	/1					
Pos	Team	P	w	D	L	Forf.	GF	GA	GD	PTS	Adj.
1	BTH Raiders SC	14	11	2	1	0	51	10	41	35	0
2	Seaforth FC	14	11	2	1	0	39	16	23	35	0
3	CC Strikers FC	14	10	1	3	0	56	19	37	31	0
4	Pittwater RSL FC	14	6	2	6	0	23	18	5	20	0
5	Curl Curl FC	14	5	3	6	0	18	24	-6	18	0
6	Avalon SC	14	3	1	10	0	16	30	-14	10	0
7	Wakehurst FC	14	2	2	10	0	12	41	-29	8	0
8	Narrabeen FC	14	1	1	12	0	9	66	-57	4	0
		L	eagu	e - \	N13/	1 A					
Pos	Team	Р	W	D	L	Forf.	GF	GA	GD	PTS	Adj.
1	BTH Raiders SC	3	3	0	0	0	6	1	5	9	0
2	Seaforth FC	3	2	0	1	0	3	2	1	6	0
3	CC Strikers FC	3	1	0	2	0	2	5	-3	3	0
4	Pittwater RSL FC	3	0	0	3	0	0	3	-3	0	0
	-		Ĭ		N13/		6 5		65	DTC	0.41
_	Team	Р	W	D	L	Forf.	GF	GA	GD	PTS	Adj.
1	Curl Curl FC	2	1	1	0	0	5	0	5	4	0
2	Avalon SC Wakehurst FC	2	1	1	0	0	1	0	1 0	4	0
4	Narrabeen FC	2	0	0	2	1	1	1 6	-6	3	0
4	Natrabeenic				W13		0	0	-0	0	U
Pos	Team	P	W	D	L	Forf.	GF	GA	GD	PTS	Adj.
1	Pittwater RSL FC A	11	9	0	2	0	42	10	32	27	0
2	Manly Allambie United FC	11	7	2	2	0	28	7	21	23	0
3	Seaforth FC	11	6	4	1	0	16	6	10	22	0
4	Brookvale FC	11	6	2	3	1	18	13	5	20	0
5	Pittwater RSL FC B	11	4	4	3	0	21	19	2	16	0
6	BTH Raiders SC	11	4	3	4	0	19	23	-4	15	0
7	CC Strikers FC A	11	5	0	6	0	21	27	-6	15	0
8	CC Strikers FC B	11	4	2	5	0	28	20	8	14	0
9	Beacon Hill FC	11	4	2	5	0	20	20	0	14	0
10	Harbord FC	11	3	3	5	0	10	22	-12	12	0
11	Avalon SC	11	2	1	8	0	17	33	-16	7	0
12	Mosman FC	11	0	1	10	1	4	44	-40	1	0

		Lea	gue -	W1	3/2	Split A					
Pos	Team	Р	W	D	L	Forf.	GF	GA	GD	PTS	Adj.
1	Pittwater RSL FC A	5	4	0	1	0	61	15	46	39	0
2	Manly Allambie United FC	5	3	0	2	0	34	10	24	32	0
3	Brookvale FC	5	4	0	1	0	35	19	16	32	0
4	Seaforth FC	5	1	0	4	0	21	16	5	25	0
5	Pittwater RSL FC B	5	3	0	2	0	27	32	-5	25	0
6	BTH Raiders SC	5	0	0	5	0	22	42	-20	15	0
		Lea	gue -	W1	3/2	Split B					
Pos	Team	Р	W	D	L	Forf.	GF	GA	GD	PTS	Adj.
1	Beacon Hill FC	4	3	1	0	0	29	23	6	23	0
2	CC Strikers FC A	4	2	1	1	0	31	34	-3	22	0
3	CC Strikers FC B	4	1	2	1	0	36	26	10	19	0
4	Harbord Football Club	4	2	1	1	0	17	27	-10	19	0
5	Avalon SC	4	1	1	2	0	22	40	-18	11	0
6	Mosman Football Club	4	0	0	4	0	10	61	-51	1	0
			Leag								
Pos	Team	Р	W	D	L	Forf.	GF	GA	GD	PTS	Adj.
1	Seaforth FC B	11	9	1	1	0	35	8	27	28	0
2	Curl Curl FC	11	8	2	1	0	35	5	30	26	0
3	Avalon SC	11	7	2	2	0	20	8	12	23	0
4	Seaforth FC A	11	6	4	1	0	29	12	17	22	0
5	Wakehurst FC	11	5	2	4	0	27	27	0	17	0
6	Narrabeen FC	11	4	3	4	0	23	25	-2	15	0
7	Forest Killarney FC	11	4	2	5	0	15	20	-5	14	0
8	CC Strikers FC	11	3	3	5	0	17	26	-9	12	0
9	Manly Allambie United FC	11	2	3	6	1	15	29	-14	9	0
10		11	2	2	7	0	12	18	-6	8	0
11	Pittwater RSL FC	11	1	3	7	0	12	30	-18	6	0
12	Manly Vale FC	11	0	3	8	0	5	37	-32	3	0
						Split A	6 -				
	Team	P	W	D	L	Forf.	GF	GA	GD	PTS	Adj.
1	Seaforth FC B	5	3	1	1	0	41	13	28	38	0
2	Curl Curl FC	5	2	2	1	0	46	16	30	34	0
3	Seaforth FC A	5	3	0	2	0	39	19	20	31	0
4	Avalon SC	5	1	1	3	0	23	13	10	27	0
5	Narrabeen FC	5	2	2	1	0	30	30	0	23	0
6	Wakehurst FC	5	0	2	3	0	34	38	-4	19	0

		Lea	gue -	· W1	13/3 9	Split B					
Pos	Team	P	W	D	L	Forf.	GF	GA	GD	PTS	Adj.
1	CC Strikers FC	4	4	0	0	0	28	26	2	24	0
2	Forest Killarney FC	4	1	3	0	0	23	23	0	20	0
3	Manly Allambie United FC	4	1	1	2	0	21	41	-20	13	0
4	Seaforth FC C	4	1	1	2	0	18	26	-8	12	0
5	Pittwater RSL FC	4	1	1	2	0	13	33	-20	10	0
6	Manly Vale FC	4	1	0	3	0	7	45	-38	6	0
			Leag	ue -	W14	/1					
Pos	Team	P	W	D	L	Forf.	GF	GA	GD	PTS	Adj.
1	CC Strikers FC A	14	13	0	1	0	49	8	41	39	0
2	Wakehurst FC	14	11	1	2	0	43	11	32	34	0
3	Manly Allambie United FC A	14	10	2	2	0	44	21	23	32	0
4	Harbord FC	14	5	2	7	0	21	24	-3	17	0
5	Avalon SC	14	5	1	8	0	30	28	2	16	0
6	Manly Allambie United FC B	14	3	4	7	0	11	27	-16	13	0
7	CC Strikers FC B	14	3	1	10	0	18	45	-27	10	0
8	Forest Killarney FC	14	0	1	13	0	7	59	-52	1	0
		L	eagu	e - \	W14/	1 A					
Pos	Team	P	W	D	L	Forf.	GF	GA	GD	PTS	Adj.
1	Wakehurst FC	3	2	1	0	0	5	1	4	7	0
2	CC Strikers FC	3	1	2	0	0	3	2	1	5	0
3	Manly Allambie United FC A	3	0	2	1	0	2	3	-1	2	0
4	Harbord FC	3	0	1	2	0	1	5	-4	1	0
					W14/						
	Team	Р	W	D	L	Forf.	GF	GA	GD	PTS	Adj.
1	CC Strikers FC	2	2	0	0	0	5	0	5	6	0
2	Avalon SC	2	1	0	1	0	2	1	1	3	0
3	Manly Allambie United FC B	2	1	0	1	0	1	1	0	3	0
4	Forest Killarney FC	2	0	0	2	0	0	6	-6	0	0
			Ŭ		W14		0.5		6 5	D=0	
	Team	Р	W	D	L	Forf.	GF	GA	GD	PTS	Adj.
1	Pittwater RSL FC	14	13	1	0	0	86	9	77	40	0
2	Curl Curl FC A	14	10	3	1	0	43	10	33	33	0
3	Seaforth FC A	14	8	2	4	0	33	19	14	26	0
4	CC Strikers FC	14	7	2	5	0	25	24	1	23	0
5	Curl Curl FC B	14	4	3	7	0	21	39	-18	15	0
6	Seaforth FC B	14	4	2	8	0	18	31	-13	14	0
7	Narrabeen FC	14	1	3	10	0	11	42	-31	6	0
8	Dee Why FC	14	0	2	12	0	10	73	-63	2	0

		L	eagu	e - \	N14/	2 A					
Pos	Team	P	W	D	L	Forf.	GF	GA	GD	PTS	Adj.
1	Pittwater RSL FC	2	2	0	0	0	13	1	12	6	0
2	Curl Curl FC A	2	1	1	0	0	2	1	1	4	0
3	Seaforth FC A	2	0	1	1	0	1	7	-6	1	0
4	CC Strikers FC	2	0	0	2	0	1	8	-7	0	0
		L	eagu	e - \	W14/	2 B					
Pos	Team	P	W	D	L	Forf.	GF	GA	GD	PTS	Adj.
1	Seaforth FC B	2	2	0	0	0	2	0	2	6	0
2	Dee Why FC	2	1	1	0	0	3	2	1	4	0
3	Narrabeen FC	2	0	1	1	0	1	2	-1	1	0
4	Curl Curl FC B	2	0	0	2	0	1	3	-2	0	0
			Leag	ue -	W14						
Pos	Team	Р	W	D	L	Forf.	GF	GA	GD	PTS	Adj.
1	Brookvale FC	15	11	2	2	0	58	17	41	35	0
2	Pittwater RSL FC	15	9	3	3	0	39	25	14	30	0
3	Harbord FC	15	7	5	3	0	32	15	17	26	0
4	Mosman FC	15	6	5	4	0	17	24	-7	23	0
5	Manly Allambie United FC	15	6	2	7	0	21	25	-4	20	0
6	Wakehurst FC	15	5	3	7	1	29	30	-1	18	0
7	Avalon SC	15	4	6	5	1	21	25	-4	18	0
8	Seaforth FC	15	2	4	9	1	10	33	-23	10	0
9	CC Strikers FC	16	1	4	11 W15	0	11	44	-33	7	0
Pos	Team	P	Leag W	ue - D	L	Forf.	GF	GA	GD	PTS	Adj.
1	Wakehurst FC	17	17	0	0	0	95	2	93	51	0
2	Seaforth FC A	17	15	0	2	0	97	3	94	45	0
3	Seaforth FC B	17	10	3	4	0	50	33	17	33	0
4	CC Strikers FC	17	10	3	4	0	43	33	10	33	0
5	Narrabeen FC	17	6	4	7	0	26	20	6	22	0
6	Dee Why FC	17	6	2	9	0	29	50	-21	20	0
7	Avalon SC	17	4	3	10	0	27	58	-31	15	0
8	Curl Curl FC	17	4	1	12	0	27	63	-36	13	0
9	Pittwater RSL FC	17	4	1	12	2	29	83	-54	11	-2
10	Manly Vale FC	17	0	1	16	0	11	89	-78	1	0

			Leag	ue -	W15	/2					
Pos	Team	Р	w	D	L	Forf.	GF	GA	GD	PTS	Adj.
1	CC Strikers FC	15	11	1	3	0	55	26	29	34	0
2	Wakehurst FC	15	11	1	3	0	43	21	22	34	0
3	BTH Raiders SC	15	11	0	4	0	41	12	29	33	0
4	Harbord FC	15	10	1	4	0	35	16	19	31	0
5	Narrabeen FC	16	9	2	5	1	48	29	19	29	0
6	Avalon SC	15	4	3	8	2	17	31	-14	15	0
7	Brookvale FC	15	3	2	10	1	23	38	-15	11	0
8	Dee Why FC	15	3	1	11	0	20	37	-17	10	0
9	Seaforth FC	15	0	1	14	2	5	77	-72	-1	-2
			Leag	ue -	W16	/1					
Pos	Team	Р	W	D	L	Forf.	GF	GA	GD	PTS	Adj.
1	Pittwater RSL FC	14	12	2	0	0	52	5	47	38	0
2	Seaforth FC	14	10	2	2	0	55	8	47	32	0
3	Wakehurst FC	14	8	1	5	0	31	17	14	25	0
4	Avalon SC	14	7	3	4	1	21	22	-1	24	0
5	Manly Vale FC	14	7	2	5	0	34	20	14	23	0
6	Curl Curl FC	14	4	2	8	0	22	23	-1	14	0
7	Brookvale FC	14	2	0	12	1	14	51	-37	6	0
8	Mosman FC	14	0	0	14	1	8	91	-83	0	0
		L	eagu	e - \	W16/	1 A					
Pos	Team	Р	W	D	L	Forf.	GF	GA	GD	PTS	Adj.
1	Pittwater RSL FC	3	2	1	0	0	6	1	5	7	0
2	Seaforth FC	3	2	1	0	0	4	0	4	7	0
3	Avalon SC	3	0	1	2	0	2	6	-4	1	0
4	Wakehurst FC	3	0	1	2	0	3	8	-5	1	0
			Ţ		W16/						
Pos	Team	Р	W	D	L	Forf.	GF	GA	GD	PTS	Adj.
1	Brookevale FC	2	2	0	0	0	10	1	9	6	0
2	Manly Vale FC	2	2	0	0	0	6	1	5	6	0
3	Curl Curl FC	2	0	0	2	0	1	7	-6	0	0
4	Mosman FC	2	0	0	2	1	1	9	-8	0	0

			Leag	ue -	W16	/2					
Pos	Team	Р	W	D	L	Forf.	GF	GA	GD	PTS	Adj.
1	CC Strikers FC	11	10	0	1	0	44	12	32	30	0
2	Curl Curl FC	11	9	1	1	0	30	7	23	28	0
3	Manly Vale FC	11	7	0	4	0	31	15	16	21	0
4	Brookvale FC A	11	7	0	4	0	19	10	9	21	0
5	Narrabeen FC	11	6	2	3	0	17	19	-2	20	0
6	Beacon Hill FC	11	5	0	6	0	24	29	-5	15	0
7	Forest Killarney FC	11	4	2	5	0	13	16	-3	14	0
8	Wakehurst FC	11	4	1	6	0	21	32	-11	13	0
9	Harbord FC	11	3	2	6	0	14	17	-3	11	0
10	Avalon SC	11	3	1	7	1	9	17	-8	10	0
11	Brookvale FC B	11	2	1	8	0	5	25	-20	7	0
12	Pittwater RSL FC	11	1	0	10	0	8	36	-28	3	0
		Lea	gue -	W1	.6/2 \$	Split A					
Pos	Team	P	W	D	L	Forf.	GF	GA	GD	PTS	Adj.
1	Curl Curl FC	5	4	0	1	0	40	11	29	40	0
2	CC Strikers FC	5	3	0	2	0	50	18	32	39	0
3	Manly Vale FC	5	4	0	1	0	42	21	21	33	0
4	Narrabeen FC	5	2	0	3	1	22	29	-7	26	0
5	Brookvale FC A	5	0	0	5	0	25	24	1	21	0
6	Beacon Hill FC	5	2	0	3	0	34	37	-3	21	0
		Lea	gue -	W1	.6/2 \$	Split B					
Pos	Team	Р	W	D	L	Forf.	GF	GA	GD	PTS	Adj.
1	Wakehurst FC	4	4		0	0	34	37	-3	25	0
2	Forest Killarney FC	4	2	1	1	0	19	18	1	21	0
3	Harbord FC	4	2	0	2	0	21	23	-2	17	0
4	Brookvale FC B	4	1	2	1	0	11	30	-19	12	0
5	Avalon SC	4	0	1	3	1	11	29	-18	9	0
6	Pittwater RSL FC	4	0	2	2	0	11	43	-32	5	0
					W18						
Pos	Team	Р	W	D	L	Forf.	GF	GA	GD	PTS	Adj.
1	Manly Vale FC	15	10	2	3	0	51	21	30	32	0
2	Brookvale FC	15	7	3	5	0	45	28	17	24	0
3	Forest Killarney FC	15	7	1	7	0	22	40	-18	22	0
4	Wakehurst FC	15	6	2	7	1	33	31	2	20	0
5	Narrabeen FC	15	5	2	8	0	25	41	-16	17	0
6	Dee Why FC	15	4	2	9	0	24	39	-15	14	0

		L	eagu	e - \	W18/	1 A					
Pos	Team	Р	w	D	L	Forf.	GF	GA	GD	PTS	Adj.
1	Forest Killarney FC	3	2	1	0	0	5	1	4	7	0
2	Wakehurst Football Club	3	2	1	0	0	5	2	3	7	0
3	Brookvale FC	3	1	0	2	0	3	5	-2	3	0
4	Manly Vale FC	3	0	0	3	0	2	7	-5	0	0
		L	eagu	e - \	W18/	1 B					
Pos	Team	Р	W	D	L	Forf.	GF	GA	GD	PTS	Adj.
1	Narrabeen FC	1	1	0	0	0	5	0	5	3	0
2	Dee Why FC	1	0	0	1	1	0	5	-5	0	0
			Leag	ue -	W18	/2					
Pos	Team	Р	W	D	L	Forf.	GF	GA	GD	PTS	Adj.
1	Curl Curl FC	17	15	1	1	0	98	16	82	46	0
2	BTH Raiders SC	17	12	4	1	0	86	24	62	40	0
3	Wakehurst FC A	17	11	2	4	0	68	28	40	35	0
4	Seaforth FC	17	10	2	5	0	77	31	46	32	0
5	Wakehurst FC B	17	9	2	6	0	54	38	16	29	0
6	Avalon SC	17	6	2	9	0	42	50	-8	20	0
7	Pittwater RSL FC	17	6	1	10	2	25	53	-28	17	-2
8	CC Strikers FC	17	5	1	11	0	25	63	-38	16	0
9	Brookvale FC	17	2	1	14	2	11	93	-82	7	0
10	Manly Allambie United FC	17	1	0	16	1	13	103	-90	3	0
			Lea	gue	- WP	L					
Pos	Team	P	W	D	L	Forf.	GF	GA	GD	PTS	Adj.
1	Seaforth FC	14	11	2	1	0	32	9	23	35	0
2	Beacon Hill FC	14	11	1	2	0	45	14	31	34	0
3	Manly Vale FC	14	10	1	3	0	41	15	26	31	0
4	Wakehurst FC	14	5	3	6	0	23	24	-1	18	0
5	Curl Curl FC	14	2	7	5	0	20	27	-7	13	0
6	Brookvale FC	14	2	4	8	0	11	23	-12	10	0
7	Pittwater RSL FC	14	2	3	9	0	11	32	-21	9	0
8	Manly Allambie United FC	14	1	3	10	0	15	54	-39	6	0

			Leag	ue -	WPL	/R					
Pos	Team	Р	W	D	L	Forf.	GF	GA	GD	PTS	Adj.
1	Manly Vale FC	14	12	2	0	0	47	5	42	38	0
2	Seaforth FC	14	10	1	3	0	47	17	30	31	0
3	Beacon Hill FC	14	9	3	2	0	43	12	31	30	0
4	Wakehurst FC	14	8	0	6	0	21	24	-3	24	0
5	Curl Curl FC	14	6	1	7	0	22	21	1	19	0
6	Brookvale FC	14	4	1	9	0	11	26	-15	13	0
7	Pittwater RSL FC	14	2	0	12	0	12	39	-27	6	0
8	Manly Allambie United FC	14	1	0	13	0	9	68	-59	3	0
			Leag	ue -	WAL	./1					
Pos	Team	P	W	D	L	Forf.	GF	GA	GD	PTS	Adj.
1	Brookvale FC	14	12	1	1	0	60	15	45	37	0
2	Narrabeen FC	14	10	0	4	0	27	11	16	30	0
3	Mosman FC	14	8	1	5	0	25	19	6	25	0
4	Avalon SC	14	7	1	6	0	29	29	0	22	0
5	Wakehurst FC	14	7	0	7	0	21	24	-3	21	0
6	BTH Raiders SC	14	6	1	7	0	32	25	7	19	0
7	Manly Vale FC	14	1	3	10	0	14	35	-21	6	0
8	Beacon Hill FC	14	1	1	12	2	11	61	-50	2	-2
			Ĭ		WAL/						
	Team	Р	W	D	L	Forf.	GF	GA	GD	PTS	Adj.
1	Brookvale FC	3	2	1	0	0	11	4	7	7	0
2	Mosman FC	3	1	1	1	0	7	7	0	4	0
3	Avalon SC	3	1	1	1	0	5	6	-1	4	0
4	Narrabeen FC	3	0	1	2	0	2	8	-6	1	0
			Ţ		WAL/		0.5		6 5	DT6	
	Team Priday 66	P	W	D	L	Forf.	GF	GA	GD	PTS	Adj.
1	BTH Raiders SC	3	3	0	0	0	8	5	3	9	0
2	Manly Vale FC	3	2	0	1	0	10	4	6	6	0
3	Wakehurst FC	3	1	0	2	0	10	8	2	3	0
4	Beacon Hill FC	3	0	0	3	1	1	12	-11	0	0

			Leag	ue -	WAL	/3					
Pos	Team	Р	W	D	L	Forf.	GF	GA	GD	PTS	Adj.
1	Manly Vale FC	17	16	1	0	0	61	10	51	49	0
2	Curl Curl FC	17	14	2	1	0	59	17	42	44	0
3	BTH Raiders SC	17	10	2	5	0	57	31	26	32	0
4	Beacon Hill FC	17	8	3	6	0	38	24	14	27	0
5	Harbord FC	17	7	4	6	0	35	32	3	25	0
6	Wakehurst FC A	18	6	3	9	1	26	32	-6	21	0
7	Pittwater RSL FC	17	6	1	10	0	26	43	-17	19	0
8	Manly Allambie United FC	17	4	1	12	1	13	53	-40	13	0
9	Forest Killarney FC	17	3	2	12	2	17	53	-36	9	-2
10	Wakehurst FC B	18	1	3	14	1	13	50	-37	6	0
			Leag	ue -	WAL	/4					
Pos	Team	P	W	D	L	Forf.	GF	GA	GD	PTS	Adj.
1	Manly Allambie United FC	17	9	3	5	0	37	18	19	30	0
2	Avalon SC	17	10	0	7	0	30	30	0	30	0
3	Narrabeen FC	17	8	3	6	0	41	30	11	27	0
4	Wakehurst FC	17	8	3	6	1	23	22	1	27	0
5	Mosman FC	17	6	8	3	0	38	29	9	26	0
6	BTH Raiders SC	17	7	2	8	0	39	37	2	23	0
7	Forest Killarney FC	17	6	4	7	0	44	41	3	22	0
8	Brookvale FC	17	6	4	7	0	31	35	-4	22	0
9	CC Strikers FC	17	5	2	10	0	24	33	-9	17	0
10	Seaforth FC	17	4	3	10	1	21	53	-32	15	0
			Ŭ		W40						
Pos	Team	Р	W	D	L	Forf.	GF	GA	GD	PTS	Adj.
1	Forest Killarney FC	14	13	1	0	0	80	6	74	40	0
2	Wakehurst FC	14	12	1	1	0	48	7	41	37	0
3	Manly Allambie United FC	14	6	3	5	0	22	23	-1	21	0
4	Curl Curl FC B	14	4	4	6	0	18	32	-14	16	0
5	Curl Curl FC A	14	4	3	7	1	20	30	-10	15	0
6	CC Strikers FC	14	4	1	9	0	15	43	-28	12	-1
7	Manly Vale FC	14	3	2	9	0	6	30	-24	11	0
8	Narrabeen FC	14	1	3	10	0	11	49	-38	6	0

		L	eagu	e - \	N40/	′1 A					
Pos	Team	Р	W	D	L	Forf.	GF	GA	GD	PTS	Adj.
1	Forest Killarney FC	3	3	0	0	0	13	0	13	9	0
2	Wakehurst FC	3	2	0	1	0	8	2	6	6	0
3	Manly Allambie United FC	3	1	0	2	0	3	9	-6	3	0
4	Curl Curl FC	3	0	0	3	0	0	13	-13	0	0
		L	eagu	e - \	N40/	′1 B					
Pos	Team	P	W	D	L	Forf.	GF	GA	GD	PTS	Adj.
1	Curl Curl FC A	3	3	0	0	0	7	3	4	9	0
2	Manly Vale FC	3	1	1	1	0	5	3	2	4	0
3	Narrabeen FC	3	1	1	1	0	3	4	-1	4	0
4	CC Strikers FC	3	0	0	3	0	1	6	-5	-1	-1
			Leag	ue -	W40	/2					
Pos	Team	Р	W	D	L	Forf.	GF	GA	GD	PTS	Adj.
1	Curl Curl FC	14	9	1	4	0	35	19	16	28	0
2	Forest Killarney FC	14	8	3	3	0	26	11	15	27	0
3	Seaforth FC	14	8	0	6	1	22	29	-7	24	0
4	Dee Why FC	14	7	2	5	0	20	13	7	23	0
5	Manly Allambie United FC	14	6	2	6	0	24	23	1	20	0
6	Brookvale FC	14	5	2	7	0	22	30	-8	17	0
7	Pittwater RSL FC	14	4	1	9	0	34	39	-5	13	0
8	Beacon Hill FC	14	3	1	10	0	15	34	-19	10	0
		L	eagu	e - \	N40/	2 A					
Pos	Team	Р	W		L		GF	GA	GD	PTS	Adj.
1	Forest Killarney FC	3	2	1	0	0	4	2	2	7	0
2	Curl Curl FC	3	1	2	0	0	3	1	2	5	0
3	Dee Why FC	3	0	2	1	0	2	3	-1	2	0
4	Seaforth FC	3	0	1	2	0	1	4	-3	1	0
			eagu								
	Team	P	W	D	L	Forf.	GF	GA	GD	PTS	Adj.
1	Manly Allambie United FC	3	2	0	1	0	7	6	1	6	0
2	Pittwater RSL FC	3	1	1	1	0	7	6	1	4	0
3	Brookvale FC	3	1	1	1	0	2	4	-2	4	0
4	Beacon Hill FC	3	1	0	2	0	4	4	0	3	0

		L	eagu	e -	W40	0/3					
Pos	Team	Р	W	D	L	Forf.	GF	GA	GD	PTS	Adj.
1	Wakehurst FC	15	14	1	0	0	42	8	34	43	0
2	CC Strikers FC	15	11	1	3	0	38	12	26	34	0
3	BTH Raiders SC	15	6	3	6	0	16	15	1	21	0
4	Forest Killarney FC	15	6	2	7	1	20	18	2	20	0
5	Manly Allambie United FC A	15	4	1	10	0	14	35	-21	13	0
6	Manly Allambie United FC B	15	0	0	15	0	2	44	-42	0	0
		Le	ague	: - V	V40,	/3 A					
			_								
Pos	Team	P	W	D	L	Forf.	GF	GA	GD	PTS	Adj.
Pos 1	Team Wakehurst FC	P 3					GF 4	GA 0	GD 4	PTS 9	Adj.
			W	D	L	Forf.					<u> </u>
1	Wakehurst FC	3	W 3	0	L	Forf.	4	0	4	9	0
1 2	Wakehurst FC CC Strikers FC	3	W32	D 0 0	0 1	Forf. 0 0	4 8	0	4 5	9 6	0
1 2 3	Wakehurst FC CC Strikers FC Forest Killarney FC	3 3 3 3	W320	0 0 1 1	1 2 2	Forf. 0 0 0 0	4 8 0	0 3 1	4 5 -4	9 6 1	0 0 0
1 2 3 4	Wakehurst FC CC Strikers FC Forest Killarney FC	3 3 3 3	W3200	0 0 1 1	1 2 2	Forf. 0 0 0 0	4 8 0	0 3 1	4 5 -4	9 6 1	0 0 0
1 2 3 4	Wakehurst FC CC Strikers FC Forest Killarney FC BTH Raiders SC	3 3 3 4 Le	W 3 2 0 0 eague	D 0 0 1 1	L 0 1 2 2 V40	Forf. 0 0 0 0 // 3 B	4 8 0 0	0 3 1 5	4 5 -4 -5	9 6 1 1	0 0 0 0



MANLY WARRINGAH FOOTBALL ASSOCIATION Ltd

Seventy Fifth Annual General Meeting MINUTES

Monday 28th November 2022 7.30pm

Item 1	Welcome and confirmation of Chair for the meeting	
	As David Wilson had recently had an operation, Terry Gatward was confirmed as Chairman for the meeting, which commenced at 7.36pm.	
	Terry welcomed all attendees to the 75th Annual General Meeting. He thanked all Clubs and the MWFRA for their efforts on behalf of the Board and MWFA.	
	The life members were also welcomed – Linda Ward, Rhonda Ferguson, Ed Neill, Don Gale, John Mesite and Jackie Higgins.	
Item 2	Attendees (as per attendance book)	
Item 3	Apologies	
	Apologies were received from Stuart Nairn, Trevor Watson, Leon Brilman, Keith Pester, Andrew Bustos, Alex Green, Ray Fanning and Jeff Smit.	
Item 4	Quorum	
	A quorum was confirmed as present.	
Item 5	Proxy appointments	
	There were no proxy appointments.	
Item 6	Confirm the Minutes of the 2020 AGM	
	Confirmation was moved by Richard Pike, seconded by Toby Williams.	
	THE MOTION WAS CARRIED BY MEMBERS	
Item 7	Matters Arising from the 2020 AGM minutes	
	There were none.	
Item 8	Presentation of Meritorious Service Awards	

8.1 Stephen Calacouras (Forest Killarney Football Club) Steven has been a vibrant member of the MWFA community for 20 years, with Wakehurst, CC Strikers and more recently with Forest Killarney, acting as coach, manager, volunteer and committee member. Steve has a particular passion for matchday set up at Melwood and has been a driving force in the enhancement of the women's and girls' program at Forest Killarney. For his service to the Forest Killarney Football Club and the MWFA competitions, we are delighted to award Steven Calacouras the MWFA Meritorious Service Award. The MWFA presented Stephen Calacouras with a Meritorious Service Award. 8.2 Alan Glixman (Seaforth Football Club) Alan, or "Al" as he is affectionately known has been involved as a coach and manager since his sons started playing football. Al joined the Seaforth committee in 2008 assisting with training, ground and team coordination before stepping up to take on the role of Club Secretary. In recent years he has taken on the added responsibilities around COVID plans and compliance, and upgrading the club website and taking on added roles to fill gaps. For his service to Seaforth and the MWFA competitions, we are delighted to award Alan Glixman the MWFA Meritorious Service Award. The MWFA presented Alan Glixman with a Meritorious Service Award. 8.3 Giuseppe Guerrera (Forest Killarney Football Club) Giuseppe has been a hard-working part of the Forest Killarney Club for the past 13 years. As with most members of committees, he joined the club as a coach of his son's U6 team and quickly progressed to coach and manage other teams before joining the committee in 2015. He spent time as the Club's Technical Director but more recently has been the Club President since 2019. For his service to the Forest Killarney Football Club and the MWFA competitions, we are delighted to award Giuseppe Guerrera the MWFA Meritorious Service Award. The MWFA presented Giuseppe Guerrera with a Meritorious Service Award. 8.4 David Schmidt (Mosman Football Club) David has been a member of Mosman Football Club for 50 years, having started as a 6-year-old player. He still plays to this day but it is his contribution off the field that warrants praise. David has filled almost every position at Mosman from team manager to age manager, committee member, vice president, Delegate to the MWFA and coach. For his service to Mosman and the MWFA competitions, we are delighted to award David Schmidt the MWFA Meritorious Service Award. The MWFA presented David Schmidt with a Meritorious Service Award.

Nomination of Life Members

Item 9

There were two nominations for Life Membership.

9.1 David Brennan

In line with the MWFA Ltd Constitution, MWFA Director Joseph Sorbara forwarded a proposal for David Brennan to be nominated as a Life Member to the MWFA Board for their consideration. The MWFA Board has nominated David Brennan to be elected as a Life Member by Special Resolution at the 2022 AGM.

Background

David was Vice President -Juniors on the MWFA Management Committee from 2006 until 2019, when the new Board structure commenced. In this role David was passionate about ensuring decisions made were in the best interests of all junior participant's enjoyment. This included participation, inclusiveness, fairness in competitions and making changes when required to keep younger players in the game longer. David has continued to be an active and essential member of the Grading Committee. He has actively led the Grading Committee, including the preparation of the grading protocols and information that has been essential in improving the information available to assist the Grading Committee. David dedicates significant hours to this task covering all age groups that require grading from under 12's right through to the oldest age groups and includes all grades and divisions. David also provides invaluable insight and analysis with the sub junior grades when it comes to regrading those teams for all age groups after the initial few rounds of the year.

David is a progressive thinker and has always upheld the MWFA ideals to improve the experience of all players, young or old, Premier League or Division 8 as his primary goal while being unafraid to propose new or different ideas, no matter how different they are from custom and practice. David has been on the Committee at Wakehurst for 15 years, since 2008 as Vice President - Youth and now also Treasurer. He's also been Competition Secretary. David has also been a key part of the reestablishment of the Wakehurst Summer Football competition. David has used the Summer Football competition to test the sum of his innovative ideas such as the Swiss System which is a round-robin-style tournament where rather than each competitor playing every other competitor, each competitor plays only other competitors that have won a similar number of games.

David has an enviable coaching record at Wakehurst FC, winning many Major & Minor Premierships, two State Cups and two Champion of Champions. He has also coached two teams in the same year at least 8 times.

David's commitment and dedication to the game of football is deserving of being awarded life membership of the MWFA.

Terry Gatward asked if anyone wanted to speak for or against David's nomination.

Greg Dick (President, Wakehurst FC) spoke in support of the nomination in that David Brennan epitomises everything that is good about grassroots football. David Brennan is as much, if not more, interested in lower divisions as he is in Premier League and if there were more people like him it would be wonderful.

Rhonda Ferguson (MWFA Board member and MWFA Life Member) agreed with the nomination for the effort and time David has put in over the decades he has been involved in football and for his commitment for structured change during his tenure as Vice-President role.

THE MOTION WAS CARRIED BY MEMBERS

9.2 Jeff Smit

In line with the MWFA Ltd Constitution, MWFA Director and Life Member Linda Ward forwarded a proposal for Jeff Smit to be nominated as a Life Member to the MWFA Board for their consideration. The MWFA Board has nominated Jeff Smit to be elected as a Life Member by Special Resolution at the 2022 AGM.

Background

Jeff Smit has played, coached, managed, refereed, sponsored and been on the committee of either a local soccer club or MWFA for the past 30 years.

Jeff started playing for Curl Curl in the Under 6s and continued to play with them for 17 years. He played senior football with Cromer, Collaroy Plateau and one year with Long Reef. He has played PL for Pittwater, Wakehurst and St. Augustine's.

Jeff moved to the Central Coast in 1989 where he joined Killarney District Soccer Club. He played in their senior team and the boys started playing in their Under 5s competition. He coached one of their teams each year and joined the committee and was the Senior President. He also ran the canteen and was on field set up most Sundays.

On his return to Sydney in 1998 Jeff settled in Frenchs Forest, near Lionel Watts reserve, hence Wakehurst became his new club. It didn't take long before he was running the Hews Parade Canteen and then the Bantry Bay Road canteen. Jeff coached or managed one or two of his children each season. He played goalkeeper for the Premier League. He was also on the Wakehurst committee and assisted with all the grading days and team allocations.

His sons went to St. Augustine's. Again, he took on canteen duties and ran the Grahams canteen for several years. Jeff was St. Augustine's Registrar for a few years (until the school took over the role), he also assisted with the gradings, team allocations and coached a team for a number of years.

Jeff started refereeing when he became a Cadet Referee at 14 years old, a branch entrant at 16 and then onward to complete his Level 2 certificate and referee all grades including Premier League. Jeff became Vice President of MWFA in 2006 and held that position until he became President in 2015, a position he held for 5 years.

Jeff has also served as a Member of the Manly United, Manly Warringah District Soccer Football Club Boards as well as numerous committees both with MWFA and Football NSW through his position.

In 2019, as a Committee Member of the Manly Warringah District Soccer Football Club, Jeff became the major driver in the re-development of the Cromer Park Clubhouse facility. Which came to fruition with its re-opening in October 2021.

Jeff has been a long standing, dedicated member of the football family of Manly Warringah over many years. Linda Ward felt his dedication and commitment should be recognised with the awarding of Life Membership of the MWFA.	
Terry Gatward asked if anyone wanted to speak for or against Jeff's nomination. There were no speakers.	
THE MOTION WAS CARRIED BY MEMBERS	
Presentation and adoption of 2022 Annual Report	
Terry Gatward congratulated the MWFA Office staff (Alysha, Lee-Anne and Sophie) on the presentation of the Annual Report, noting that it is an important record of history of the operations of the business of football.	
The 2022 Annual report also included the 2022 Financial Report.	
Terry Gatward called for a motion that the Annual Report be accepted by the meeting. This was motioned by Toby Williams, and seconded by Greg Dick. THE	
MOTION WAS CARRIED BY MEMBERS	
Presentation of the 2022 Financial Report	
Joseph Sorbara reported that Paul Turner and Michael Ellis, Auditors, had formally signed off the accounts with the MWFA showing a profit of \$120,419 before Development Levy (\$272,167 after Development Levy). Due to the season severely impacted by rain, this allowed for savings in referee fees and other cost savings to provide the final result. \$750,000 had been set aside from COVID payments from 2021, of which \$717,979 had been given back to all players via discounted fees for 2022 season.	
After review and recommendation of the financial statements to the Board, they show the MWFA Ltd to be in a robust financial position, with currently \$2,000,000 cash reserves, including \$760,000 approximately in the Development Levy, investment in the building considered a significant asset worth approximately \$1,000,000. There were also end of year liabilities that have been paid such as Northern Beaches Council ground hire fees and end of season fees that had not been paid by the end of September.	
The Board reflected on this position to form its view on the budget for next season.	
Adoption of 2023 Budget (including consideration of Honorariums)	
Joseph Sorbara stated the Board had reflected on the prepared financial statements to form its view on the budget for next season, including the aim to keep fees unchanged. However, after discussing initiatives for the 2023 season this was not achievable for all players with Football NSW and Football Australia increasing their fees and some alterations to the referees' fees for different age groups. On an operating level it is projected there will be a loss of \$163,000.	
	Warringah over many years. Linda Ward felt his dedication and commitment should be recognised with the awarding of Life Membership of the MWFA. Terry Gatward asked if anyone wanted to speak for or against Jeff's nomination. There were no speakers. THE MOTION WAS CARRIED BY MEMBERS Presentation and adoption of 2022 Annual Report Terry Gatward congratulated the MWFA Office staff (Alysha, Lee-Anne and Sophie) on the presentation of the Annual Report, noting that it is an important record of history of the operations of the business of football. The 2022 Annual report also included the 2022 Financial Report. Terry Gatward called for a motion that the Annual Report be accepted by the meeting. This was motioned by Toby Williams, and seconded by Greg Dick. THE MOTION WAS CARRIED BY MEMBERS Presentation of the 2022 Financial Report Joseph Sorbara reported that Paul Turner and Michael Ellis, Auditors, had formally signed off the accounts with the MWFA showing a profit of \$120,419 before Development Levy (\$272,167 after Development Levy). Due to the season severely impacted by rain, this allowed for savings in referee fees and other cost savings to provide the final result. \$750,000 had been set aside from COVID payments from 2021, of which \$717,979 had been given back to all players via discounted fees for 2022 season. After review and recommendation of the financial statements to the Board, they show the MWFA Ltd to be in a robust financial position, with currently \$2,000,000 cash reserves, including \$760,000 approximately in the Development Levy, investment in the building considered a significant asset worth approximately \$1,000,000. There were also end of year liabilities that have been paid such as Northern Beaches Council ground hire fees and end of season fees that had not been paid by the end of September. The Board reflected on this position to form its view on the budget for next season. Adoption of 2023 Budget (including consideration of Honorariums) Joseph Sorbara stated the Board had reflected o

Funds will be utilised to assist MWFRA in recruiting senior referees. It is worthwhile noting that Football NSW will remove registration fees for referees. \$10,000 will be used to target recruiting senior referees.

There have been some fee increases in other areas from Football NSW and the FFA which will be passed on. The budget also allows for expenses associated with the 75th anniversary celebration of the MWFA. Accrual costs, including legal fees, are included in the budget.

Other points to note are the \$25,000 dividend from the Manly Warringah FC and Manly Warringah District Soccer FC as part of the Memorandum of Understanding that any profits from The Far Post would be shared equally between MWFA and Manly United FC (after retaining some funds for maintenance costs).

Player numbers were expected to remain at 19,034 though this may increase due to the Men's World Cup this year and the Women's World Cup in 2023. Growth in female player numbers may materialise the following season in 2024.

Development Levy funds would be used for small storage sheds, lights at Passmore Oval, and an allowance for nets and goals to be used by Clubs. David Mason confirmed lights at Passmore would be ready by the start of next season.

Overall, the budget has been prepared with the aim of maintaining cash reserves at \$2,000,000.

After considering FFA and Football NSW fee increases for all players, referee costs for Premier League competitions (both Men's and Women's) and all age competitions have been adjusted. Men's PL fees to increase by \$24 (\$4 to FFA and Football NSW and \$20 for referee fee adjustment) and Women's fees to increase by \$18.90 (\$4 to statutory bodies and \$14.90 for referee adjustment). There will be no increase for all age Women's and Men's, and O/35s, O/40s and O/45s competitions. This reflects referee coverage.

Costs of administration would remain the same as previous year, with the aim of reducing the cost of football as much as possible. Honorariums will be in line with 2022.

Joseph recommended the proposed budget to the Board, which had been accepted. Joseph and David Mason had worked closely to prepare the budget to focus on referee initiatives, coaching, staffing levels and it reflects what the CEO would like to be delivered.

Joseph Sobara moved that the 2023 Budget, including consideration of Honorariums, be adopted. This was seconded by Guiseppe Guerrera.

THE MOTION WAS CARRIED BY MEMBERS

Item 13 | Presentation of the 2022 Auditors Report

Paul Turner, the Auditor, spoke to the distributed financial reports highlighting they were well prepared in line with Australian accounting standards. With \$2,000,000 cash reserve and \$120,000 profit for year ending 30 September 2022, MWFA Ltd was considered to be in a very healthy position. Internal controls were considered excellent.

	The auditor provided an unqualified opinion of the financial accounts.	
Item 14	Appointment of Auditor for 2023	
	Linda Ward moved that Watson Turner Corporate Services continue as auditor in 2023. This was seconded by Joseph Sorbara. THE MOTION WAS CARRIED BY MEMBERS	
Item 15	Questions regarding the MWFA Ltd business and operations	
	There were none.	
Item 16	Election of Directors	
	As per the MWFA Ltd Constitution, two current Board members had reached the end of their elected term – David Wilson and Terry Gatward.	
	Following calls for nominations for the Board of Directors, two people submitted nominations for a place on the Board (Mr David Wilson and Mr Terry Gatward).	
	As per the MWFA Ltd Constitution, because the number of nominations received for positions on the Board was equal to the number of vacancies to be filled, David Wilson and Terry Gatward were declared elected for a three-year term.	
Item 17	Confirmation of Committees	
	I. Finance and Audit Committee Members of this committee are the Financial Director Joseph Sorbara, CEO David Mason and Terry Gatward (Director).	
	II. Disciplinary Committee Director to be David Wilson Tony Cavalieri Ange Carey Mark Gale Iain Church James Raphael Alternates will be Leon Brilman or Joe Vescio.	
	III. Appeals Committee Chairman will be Ed Neill Warren Meppem Stuart Nairn Roy Sider Richard Wright Alternate will be Cas Greco	
	IV. Competitions Committee Director will be Terry Gatward Greg Dick Michael Sestanovich John Kowtan Ashley Parker	

	T			
	Suzy Broughton			
	David Schmidt			
	V. Registration and Grading Committee			
	Director will be Rhonda Ferguson			
	Annette Burgoyne			
	Peter Auld			
	David Brennan			
James Raphael				
	Brian Barkworth			
	Kym Weekes			
	Peter Auld (Registrar) and Annette Burgoyne (Registrar) were warmly			
	congratulated on their recent Football NSW State Award.			
Item 18	Special Resolutions – Notice of Motion			
	a) Adoption of 2023 Playing Rules			
	The prepared are and reported to the NAMEA Playing Pulse on particular decreases			
	The proposed amendments to the MWFA Playing Rules, as per the document circulated to Clubs following the October MWFA Ltd Board meeting was moved by			
	Terry Gatward and seconded by Greg Dick.			
	Terry dativard and seconded by dreg blek.			
	THE MOTION WAS CARRIED BY MEMBERS			
Item 19	Affiliation of Clubs			
	David Mason stated that all clubs are affiliated.			
Item 20	General Business			
	There was none.			
Item 21	2023 AGM			
	The 76th Manly Warringah Football Club Ltd AGM in 2023 will be held on Monday			
	27th November 2023.			
Item 22	Meeting Closed			
	Time: The Meeting closed at 8.13pm.			
	Time. The Miceting closed at 0.13pm.			

ABN: 96 869 552 850

Financial Statements

For the year ended 30 September 2023

Table of contents

For the year ended 30 September 2023

Directors' report	.2
Auditor's independence declaration	5
Statement of profit or loss and other comprehensive income	6
Statement of financial position	7
Statement of changes in equity	. 8
Statement of cash flows	.9
Notes to the financial statements	10
Directors' declaration	.21
ndependent audit report	22

Directors' report

30 September 2023

The directors present their report on Manly Warringah Football Association Limited (Company) for the financial year ended 30 September 2023.

The date of the Annual General Meeting is 27th November 2023

Information on Directors

The names of each person who has been a director during the year and to date of the report are:

David Wilson (Chairman)

Linda Ward (Secretary)

Giuseppe (Joseph)

Sorbara Rhonda Ferguson

Terry Gatward

David Anglicas

Meetings of Directors

The number of meetings of the company's Board of Directors ("the Board") held during the year ended 30 September 2023, and the number of meetings attended by each director were:

	Attended	Held and eligible to attend
David Wilson	11	11
Linda Ward	11	11
Giuseppe (Joseph) Sorbara	10	11
Rhonda Ferguson	11	11
Terry Gatward	10	11
David Anglicas	11	11

Principal activities

The principal activity of Manly Warringah Football Association Limited during the financial year was to promote and encourage the development of playing football in the Manly Warringah area for both men and women.

The underlying operating loss of the Company before development levies for the financial year amounted to \$99,837 (2022: \$120,419 surplus) prior to net development levy funding. The Company is exempt from income tax. The operating loss achieved this year was due to a number of key elements being:

Directors' report

30 September 2023

- The MWFA fee has remained largely unchanged since 2018 with the MWFA absorbing costs despite having to contend with two seasons of disruption through COVID and unprecedented rain in 2022. Following years of financial stability and prudent expenditure through growth, we were able to lean on our increases in reserves to absorb the increases on costs in previous years.
- These increases included \$68,421 in staff and administration costs, \$74,655 increase in referees
 fees due to the completion of a full season and a \$99,504 increase in money payable to use the
 fields., particularly for Mosman Council and the back payment/accrual of training ground for
 Mosman FC for 2020-2023.
- These cost increases were partially offset by higher interest income in 2023 (\$60,764) due to the significant increase in interest rates in 2023 and the donations from Manly Warringah District Soccer Club and Manly Warringah Football Club, totalling \$30,000.
- Moving forward we plan to correct the loss by reducing some costs, increasing fees (for the first time in 5 years), taking advantage of increased interest rates on our retained earnings and utilising the benefit of donations from the Manly Football Group.

The net profit for the Company for the financial year was \$57,285 (2022: \$272,167)

No significant changes in the nature of the Company's activity occurred during the financial year.

Operating results

Events after the reporting date

No matters or circumstances have arisen since the end of the financial year which significantly affected or may significantly affect the operations of the Company, the results of those operations or the state of affairs of the Company in future financial years.

Environmental issues

The Company's operations are not regulated by any significant environmental regulations under a law of the Commonwealth or of a state or territory of Australia.

Contributions on winding up

In the event of, and for the purpose of winding up of the Company, the amount capable of being called up from each member and any person or association who ceased to be a member in the year prior to the winding up, is limited to \$10, subject to the provisions of the Company's constitution.

Auditor's Independence Declaration

The lead auditor's independence declaration in accordance with section 307C of the *Corporations Act* 2001, for the year ended 30 September 2023 has been received and can be found on page 24 of the financial report.

Signed in accordance with a resolution of the Board of directors.

Giuseppe (Joseph) Sorbara	David Wilson
Director	Chairman
Dated:	

Auditor's independence declaration to the directors of Manly Warringah Football Association Limited

I declare that, to the best of my knowledge and belief, during the year ended 30 September 2023, there have been:

- no contraventions of the auditor independence requirements as set out in section 307C of the Corporations Act 2001 in relation to the audit; and
- no contraventions of any applicable code of professional conduct in relation to the audit.

Watson Turner Corporate Services Pty Limited Suite 104, Level 1 270 Pacific Highway CROWS NEST NSW 2065

Dated this of November 2023

Statement of profit or loss and other comprehensive income

For the year ended 30 September 2023

	Note	2023	2022
		\$	\$
Revenue	5		
Revenue from contracts with customers	5.b	2,894,649	2,863,957
Other income	5.b		
Awards Night		34,364	31,909
Masters		14,595	26,282
Fines		3,735	2,709
Others		136	40
Total Other income		52,830	60,940
Grants and rebates		6,872	1,848
Interest income	6	66,055	5,291
MWFC Receipt		17,500	-
MWDSFC Receipt		12,500	-
Revenue		3,050,406	2,932,036
Administrative expenses		(708,765)	(640,344)
Depreciation	10	(4,584)	(4,672)
FFA Levy		(341,751)	(332,047)
Football NSW Levy		(659,557)	(625,779)
Referee fees		(482,729)	(408,074)
Representation funding		(190,690)	(190,340)
Coaching courses		(35,580)	(36,802)
Other costs		(64,004)	(54,295)
Honorariums		(44,800)	(44,300)
Sporting field hire		(453,050)	(353,546)
Competition costs		(164,733)	(153,439)
Player Rebate Provision		-	32,021
Operating profit (loss) before income tax		(99,837)	120,419
Income tax		-	_
Profit (loss) from continuing operations		(99,837)	120,419
Development levies			
Development levies received		190,690	190,340
Development levies used		(33,568)	(38,592)
Total Development levies		157,122	151,748
Total comprehensive income for the year		57,285	272,167

Statement of financial position

As at 30 September 2023

	Note	2023	2022
		\$	\$
Assets			
Current assets			
Cash and cash equivalents	7	2,690,450	2,467,511
Trade and other receivables	8	-	1,300
Other assets	9	7,993	25,391
Total current assets		2,698,443	2,494,202
Non-current assets			
Property, plant and equipment	10		
Computer equipment		10,626	8,888
Furniture, fixtures and fittings		2,059	2,745
Motor vehicles		1,108	1,858
Total Property, plant and equipment		13,793	13,491
Other assets	9	1,012,317	1,012,317
Total non-current assets		1,026,110	1,025,808
Total assets		3,724,553	3,520,010
Liabilities			
Current liabilities			
Trade and other payables	11	616,303	474,315
Employee benefits	12	90,424	85,154
Total current liabilities		706,727	559,469
Total liabilities		706,727	559,469
Net assets		3,017,826	2,960,541
		3,523,7525	
Equity			
Retained earnings			
Opening balance		2,960,541	2,688,374
Profit for the year		57,285	272,167
Total Retained earnings		3,017,826	2,960,541
Total equity		3,017,826	2,960,541

Statement of changes in equityFor the year ended 30 September 2023

2023	Retained earnings	Total	Total equity
	₩	₩	₩
Opening balance	2,960,541	2,960,541	2,960,541
Profit for the year	57,285	57,285	57,285
Closing balance	3,017,826	3,017,826	3,017,826
	Retained		
2022	earnings	Total	Total equity
	₩	₩	₩
Opening balance	2,688,375	2,688,375	2,688,375
Profit for the year	272,167	272,167	272,167
Closing balance	2,960,542	2,960,542	2,960,542

Statement of cash flows

For the year ended 30 September 2023

	2023	2022
	\$	\$
Cash flows from operating activities:		
Receipts from customers	3,275,227	2,592,660
Payments to suppliers and employees	(3,119,750)	(3,189,424)
Receipt from grants	6,872	1,848
Net cash flows from/(used in) operating activities	162,349	(594,916)
Cash flows from investing activities:		
Interest received	66,055	5,291
Purchase of property, plant and equipment	(5,375)	(2,917)
Net cash provided by/(used in) investing activities	60,680	2,374
Net increase/(decrease) in cash and cash equivalents	223,029	(592,542)
Cash and cash equivalents at beginning of year	2,467,511	3,060,053
Cash and cash equivalents at end of financial year	2,690,540	2,467,511

Notes to the financial statements

For the year ended 30 September 2023

1. Introduction

The financial report covers Manly Warringah Football Association Limited as an individual entity. Manly Warringah Football Association Limited is a not-for-profit proprietary Company, incorporated and domiciled in Australia.

The functional and presentation currency of Manly Warringah Football Association Limited is Australian dollars.

The principal activities of the Company for the year ended 30 September 2023 was to promote and encourage the development of playing football in the Manly Warringah area for both man and women..

The financial report was authorised for issue by the Directors on 27 November 2023.

Comparatives are consistent with prior years, unless otherwise stated.

The Company is an entity to which ASIC Corporations (Rounding in Financial/Directors' Reports) Instrument 2016/191 applies and, accordingly amounts in the financial statements and directors' report have been rounded to the nearest dollar.

2. Basis of preparation

The financial statements are general purpose financial statements that have been prepared in accordance with the Australian Accounting Standards - Simplified Disclosures issued by the Australian Accounting Standards Board ('AASB') and the *Corporations Act 2001*, as appropriate for not-for-profit oriented entities.

The financial statements have been prepared on an accruals basis and are based on historical costs modified, where applicable, by the measurement at fair value of selected non-current assets, financial assets and financial liabilities.

Significant accounting policies adopted in the preparation of these financial statements are presented below and are consistent with prior reporting periods unless otherwise stated.

3. Summary of significant accounting policies

a. Income tax

The Company is exempt from income tax under Division 50 of the *Income Tax Assessment Act* 1997.

b. Borrowing costs

All borrowing costs are recognised as an expense in the period in which they are incurred.

Notes to the financial statements

For the year ended 30 September 2023

c. Goods and services tax (GST)

Revenue, expenses and assets are recognised net of the amount of goods and services tax (GST), except where the amount of GST incurred is not recoverable from the Australian Taxation Office (ATO).

Receivables and payable are stated inclusive of GST.

Cash flows in the Statement of cash flows are included on a gross basis and the GST component of cash flows arising from investing and financing activities which is recoverable from, or payable to, the taxation authority is classified as operating cash flows.

d. Financial instruments

Financial instruments are recognised initially on the date that the Company becomes party to the contractual provisions of the instrument.

i. Financial assets

All recognised financial assets are subsequently measured in their entirety at either amortised cost or fair value, depending on the classification of the financial assets.

Classification

On initial recognition, the Company classifies its financial assets into the following categories, those measured at:

- · amortised cost
- fair value through profit or loss FVTPL
- fair value through other comprehensive income equity instrument (FVOCI equity)
- fair value through other comprehensive income debt investments (FVOCI debt)

Financial assets are not reclassified subsequent to their initial recognition unless the Company changes its business model for managing financial assets.

Amortised cost

The Company's financial assets measured at amortised cost comprise trade and other receivables and cash and cash equivalents in the statement of financial position.

Subsequent to initial recognition, these assets are carried at amortised cost using the effective interest rate method less provision for impairment.

Interest income, foreign exchange gains or losses and impairment are recognised in profit or loss. Gain or loss on derecognition is recognised in profit or loss.

Trade receivables and contract assets

Impairment of trade receivables and contract assets have been determined using the simplified approach in AASB 9 which uses an estimation of lifetime expected credit losses. The Company has determined the probability of non-payment of the receivable and contract asset and multiplied this by the amount of the expected loss arising from default.

The amount of the impairment is recorded in a separate allowance account with the loss being

Notes to the financial statements

For the year ended 30 September 2023

recognised in finance expense. Once the receivable is determined to be uncollectable then the gross carrying amount is written off against the associated allowance.

Where the Company renegotiates the terms of trade receivables due from certain customers, the new expected cash flows are discounted at the original effective interest rate and any resulting difference to the carrying value is recognised in profit or loss.

Other financial assets measured at amortised cost

Impairment of other financial assets measured at amortised cost are determined using the expected credit loss model in AASB 9. On initial recognition of the asset, an estimate of the expected credit losses for the next 12 months is recognised. Where the asset has experienced significant increase in credit risk then the lifetime losses are estimated and recognised.

ii. Financial liabilities

The Company measures all financial liabilities initially at fair value less transaction costs, subsequently financial liabilities are measured at amortised cost using the effective interest rate method.

The financial liabilities of the Company comprise trade payables, bank and other loans and lease liabilities.

e. Adoption of new and revised accounting standards

The Company has adopted all standards which became effective for the first time at 30 September 2023, the adoption of these standards has not caused any material adjustments to the reported financial position, performance or cash flow of the company.

4. Critical accounting estimates and judgements

The directors make estimates and judgements during the preparation of these financial statements regarding assumptions about current and future events affecting transactions and balances.

These estimates and judgements are based on the best information available at the time of preparing the financial statements, however as additional information is known then the actual results may differ from the estimates.

a. Key estimates - impairment of property, plant and equipment

The Company assesses impairment at the end of each reporting period by evaluating conditions specific to the Company that may be indicative of impairment triggers. Recoverable amounts of relevant assets are reassessed using value-in-use calculations which incorporate various key assumptions.

Notes to the financial statements

For the year ended 30 September 2023

Revenue and other income

a. Accounting policy

i. Revenue from contracts with customers

The core principle of AASB 15 is that revenue is recognised on a basis that reflects the transfer of promised goods or services to customers at an amount that reflects the consideration the Company expects to receive in exchange for those goods or services.

Generally, the timing of the payment for sale of goods and rendering of services corresponds closely to the timing of satisfaction of the performance obligations, however where there is a difference, it will result in the recognition of a receivable, contract asset or contract liability.

None of the revenue streams of the Company have any significant financing terms as there is less than 12 months between receipt of funds and satisfaction of performance obligations.

ii. Statement of financial position balances relating to revenue recognition

Contract assets and liabilities

Where the amounts billed to customers are based on the achievement of various milestones established in the contract, the amounts recognised as revenue in a given period do not necessarily coincide with the amounts billed to or certified by the customer.

When a performance obligation is satisfied by transferring a promised good or service to the customer before the customer pays consideration or the before payment is due, the Company presents the contract as a contract asset, unless the Company's rights to that amount of consideration are unconditional, in which case the Company recognises a receivable.

When an amount of consideration is received from a customer prior to the entity transferring a good or service to the customer, the Company presents the contract as a contract liability.

iii. Other income

Other income is recognised on an accruals basis when the Company is entitled to it.

Notes to the financial statements

For the year ended 30 September 2023

b. Revenue from continuing operations

	2023	2022
	\$	\$
Revenue from contracts with customers	=	
Administration and finances	506,583	505,026
Levies collected on behalf of others	1,277,512	1,233,482
Referees fees	451,761	465,906
Playing fees	309,057	310,688
Coach and training fees	3,027	2,782
Representation funding	346,709	346,073
	2,894,649	2,863,957
Revenue from other sources		
Grants	6,872	1,848
Other revenue from other sources	52,830	60,940
	2,954,351	2,926,745

6. Finance income and expenses

Finance income	2023	2022
	\$	\$
Interest income	66.055	5.291

7. Cash and cash equivalents

a. Accounting policy

Cash and cash equivalents comprises cash on hand, demand deposits and short-term investments which are readily convertible to known amounts of cash and which are subject to an insignificant risk of change in value.

b. Cash and cash equivalent details

	2023	2022
	\$	\$
Cash at bank	1,076,750	891,386
Short-term deposits	1,613,700	1,576,125
	2,690,450	2,467,511

As at 30 September 2023, there is \$925,245 (2022: \$768,123) held in the sports field development fund.

Notes to the financial statements

For the year ended 30 September 2023

c. Reconciliation of cash

Cash at the end of the financial year as shown in the statement of cash flows is reconciled to items in the statement of financial position as follows:

	2023	2022
	\$	\$
Cash and cash equivalents	2,690,450	2,467,511

8. Trade and other receivables

Current	2023	2022
	\$	\$
Trade receivables	-	10,175
Provision for impairment	-	(8,875)
	-	1,300

The carrying value of trade receivables is considered a reasonable approximation of fair value due to the short-term nature of the balances.

9. Other assets

Current	2023	2022
	<u> </u>	\$
Other assets	·	
Prepayments	7,993	25,391
Non-current	2023	2022
	\$	\$
Other assets	-	
MWFC LTD (Mortgage)	31,969	31,969
MWDSFC Ltd (Building Unsecured Loan)	164,348	164,348
MWDSFC (Unsecured Loan)	816,000	816,000
Total Other assets	1,012,317	1,012,317

In 2021, the MWFA contributed \$816,000 to the Cromer Park Clubhouse redevelopment project. This investment is protected by a memorandum of Understanding that ensures that this balance will be secured by a mortgage over the Cromer Park Clubhouse building and land. As well, the MWFA will be granted the use of its offices rent-free for 22 further years until 2045.

In relation to the currently unsecured loans, the MWDSFC will register a mortgage for the MWFA on the Cromer Park Clubhouse building and land to \$980,348 (2022: \$980,348). This process should be finalised in early 2024.

10. Property, plant and equipment

a. Accounting policy

Each class of property, plant and equipment is carried at cost or fair value less, where applicable, any accumulated depreciation and impairment.

i. Depreciation

Property, plant and equipment, excluding freehold land, is depreciated on a straight-line basis over the asset's useful life to the Company, commencing when the asset is ready for use.

Leased assets and leasehold improvements are amortised over the shorter of either the unexpired period of the lease or their estimated useful life.

The estimated useful lives used for each class of depreciable asset are shown below:

Fixed asset class	Useful life
Computer equipment	4 - 10 years
Furniture, fixtures and fittings	4 - 10 years
Motor vehicles	6.5 years

At the end of each annual reporting period, the depreciation method, useful life and residual value of each asset is reviewed. Any revisions are accounted for prospectively as a change in estimate.

When an asset is disposed, the gain or loss is calculated by comparing proceeds received with its carrying amount and is taken to profit or loss.

b. Property, plant and equipment details

Summary	2023	2022
	\$	\$
Computer equipment	10,626	8,888
Furniture, fixtures and fittings	2,059	2,745
Motor vehicles	1,108	1,858
	13,793	13,491

2023	Computer equipment \$	Furniture, fixtures and fittings \$	Motor vehicles \$	Total \$
Opening balance	8,888	2,745	1,858	13,491
Additions	4,883	-	-	4,883
Depreciation	(3,145)	(686)	(750)	(4,581
Closing balance)
	10,626	2,059	1,108	13,793
As at 30 September 2023				
At cost	24,337	131,653	5,000	160,990
Accumulated depreciation	(13,711)	(129,594)	(3,892)	(147,197)
	10,626	2,059	1,108	13,793

2022	Computer equipment \$	Furniture, fixtures and fittings \$	Motor vehicles \$	Total \$
Opening balance	9,053	3,585	2,608	15,246
Additions	2,917	-	-	2,917
Depreciation	(3,082)	(840)	(750)	(4,672
Closing balance)
	8,888	2,745	1,858	13,491
As at 30 September 2022				
At cost	19,453	131,653	5,000	156,106
Accumulated depreciation	(10,565)	(128,908)	(3,142)	(142,615)
	8,888	2,745	1,858	13,491

11. Trade and other payables

Current	2023	2022
	\$	\$
Trade payables	464,437	355,560
GST payable	37,956	9,571
Superannuation Payable	14,992	13,574
PAYG Tax Payable	12,518	10,928
Other trade and other payables	86,400	84,682
	616,303	474,315

Trade and other payables are unsecured, non-interest bearing and are normally settled within 30 days. The carrying value of trade and other payables is considered a reasonable approximation of fair value due to the short-term nature of the balances.

12. Employee benefits

a. Accounting policy

Provision is made for the Company's liability for employee benefits, those benefits that are expected to be wholly settled within one year have been measured at the amounts expected to be paid when the liability is settled, plus related on-costs.

b. Employee benefit details

Current	2023	2022
	\$	\$
Long service leave	50,210	43,212
Annual leave	40,214	41,942
	90,424	85,154

13. Financial risk management

The Company is exposed to a variety of financial risks through its use of financial instruments.

The Company's overall risk management plan seeks to minimise potential adverse effects due to the unpredictability of financial markets.

The most significant financial risks to which the Company is exposed to are described below:

Specific risks

- · Liquidity risk
- · Credit risk
- Market risk currency risk, interest rate risk and price risk

Financial instruments used

The principal categories of financial instruments used by the Company are:

- Trade receivables
- Cash at bank
- Bank overdraft
- Trade and other payables
- . Floating rate bank loans

Financial assets	2 0 23 \$	2 0 22 \$
Held at amortised cost		
Cash and cash equivalents	2,690,450	2,467,511
Trade and other receivables	-	1,300
	2,690,450	2,468,811

a. Objectives, policies and processes

The Board of Directors has overall responsibility for the establishment of the Company's financial risk management framework. This includes the development of policies covering specific areas such as foreign exchange risk, interest rate risk, liquidity risk, credit risk and the use of derivatives.

Risk management policies and systems are reviewed regularly to reflect changes in market conditions and the Company's activities.

The day-to-day risk management is carried out by the Company's finance function under policies and objectives which have been approved by the Board of Directors. The Chief Executive Officer has been delegated the authority for designing and implementing processes that follow the objectives and policies. This includes monitoring the levels of exposure to interest rate and foreign exchange rate risk and assessment of market forecasts for interest rate and foreign exchange movements.

The Board of Directors receives monthly reports which provide details of the effectiveness of the processes and policies in place.

Mitigation strategies for specific risks faced are described below:

b. Liquidity risk

Liquidity risk arises from the Company's management of working capital and the finance charges and principal repayments on its debt instruments. It is the risk that the Company will encounter difficulty in meeting its financial obligations as they fall due.

The Company's policy is to ensure that it will always have sufficient cash to allow it to meet its liabilities as and when they fall due. The Company maintains cash and marketable securities to meet its liquidity requirements for up to 30-day periods. Funding for long-term liquidity needs is additionally secured by an adequate amount of committed credit facilities and the ability to sell long-term financial assets.

Liquidity needs are monitored in various time bands, on a day-to-day and week-to-week basis, as well a rolling 30-day projection. Long-term liquidity needs for a 180-day and a 360-day period are identified monthly.

At the reporting date, these reports indicate that the Company expected to have sufficient liquid resources to meet its obligations under all reasonably expected circumstances and will not need to draw down any of the financing facilities.

The timing of cash flows presented in the table to settle financial liabilities reflects the earliest contractual settlement dates and does not reflect management's expectations that banking facilities will be rolled forward. The amounts disclosed in the table are the undiscounted contracted cash flows and therefore the balances in the table may not equal the balances in the statement of financial position due to the effect of discounting.

c. Credit risk

Credit risk refers to the risk that a counterparty will default on its contractual obligations resulting in a financial loss to the Company.

Credit risk arises from cash and cash equivalents, derivative financial instruments and deposits with banks and financial institutions, as well as credit exposure to wholesale and retail customers, including outstanding receivables and committed transactions.

The credit risk for liquid funds and other short-term financial assets is considered negligible, since the counterparties are reputable banks with high quality external credit ratings.

14. Contingencies

In the opinion of the Directors, the Company did not have any contingencies at 2023 (2022: None).

Related parties

a. The Company's main related parties are as follows:

The Company's main related parties are Manly Warringah Football Club Limited, Manly United Football Club Limited and Manly Warringah District Soccer Football Club Limited.

b. Transactions with related parties

The following transactions occurred with related parties:

Entities with control, joint control or significant influence	Purchases	Sales	Balance outstanding owed to the company
over the entity	rui Cilases	Sales	Company
	\$	\$	\$
MWFC Ltd (Mortgage)	-	17,500	31,969
MWDSFC Ltd (Building Unsecured Loan)	-	12,500	164,348
MWDSFC (Unsecured Loan)	-	-	816,000
MUFC Ltd	190,690	-	-

In 2021, the MWFA contributed \$816,000 to the Cromer Park Clubhouse redevelopment project. This investment is protected by a Memorandum of Understanding that ensures that this balance will be secured by a mortgage over the Cromer Park Clubhouse building and land, that will be registered in early 2024. Also, the MWFA will be granted the use of its offices rent-free until 2045.

Transactions with related parties

During the year, the MWFA had the following transactions with related parties:-

- Manly United Football Club Limited \$190,690 (2022: \$190,340) cash contribution for representative teams. As well, the MWFA provides office staff support and pays for the Cromer Park lease fee and maintenance which is primarily utilised by Manly United Football Club. The value of these services amounted to \$195,260 (2022: \$155,733).
- Manly Warringah Football Club Limited \$17,500 cash receipt for donation.
- Manly Warringah Soccer Football Club Limited \$12,500 cash receipt for donation.

Receivable from and payable to related parties

The Company remains confident that any amounts owed by associated entities as at 30 September 2023 as shown in note 10 are fully recoverable. All transactions were made on normal commercial terms and conditions and at market rates and are secured by an agreement to establish a mortgage for the total amount owed to the MWFA.

Key management personnel disclosures

Compensation

The aggregate compensation made to Directors and other members of key management personnel of the company is set out below:

Description	2023	2022
	\$	\$
Aggregate compensation	179.500	178.000

Events occurring after the reporting date

No matters or circumstances have arisen since the end of the financial year which significantly affected or may significantly affect the operations of the Company, the results of those operations, or the state of affairs of the Company in future financial years.

17. Statutory information

The registered office and principal place of business of the Company is:

Manly Warringah Football Association Limited 101 South Creek Road Cromer NSW Australia 2099

Directors' declaration

The directors of the Company declare that:

The financial statements and notes for the year ended 30 September 2023 are in accordance with the *Corporations Act 2001* and:

- comply with Australian Accounting Standards; and
- give a true and fair view of the financial position as at 30 September 2023 and of the performance for the year ended on that date of the Company.

In the directors' opinion, there are reasonable grounds to believe that the Company will be able to pay its debts as and when they become due and payable with the continuing support of creditors.

This declaration is made in accordance with a resolution of the Board of Directors.

Giuseppe (Joseph) Sorbara	David Wilson
Director	Director
Dated:	

Independent audit report to the members of Manly Warringah Football Association Limited

Report on the Audit of the Financial Report

Opinion

We have audited the accompanying financial report of Manly Warringah Football Association Limited (the Company), which comprises the statement of financial position as at 30 September 2023, the statement of profit or loss and other comprehensive income, the statement of changes in equity and the statement of cash flows for the year then ended, notes to the financial statements and the Directors' declaration.

In our opinion, the accompanying financial report of the Company is in accordance with the *Corporations Act 2001*, including:

- 1. giving a true and fair view of the Company's financial position as at 30 September 2023 and of its financial performance for the year ended; and
- 2. complying with Australian Accounting Standards and the Corporations Act 2001.

Basis for Opinion

We conducted our audit in accordance with Australian Auditing Standards. Our responsibilities under those standards are further described in the Auditor's Responsibilities for the Audit of the Financial Report section of our report. We are independent of the Entity in accordance with the auditor independence requirements of the ethical requirements of the Accounting Professional and Ethical Standards Board's APES 110 Code of Ethics for Professional Accountants (the Code) that are relevant to our audit of the financial report in Australia. We have also fulfilled our other ethical responsibilities in accordance with the Code.

We believe that the audit evidence we have obtained is sufficient and appropriate to provide a basis for our opinion.

Responsibilities of Management and Those Charged with Governance

Management is responsible for the preparation and fair presentation of the financial report in accordance with Australian Accounting Standards, and for such internal control as management determines is necessary to enable the preparation of the financial report is free from material misstatement, whether due to fraud or error.

In preparing the financial report, management is responsible for assessing the Company's ability to continue as a going concern, disclosing, as applicable, matters related to going concern and using the going concern basis of accounting unless management either intends to liquidate the Company or to cease operations, or has no realistic alternative but to do so.

Those charged with governance are responsible for overseeing the Company's financial reporting process.

Auditor's Responsibilities for the Audit of the Financial Report

Our objectives are to obtain reasonable assurance about whether the financial report as a whole is free from material misstatement, whether due to fraud or error, and to issue an auditor's report that includes our opinion. Reasonable assurance is a high level of assurance, but is not a guarantee that an audit conducted in accordance with the Australian Auditing Standards will always detect a material

misstatement when it exists. Misstatements can arise from fraud or error and are considered material if, individually or in the aggregate, they could reasonably be expected to influence the economic decisions of users taken on the basis of this financial report.

Watson Turner Corporate Services Pty Limited Suite 104, Level 1 270 Pacific Highway CROWS NEST NSW 2065

Dated this of November 2023